# A Large-Scale, Longitudinal Study of User Profiles in World of Warcraft

Jonathan Bell, Swapneel Sheth, Gail Kaiser
Department of Computer Science, Columbia University, New York, NY 10027, USA
{jbell, swapneel, kaiser}@cs.columbia.edu

#### **ABSTRACT**

We present a survey of usage of the popular Massively Multiplayer Online Role Playing Game, World of Warcraft. Players within this game often self-organize into communities with similar interests and/or styles of play. By mining publicly available data, we collected a dataset consisting of the complete player history for approximately six million characters, with partial data for another six million characters. The paper provides a thorough description of the distributed approach used to collect this massive community data set, and then focuses on an analysis of player achievement data in particular, exposing trends in play from this highly successful game. From this data, we present several findings regarding player profiles. We correlate achievements with motivations based upon a previously-defined motivation model, and then classify players based on the categories of achievements that they pursued. Experiments show players who fall within each of these buckets can play differently, and that as players progress through game content, their play style evolves as well.

## **Categories and Subject Descriptors**

H.1.2 [Information Systems]: User/Machine Systems—Software Psychology; H.5.1 [Information Interfaces and Presentation]: Multimedia Information Systems—Artificial, augmented, and virtual realities; H.2.8 [Information Systems]: Database Applications—Data mining

## **General Terms**

**Human Factors** 

#### **Keywords**

virtual worlds; user profiles; video games; web information mining; world of warcraft

#### 1. INTRODUCTION

It is vital to study how games succeed and fail in order to improve future titles. By studying player's behavior, we can understand users' tendencies towards different sorts of game content at a macro level — their player profile. To this end, work has been done to study players of these games both qualitatively [8, 19, 21, 22] and quantitatively [10, 13].

Copyright is held by the International World Wide Web Conference Committee (IW3C2). IW3C2 reserves the right to provide a hyperlink to the author's site if the Material is used in electronic media. WWW 2013 Companion, May 13–17, 2013, Rio de Janeiro, Brazil. ACM 978-1-4503-2038-2/13/05.

Qualitative studies typically involve conducting user studies, collecting information through online surveys. Quantitative studies, on the other hand, are typically based on more longitudinal data, typically game *metrics* recorded by game studies or researchers. In either case, the information gathered can be used in many ways within game development, allowing developers to customize users' interactions with the game. For instance, work has been done to identify player's motivations for playing [22], and to correlate those motivations with player retention [8], allowing developers to use this data to improve user retention.

We recognize that the quantitative study of games is a developing field, with many data sources that have not been fully exploited, and that there are still questions unasked. We seek to combine findings from existing qualitative game studies with quantitative gameplay data in order to better understand how people play participate in online games. We propose to investigate the following three research questions, in the context of the Massively Multiplayer Online Role Playing Game (MMORPG), World of Warcraft (WoW) [6]:

- 1. Can we cluster characters based on the type of goals (e.g., what sort of motivations could exist for that goal) that they complete in game?
- 2. Do characters' play profile evolve as they level?
- 3. Do characters with different play profiles play through the game content at different rates?

To begin to answer these questions we performed a largescale data crawl of Blizzard's WoW Armory [6], building and improving on prior techniques to massively increase our data sample from hundreds of thousands of characters [13] to tens of millions. The WoW Armory contains a complete listing of player data for all currently active players. While previous work [10,13] has made use of data from The Armory (described further in Section 2), we do not believe that prior researchers have fully investigated the available data.

Among other records, the Armory includes details of players' achievements — records of in-game accomplishments. Achievements can be simple, for example, "Stable Keeper," which is awarded upon obtaining ten riding mounts (which are easily purchased in-game). Other achievements can be incredibly complex, for example, "A Tribute to Immortality," which requires players to form a group with 24 others, and then survive five "heroic" (very difficult) encounters without allowing any member of the group to die. We gathered complete data for over six million characters (including their achievement records) as well as partial data for another six

million characters and analyzed it. These 12 million characters were sampled across 578 different servers in the Americas, Europe, and Asia.

The remainder of this paper is structured as follows: We describe the related work in the next section. Section 3 describes in detail our approach to retrieving character usage data from Blizzard. Section 4 presents the findings from our study, and Section 5 concludes our paper with a discussion of our results.

#### 2. RELATED WORK

This sort of study has been proposed for other sorts of virtual communities before, for example Orgaz and colleagues showed a general technique to extract data from a VW and cluster it, but used different attributes from non-game data sets [14]. Games such as World of Warcraft provide a rich set of user data, which has been the focus of many interesting experiments and games research. We describe several recent related papers (within the games community) next.

Hullett et al. [11] analyzed data from Project Gotham Racing 4, an XBOX 360 car racing game. They used data from thousands of users to provide feedback regarding the most popular cars, game modes, and event types to the game development team. The game development team would presumably use this data to make the next version of the game better and more appealing to their users.

Lewis and Wardrip-Fruin [13], one of the first papers that attempted a large scale survey of WoW using publicly available data, used a web crawler and screen scraper to collect information on 136,047 characters. They used the collected data to analyze game characteristics such as classifying players based on what items they were holding, time it takes to reach a certain level based on player class, and number of deaths based on player class. They showed that game data that was previously only available to internal developers at the game companies was now available publicly to the world. Moreover, they presented a tool to easily collect the data, to allow researchers to gain insight into these games and lead to interesting qualitative studies.

Harrison and Roberts [10] used the above-mentioned WoW crawler to create player models to predict a player's behavior in a game, over a sample of approximately 15,000 players. They validated that their predictions were accurate by using cross-validation and measuring precision and recall for their models. They showed that their model is statistically significantly better than a baseline algorithm. Ashton and Verbrugge [1] create a monitoring plugin for WoW to measure the level of difficulty of game play.

The papers mentioned so far have relied upon a quantitative, "data-driven" approach for research. On the other hand, there have been many papers by Yee and colleagues (e.g., [8, 19, 21, 22]) that have primarily used user studies and online surveys to explore different aspects of WoW such as player motivations, personality, and demographics. These surveys typically involve several thousand respondents, found through online message boards. For example, Debeauvais et al. [8] used online user surveys to analyze player commitment and retention in WoW. 2,865 WoW players completed the survey and Debeuavais et al. used the answers to analyze topics such as number of hours played per week, number of years the respondents had been playing WoW, and the ratio of respondents who stopped playing the game and returned to it at a later point. In a "data-driven" paper, they per-

formed a census of approximately 220,000 characters and collected additional data using automated bots [9]. This is the largest dataset of characters used in any paper so far. This data was used to address such game metrics as playing time by character level, in-game demographics (such as character races, classes, and genders), and character abandonment rate by class.

T.L. Taylor has several relevant works as well. In [17], Taylor explores the notions of how language, age, nationality, etc. affect game play and game culture. In [12], Jakobsson and Taylor explore the role of social networks and online communities in Everquest [15] (another MMORPG). Taylor has also written a book [16] that explores multiplayer culture and ethnography in Everquest.

While our work on WoW is inspired by these papers mentioned above, our work differs in many aspects. First, as we use the WoW API, we were able to gather data for about 12 million characters. This is at least one to two orders of magnitude more than any of the papers mentioned so far. Thus, we believe, that our work is more easily generalizable and limits selection and sampling bias. Second, we require no extra effort on behalf of the players of WoW or participant recruitment for our study. We use the publicly available data provided by Blizzard and their WoW API for all our findings. This makes our study very easily replicable and extendable, which would be hard to do with some of the other work mentioned here.

Third, we also address the lack of many large scale longitudinal studies for MMORPGs. WoW was released in November 2004; our data dates back to December 2006 (note that while achievements didn't exist this long ago, there were many that were granted after-the-fact when the achievement system was created). We thus have user data for the last five years (out of seven that the game has been in existence). This helps us to answer our research questions by looking at five years of data, rather than over a few months (or less) as reported by most of the other work. Finally, our research questions (described in Sections 1 and 4) are different from those already explored by the research community so far.

## 3. METHODOLOGY

To build our experiments, we gathered data for approximately 12 million characters over a 16 day timespan, with data dating back as far as December 2006. While we are unable to determine the oldest character collected (due to the limitation that achievements didn't begin until 2008), we have identified that our dataset includes characters who began playing before December 2006 — before Patch 2.0.1 was released (this patch made it impossible from that point on to earn a set of titles — and we have players who have those titles, who must have earned them before this patch).

For half (approximately 6 million) of the characters, we collected only basic biographical information (class, in-game gender, in-game race, and level). For the remaining half (also approximately 6 million characters), we captured as much information as was feasible to store, which included: achievements, professions, quests, raids, reputation, titles, mounts, and pets in addition to the same basic biographical information. For achievements we captured the date and time that the character completed the achievement. For raids we captured the number of times that the character successfully completed each raid and each raid boss, broken

down by difficulty level. For professions we captured only the chosen professions and levels.

After collecting the data, we categorized each achievement by associating it with a "motivation" — social, immersion, and achievement — using the terms described by Yee [22]. Finally, we ran a clustering algorithm over the coded achievement-player data.

## 3.1 Data Acquisition

As previous work [10,13] has found, Blizzard's World of Warcraft "Armory" [6] provides an excellent resource for data. The Armory provides a complete listing of character data, including what items the character has equipped, what achievements they have completed, what quests they have completed, which companions and mounts they have obtained, their professions, and their reputation. In the summer of 2011, Blizzard released a RESTful web service [7], creating a new and more efficient means to access Armory data that was unavailable to previous work [10,13].

The web service allows developers to query for information on a specific character, or to list the characters in a guild. It does not allow developers to list available guilds or all characters on a server. The service also is restricted to 3,000 requests per day per IP address. Therefore, we created an optimized three-phase character retrieval system. In the first phase, we discover names of possible guilds. In the second phase, we discover the names of members of those guilds (we discuss the validity of including only characters in guilds in Section 5). Finally, we query the Blizzard web service to obtain complete information for each discovered character.

#### 3.1.1 Guild Discovery

To discover the names of guilds, we turned to the website WarcraftRealms.com [18]. WarcraftRealms.com provides an interface to a repository of basic census information — we found no other comparably large data set available. WarcraftRealms.com collects the names and guilds of all characters "seen" in game by users of an in-game UI modification. We retrieved the list of 126,317 guilds discovered by the WarcraftRealms.com census, and used that as a seed for discovering characters in the next step. These guilds were distributed across 578 servers — with 64,423 of the guilds on European servers, 55,403 on American servers, and 6,491 on Asian servers.

#### 3.1.2 Character Discovery

With guild names in hand, Blizzard's API provides a simple means to discover character names. By providing the API with a guild and server name, we can easily retrieve a JSON formatted list of characters in that guild. Along with each character's name, we also were able to retrieve their level, class, and in-game race and gender. For example, to retrieve the list of all characters in the guild "Foundation" on server "Lightnings Blade," we need only make one request, to http://us.battle.net/api/wow/guild/ lightnings-blade/Foundation?fields=members. This list includes all characters in the guild — including inactive members. In WoW, players who cancel their subscription become listed as "inactive" after 2 weeks, at which point their detailed information is archived and removed from all publicly accessible interfaces, but remain listed in their guild (unless they are specifically removed from it).

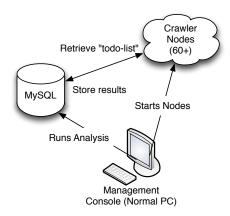


Figure 1: Crawler Design

From this process, we discovered approximately 12 million characters. These characters are roughly evenly distributed across all of the World of Warcraft servers.

#### 3.1.3 Character Retrieval

After retrieving a list of characters, we moved on to the final phase of our crawling process: character retrieval. The Blizzard API for characters provides developers with access to all dimensions about a character in a single request. For example, this sample request retrieves the basic profile for the character "Wizlock" on the server "Borean Tundra," along with data for achievements, quests, professions, raid progress, companions, mounts, titles, and reputation: http://us.battle.net/api/wow/character/Borean%20Tundra/Wizlock?fields=achievements,quests,professions,progression,companions,mounts,titles,reputation.

Due to the request limit, we retrieved all data that we considered to be remotely relevant, so as to avoid the need to make more requests in the future. The only data provided that we did not access was: the list of items equipped by the character, the list of talents learned by the character, and PvP team membership.

We parallelized this process across approximately 60 machines, with each machine retrieving 30 characters at a time, then updating the database, retrieving another 30, and so on. We used this chunking strategy to decrease update-lock contention on the database server. We used a "depth-first" retrieval of characters. That is, we retrieved all characters that we could for a particular server before moving on to the next one. This was done quite intentionally to be sure that we had as many complete server datasets as we could (we anticipated being unable to complete our entire in-depth crawl, see section 3.1.5).

We ran this process from September 29th, 2011 through October 14, 2011, during which time we visited 8,878,429 different characters. Of these, 2,112,940 appeared to be inactive characters, and 6,765,489 were active. For the approximately four million characters that we did not visit and the two million who we visited and found inactive, we still had basic data (level, class, and in-game gender and race) —

leaving us with approximately 6 million characters that had complete information, and 6 million with only partial.

We anticipate that with 8-10 more days we could have completed exploring all characters that we had discovered, but stopped our crawl at Blizzard's request.

#### 3.1.4 Metadata Retrieval

Data returned from the character API is relatively compact: it contains references to achievement IDs and quest IDs but lacks metadata about these quests and achievements. Achievement information was retrieved from an undocumented feed in the Blizzard API, at http://us.battle.net/api/wow/data/character/achievements. Quest information was retrieved from the locale files included in the installation of WoW. We used a tool called MPQEditor [23] to unpack the data archives included in WoW.

#### 3.1.5 Crawler Design and Scalability

We created a distributed system, running in the background on a lab of 60 machines, with each slave controlled by a central master. The master node contained a MySQL server which stored all "to-do" characters to retrieve, and all resulting character information (this high level design is shown in figure 1).

We found that while the published limit was 3,000 requests per day, some nodes were able to achieve over 12,000 requests per day. Further investigation showed that the actual limit of requests per day was determined by system load - hosts making over 3,000 requests per day were allowed to continue if load was low on the server. Nonetheless, each host was designed to completely stop making any requests for 24 hours upon receiving a single message from the server that it was at its limit, so as to not put a burden on Blizzard's servers. Each request was also signed with the first author of this paper's name and email address as the user agent HTTP header, to facilitate communication should an issue arise.

By focusing the time that the process ran to late at night, we were able to increase the number of requests before being throttled to approximately 8,500 complete characters per host per day. At peak grid performance, we captured 1,171,516 characters in a single day, with each node taking approximately 1.5 seconds to process each character. After two weeks of retrieving characters at an average of 554,901 characters per day, we were asked by Blizzard to scale down our crawl to fewer nodes, but stopped outright, satisfied with the total number of characters for which we now had data.

## 3.2 Data Cleaning

We had to manually remove data from some of our analyses in several cases where it was clearly incorrect. This arose when an achievement was retroactively awarded, as it was timestamped to the first time that the character was logged in after it was awarded. This misinformation would distort our temporal analyses (although not our overall analyses), so we censored the following data from our time-scale analyses:

1. Achievements awarded before January 2009: Achievements were not introduced until mid October, 2008 [4], so in the three months following this rollout we ignore all achievement timestamps, suspecting that in any of these cases the user may have just logged in, and received an achievement retroactively.

	$\mathbf{Our} \; \mathbf{S}$	Our Sample		Results [18]
Class	Size	Percent	Size	Percent
Warrior	1,241,040	10%	341,966	10%
Paladin	1,465,169	12%	444,556	13%
Hunter	1,409,296	11%	410,360	12%
Rogue	1,095,414	9%	273,573	8%
Priest	1,243,601	10%	341,966	10%
Death	1,304,117	10%	341,966	10%
Knight				
Shaman	1,105,101	9%	273,573	8%
Mage	1,331,620	11%	376,163	11%
Warlock	990,729	8%	205,180	6%
Druid	1,446,516	11%	410,360	12%

Table 1: Character class distributions

	Our S	ample	Previous Results [18	
Race	Size	Percent	Size	Percent
Human	2,188,208	18%	581,342.88	17%
Orc	942,570	8%	205,179.84	6%
Night	1,592,896	13%	410,359.68	12%
Elf				
Undead	1,094,839	9%	205,179.84	6%
Gnome	737,307	6%	170,983.20	5%
Troll	913,159	7%	205,179.84	6%
Tauren	1,074,708	9%	273,573.12	8%

Table 2: Character race distributions

2. Upon the release of the "Cataclysm" system patch in November, 2010 [5], the world map was revamped. This led to many characters simultaneously receiving achievements for "exploring" entire areas which they hadn't already fully explored. Similarly, a new achievement was created called "Surveying the Damage," awarded upon visiting the areas of the map that had been changed in the world revamp. However, we found that many characters received this achievement simultaneously: our suspicion is that characters were awarded this achievement immediately if they had already visited the changed areas (before they had changed).

In both of these cases, we continued to use these achievements when investigating characters' overall activities, but ignored them when tracking characters' progress over time.

## 3.2.1 Data Profile

As a sanity check, we compared the general statistics of our sampled characters with those from the website WarcraftRealms.com [18]. While our dataset was seeded from their list of guilds, our dataset contains both significantly more characters — we gathered (at least) partial data for over 12 million characters compared with their 3 million — and significantly more data — our data set includes complete information on achievement and quest completion, while theirs does not. We compared statistics on character class and character race from our sample to theirs, and were pleasantly surprised to see very similar (nearly identical) figures,

Title	Description	Achievement	Social	Immersion
1000 Conquest Points	Earn 1000 Conquest Points	X		
Arrested Development	Allow all three of Corla's zealots to evolve, then	X	X	X
	defeat Corla after slaying the evolved zealots in			
	Blackrock Caverns on Heroic Difficulty.			
Archavon the Stone Watcher	Defeat Archavon the Stone Watcher in 10 player		X	
(10 player)	mode.			
It's Happy Hour Somewhere	Drink 25 different types of beverages.			X
Silence is Golden	Defeat Atramedes in Blackwing Descent without	X	X	
	any raid member's sound bar going over 50%.			
The Immortal	Within one raid lockout period, defeat every boss	X	X	
	in Naxxramas without allowing any raid member			
	to die during any of the boss encounters in 25-			
	player mode.			
The Harder they Fall	Discover how orc Chieftan Hargal was killed by			X
	collecting the following artifacts.			

Table 3: Sample listing of WoW achievements with coding

which we believe validates our sampling method. We considered comparing these results against other academic publications, such as [9], however, these data sets pre-date the most recent expansions to the game, and therefore do not reflect the same environment. Note that WarcraftRealms.com does not have statistics for the races Goblin, Blood Elf, Draenei, and Worgen displayed, so we omitted those races from our comparison, and percentages in that table will not add to 100. We believe that our approach to using a seed guild list from a third party (WarcraftRealms.com) combined with authoritative guild membership and character information (from Blizzard) provides the most representative sampling given available resources. Table 1 presents a comparison of class distribution, while Table 2 presents the comparison of race distributions.

## 3.3 Data Analysis

Key to our analysis was a coding of achievements into the categories identified by Yee — social, achievement, and immersion [22]. As defined by Yee, social oriented play focuses on socializing, relationship building and teamwork, while immersion oriented play focuses on discovery (of lore, for example), role-playing, customization or escapism. Per his categorization, achievement oriented play focuses on advancement (of progress, power or status), game mechanics (optimization, tempting or analysis), or competition (challenging others).

Using the subcomponents of each category, we labeled each achievement as being in at least one of those categories using our domain-knowledge of World of Warcraft. For example: all "raid" achievements (a raid is a difficult set of encounters with bosses and their minions, typically requiring either 10, 25 or 40 players to work together to achieve) were categorized as "social." Achievements that were based on competition or character advancement in-game were categorized as "achievement." For instance, achievements of the variety "Level 10" (granted for reaching that level, similar achievements exist for each 10 levels from 20-80 and 85) or "1500 Quests Completed" (again, similar achievements exist at different progressions) were categorized as "achievement." Achievements where characters were completing tasks related to lore or discovery in game were categorized as "im-

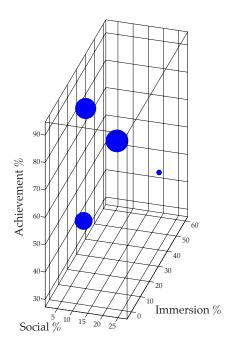


Figure 2: Characters clustered by the percentage of their achievements that were social, immersion, and achievement oriented.

mersion," and included (among others) "holiday" achievements that were related to in-game holidays.

Some achievements were labeled with more than one category, as we found appropriate, and several examples of these cases can be found in table 3. A complete listing of achievement codings is included at the end of this technical report.

	A	В	C	D
Population	1,652,063	1,429,169	1,022,530	$974,\!554$
Social	$12\% \pm 6$	$7\% \pm 8$	$1\% \pm 3$	$28\% \pm 6$
Immersion	$38\% \pm 6$	$20\% \pm 7$	$38\% \pm 29$	$31\% \pm 5$
Achievemen	at $66\% \pm 4$	$87\% \pm 6$	$35\% \pm 24$	$61\% \pm 4$

Table 4: Characters clustered by the percentage of their quests that were social, immersion, and achievement oriented. The standard deviation is also shown

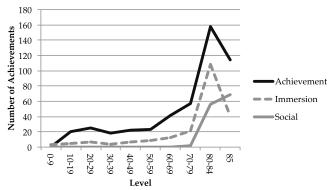


Figure 3: Achievement motivation by level

#### 4. RESULTS

## 4.1 Character Motivation Clusters

Our first research question was to validate our technique of clustering characters by the motivations that we tagged achievements. To answer this question, we performed a Scalable EM clustering using Microsoft's SQLServer Analysis Services 2008. Figure 2 shows a graphical view of the clustered characters. In this figure, the x-axis presents that percentage of a character's achievements that were sociallyoriented, the y-axis presents the percentage of a character's achievements that were immersion-oriented, and the z-axis presents the percentage of a character's achievements that were socially-oriented. Larger circles represent larger clusters. The results are also presented for analysis in Table 4 as average values for each cluster with standard deviations. Note that because many achievements were categorized in multiple buckets (e.g., both social and achievement), the total percentages in each column may not sum to 100.

## 4.2 Character Motivations by Level

We also investigated character motivations over time, to see if characters received different sorts of achievements at different levels. We sampled all characters for whom we had a complete set of data — characters who started playing after December 2008 (the introduction of achievements) and are currently level 85 (the maximum level). Table 5 presents the average number of achievements (plus or minus the standard error) completed by characters broken down by category and by level. Figure 3 shows the same data in a graphical form. Note that there are two interesting trends here: (1) characters receive far more achievements later in the game than they do earlier (perhaps by design, perhaps not), and (2) social achievements don't really come into play until level 70. We believe that this is indicative that char-

Level	Immersion	Social	Achievement
0-9	$3.23 \pm 0.87$	$0.47 \pm 0.87$	$0.86 \pm 0.87$
10-19	$4.26 \pm 0.77$	$0.83 \pm 0.77$	$20.47 \pm 0.77$
20 - 29	$6.28 \pm 1.85$	$0.24 \pm 1.85$	$25.26 \pm 1.85$
30 - 39	$4.15 \pm 0.67$	$0.24 \pm 0.67$	$18.51 \pm 0.67$
40-49	$7.12 \pm 1.29$	$0.23 \pm 1.29$	$22.27 \pm 1.29$
50 - 59	$8.83 \pm 1.91$	$0.47 \pm 1.91$	$23.31 \pm 1.91$
60-69	$12.09 \pm 1.68$	$0.65 \pm 1.68$	$41.47 \pm 1.68$
70-79	$21.57 \pm 2.73$	$2.23 \pm 2.73$	$57.3 \pm 2.73$
80-84	$108.36 \pm 35.14$	$56.15 \pm 35.14$	$157.55 \pm 35.14$
85	$40.19 \pm 4.81$	$68.59 \pm 4.81$	$114.39 \pm 4.81$

Table 5: Achievements completed by type, by level. The standard error is also shown.

acters don't typically perform large group tasks until they achieve the maximum level — which was first 60, then 70, then 80, and most recently 85 (note that as Table 5 shows, characters do on occasion get some social achievements early in the game, but the average number received is less than 1). This may also be due to the structure of the game: large group play ("raids") are not available until level 60. Within our sampled characters, some of them were playing when level 70 was the maximum level reachable, and most were playing when 80 was the maximum attainable level.

#### 4.3 Time to Level

We investigated the time that each character took to reach new levels.

Since October 2008, Blizzard has captured when each character achieves a new "major" level (10, 20, 30, 40, 50, 60, 70, 80, and 85). As with all achievements, these are timestamped, allowing us to infer how much time passes between when a character reaches each of these milestones. We define the time to level between each milestone  $l_i$  as  $l_i$ .date  $-l_{i-1}$ .date. Note that the achievements are timestamped with "real-world" timestamps, and are not necessarily related to play time. Therefore, our definition of time to level includes time spent not playing the game, and captures the time between levels spent outside of the game, and captures not just how much play-time it takes to level a character, but how often a user plays.

We handle the following cases specially: (1) If a character reached level i at the time when i was the maximum, we calculate their time to reach level i+10 as the difference between when they reached level i+10 and when level i+10 was available, rather than when the character reached i (this was the case for levels 60, 70, and 80, which all at one point were the maximum level attainable in the game). (2) If a character is recorded as reaching level i before December 2008, we ignore that data point, as it is "bogus." For characters active before December 2008, Blizzard retroactively granted all appropriate level achievements simultaneously, in November 2008.

## 4.3.1 By Character Classification

We classified each character as either achievement, social, or immersion oriented based on the overall percentage of their achievements that fell into each category — placing the character into whichever bucket the majority of their achievements were in. Table 6 presents these results (with standard error and population size), while Figure 4 presents

	Total time to 85	Population Size
Immersion	$9,074 \pm 23.74$	56,745
Social	$4,911 \pm 9.99$	204,734
Achievement	$5,001 \pm 2.39$	3,499,764
Total	$5,050 \pm 2.32$	3,761,243

Table 6: Total time to level by play category

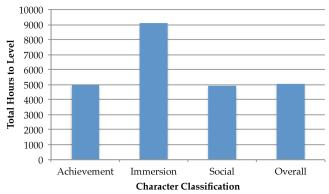


Figure 4: Time to level, grouped by character type

them graphically. There are two interesting findings here: (1) using this classification technique, the majority of characters were categorized as "achievement driven," and (2) characters who focused on immersive achievements took far longer to reach level 85. We attribute the first finding to the overall distribution of achievements within our categorization. The second finding is interesting in that it suggests that we have been able to identify characters who "stop to smell the roses" — those who may go out of their way to explore game content and who do not focus on reaching end-game content sooner.

#### 4.3.2 By Start Date

We also segregated the character data to characters who began playing before the most recent expansion to WoW, "Cataclysm," released on November 23, 2011 [20], and those who began playing afterwards. In Figure 5, we present the time to level for 4,304,385 pre-cataclysm characters and 2,950,351 post-cataclysm characters. Note that to maintain the scale of the graph, we doubled the time that characters took to get from level 80 to 85, and marked this as "level 90." The finding is striking: characters who began playing after the release of "Cataclysm" leveled much more rapidly. There are several outside variables that we have identified that may influence this: (1) Blizzard has reportedly made early content easier. (2) There are new promotions to make it easier to level characters faster when you refer a friend to play. (3) After reaching end-game content on one character, it is possible to buy special items to allow the same player to level other characters faster. (4) Players may take longer to level their first character than later characters.

We are also interested in the spike of time to level in characters who took very long periods to level between 60 and 70, 70 and 80, and 80 and 85. Each of levels 60, 70, and 80 were at one point the maximum level achievable, and although we smoothed the data over these periods (see sec-

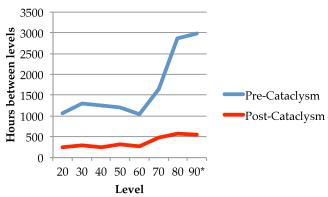


Figure 5: Time to level. Note that the time between 80 to 85 is doubled and presented as level "90" to maintain scale

tion 4.3, above), there are still large jumps in time to level. We attribute this to time spent out of game, rather than in game. In other words, these spikes represent players abandoning their characters upon reaching what was then the "end game" content, and not resuming until some time well after the next expansion was released. Since a single player may have multiple characters, it is also certainly possible that upon the release of an expansion, the player levels one of their characters first, plays the new end-game content, and then, only later levels other characters that they have.

## 5. DISCUSSION

## 5.1 Threats to Validity

#### 5.1.1 Achievement Coding

Several of our analyses are grounded in the coding of achievements into the motivational buckets defined by Yee [22]. Therefore, the results that we see are dependent on the correct labels being applied. To create a consistent labeling, we conducted a two-pass algorithm with two different labelers. First, one student (with domain expertise in World of Warcraft; not an author on this paper) labeled every single achievement themselves. Then, the primary author (who also has domain expertise) reviewed the list for inconsistencies (e.g., two similar achievements being labeled differently), and then conferenced regarding any remaining concerns. While there may be room for discussion in what bucket some achievements belong in, we believe that we consistently labeled similar achievements. We have not included a complete listing of coded achievements in this paper, but have included them as an appendix in a technical report [3] - with 1,700 achievements, the listing is quite long.

## 5.1.2 Sampling Bias

As described in Section 3.1, we collected information for only characters in guilds. However, we argue that although we may not have sampled characters not in guilds, we have gathered a sample which is still representative of the entire population of characters, as represented by our comparison in Section 3.2.1. Nonetheless, it is possible that our data set is skewed towards "power-players" — with the hypothesis that the most casual of players do not join guilds. However, we believe that there are indeed a large number of "casual"

guilds within the game, and that in comparison to previous attempts to sample players in WoW (e.g., posting surveys on WoW related websites) [8,19,22], our approach yielded data with at least no more bias.

Note that it would be possible to perform similar analyses on unguilded characters, but this would first require discovering them. To do so, one could create an add-on in the game (e.g. [9]) that logs the names of all characters seen. This technique would however still be biased to only sample characters who come into contact with the logger, and would severely limit the amount of data that could be collected within a reasonable time period.

## **5.2** Ethical Implications

### 5.2.1 Privacy

While the data presented in this paper is highly aggregated, presenting only aggregate data over a population of millions of characters, there are underlying concerns regarding the use and distribution of the data. Each character is identified by a unique name, and although that name is not directly linkable to a real-world personality, in immersive games such as World of Warcraft, leakage of an in-game name may constitute a serious breach of privacy. However, at the same time, all data that we gathered is already publicly available through the Blizzard World of Warcraft website [6], or in game. We consulted with our institutional review board on this matter, and were notified that per our institution's policies, as long as our data does not tie back directly to real world individuals, it should not be considered human subjects research [2].

Nonetheless, as Computer Science researchers and participants in online communities, we recognize that online identities can be just as important as offline identities, and are protecting individual character and guild names. Even though the data that we used is available publicly already, the public interface is limited in analysis, and for example, does not support for the sort of aggregations that we performed in the research presented in this paper. To this end, we are more than happy to share our distributed data collector (online, at our lab's git repository: http://code.psl.cs.columbia.edu), and anonymized data (upon request).

#### 5.2.2 Other Ethical Issues

Retrieving large amounts of data from APIs can potentially degrade the quality of service for other users of the API. As responsible researchers, we made sure to avoid doing so by: (1) scheduling our crawls to occur during late-night hours, (2) by immediately responding to any error message from the API servers with a simultaneous shutdown of all crawler nodes, and (3) by measuring the response time of the API service before and during our crawl, making sure that we did not impact the API's response time. Additionally, we notified Blizzard before we began this process, so as to give them a direct line of communication to us should we unintentionally cause service issues. Moreover, each API request was signed with the first author's email address and name in the "User Agent" HTTP header, making it further obvious how to contact us should the need arise.

#### 5.3 Legal Implications

The data analyzed in this paper were collected from a public website owned and operated by Blizzard Entertainment. The API documentation website [7] provides a location where one would imagine to find a terms of service, titled "Chapter 3. API Policy," but at both the time of our crawl and the time of writing, this section simply contained the text "The final policy document is being reviewed and will be published at a later date." Since we were unable to find a terms of service or API policy document, we are led to believe that the data that we gathered was in the public domain, and free to be analyzed and published as we may desire. Nonetheless, we wish to avoid what may be perceived to be irresponsible behavior on the part of Blizzard, and are not publicly posting the data set, but rather will only release anonymized portions of the data upon request.

## 6. FUTURE WORK

We have only begun to analyze the vast quantities of player data that we have collected from World of Warcraft. We have not began to study other potentially interesting dimensions that we constructed from Blizzard's data — quests, raid progress, professions, mounts, companions, and reputation. It would be worthwhile to investigate means to associate multiple characters who are owned by the same player. We would also like to work to make the data collected publicly available, as long as doing so remains ethical and legal.

## 7. CONCLUSION

In this paper, we presented what we believe to be the first truly large-scale and longitudinal study of World of Warcraft players. While previous work has been based on qualitative research over thousands of users, or quantitative research over hundreds of thousands of characters, we analyzed over six million characters. We presented a brief description of the tool that we used to crawl the data as well as analyses showing that we can cluster characters based on their ingame actions. We showed that each character's play profile can evolve during the course of play, and finally, we broke time to level down by character motivation, showing that players who play WoW differently level at different rates. Our data show that there is room for new and novel research in game studies by using massive data sets gathered through public APIs, and suggests topics for future academic study.

#### 8. ACKNOWLEDGEMENTS

The authors would like to thank Chris Lewis for his guidance in designing the experiments, and Miriam Melnick for her assistance categorizing achievements. The authors would also like to thank WarcraftRealms.com for their seed list of guilds, and Blizzard Entertainment for their cooperation with our data scraping.

The authors are members of the Programming Systems Laboratory, funded in part by NSF CCF-1161079, NSF CNS-0905247, and NIH U54 CA121852.

#### 9. REFERENCES

- [1] M. Ashton and C. Verbrugge. Measuring Cooperative Gameplay Pacing in World of Warcraft. In FDG'11: Proceedings of the Sixth International Conference on Foundations of Digital Games, June 2011.
- [2] A. Barry. Personal communication, November 2011.
- [3] J. Bell, S. Sheth, and G. Kaiser. A Large-Scale, Longitudinal Study of Player Motivations in World of

- Warcraft. Technical Report CUCS-046-11, Columbia University, 2011.
- [4] Blizzard Entertainment. Patch 3.0.2 Game World of Warcraft. http: //us.battle.net/wow/en/game/patch-notes/3-0-2.
- [5] Blizzard Entertainment. Patch 4.0.3 Game World of Warcraft. http:
  - //us.battle.net/wow/en/game/patch-notes/4-0-3.
- [6] Blizzard Entertainment. World of Warcraft. http://us.battle.net/wow/en.
- [7] Blizzard Entertainment. World of Warcraft Armory API. http://blizzard.github.com/api-wow-docs/.
- [8] T. Debeauvais, B. Nardi, D. J. Schiano, N. Ducheneaut, and N. Yee. If you build it they might stay: retention mechanisms in World of Warcraft. In Proceedings of the Sixth International Conference on the Foundations of Digital Games, New York, NY, USA, June 2011. ACM.
- [9] N. Ducheneaut, N. Yee, E. Nickell, and R. J. Moore. Building an MMO with mass appeal: A look at gameplay in World of Warcraft. *Games and Culture*, 1:281–317, 2006.
- [10] B. Harrison and D. L. Roberts. Using Sequential Observations to Model and Predict Player Behavior. In Proceedings of the Sixth International Conference on the Foundations of Digital Games, New York, NY, USA, June 2011. ACM.
- [11] K. Hullett, N. Nagappan, E. Schuh, and J. Hopson. Data analytics for game development (NIER track). In Proceeding of the 33rd International Conference on Software Engineering, ICSE '11, pages 940–943, New York, NY, USA, 2011. ACM.
- [12] M. Jakobsson and T. L. Taylor. The Sopranos meets EverQuest: Socialization processes in massively multi-user games. In *FineArt Forum*, volume 17, 2003.
- [13] C. Lewis and N. Wardrip-Fruin. Mining game statistics from web services: a World of Warcraft armory case study. In *Proceedings of the Fifth International Conference on the Foundations of Digital Games*, FDG '10, pages 100–107, New York, NY, USA, 2010. ACM.
- [14] G. B. Orgaz, M. D. R-Moreno, D. Camacho, and D. F. Barrero. Clustering avatars behaviours from virtual worlds interactions. In Proceedings of the 4th International Workshop on Web Intelligence & Communities, WI&C '12, pages 4:1-4:7, New York, NY, USA, 2012. ACM.
- [15] Sony Online Entertainment. EverQuest. http://www.everquest.com/.
- [16] T. L. Taylor. Play between worlds: Exploring online game culture. The MIT Press, 2006.
- [17] T. L. Taylor. Does World of Warcraft Change Everything? How a PvP Server, Multinational Playerbase, and Surveillance Mod Scene Caused Me Pause. Digital Culture, Play, and Identity: A, pages 187–201, 2008.
- [18] WarcraftRealms.com. Warcraft Realms Data Feeds. http://www.warcraftrealms.com/dataexport.php.
- [19] D. Williams, N. Yee, and S. E. Caplan. Who plays, how much, and why? Debunking the stereotypical

- gamer profile. Journal of Computer-Mediated Communication, 13(4):993–1018, July 2008.
- [20] WoWWiki. Patches WoWWiki Your guide to World of Warcraft. http://www.wowwiki.com/Patches.
- [21] N. Yee. The demographics, motivations, and derived experiences of users of massively multi-user online graphical environments. *Presence: Teleoper. Virtual Environ.*, 15:309–329, June 2006.
- [22] N. Yee. Motivations for Play in Online Games. CyberPsychology & Behavior, 9(6):772-775, Dec. 2006.
- [23] L. Zezula. MPQ Archives. http://www.zezula.net/en/mpq/download.html.

## 10. APPENDIX: ACHIEVEMENT CODING

Title	Description	Achievement	Social	Immersion
1000 Conquest Points	Earn 1000 Conquest Points	X		
1000 Valor Points	Earn 1000 Valor Points	X		
20,000 Leagues Under the	Complete the Neptulon quests in Vashj'ir up to	X		
Sea	and including Defending the Rift.			
20,000 Leagues Under the	Complete the Neptulon quests in Vashj'ir up to	X		
Sea	and including Defending the Rift.			
25,000 Conquest Points	Earn 25,000 Conquest Points	X		
25,000 Valor Points	Earn 25,000 Valor Points	X		
2500 Daily Quests Complete	Complete 2500 daily quests.	X		
250000 Honorable Kills	Get 250000 honorable kills.	X		
45 Exalted Reputations	Raise 45 reputations to Exalted.			X
50 Exalted Reputations	Raise 50 reputations to Exalted.			X
50,000 Conquest Points	Earn 50,000 Conquest Points	X		
50,000 Valor Points	Earn 50,000 Valor Points	X		
5000 Conquest Points	Earn 5000 Conquest Points	X		
5000 Valor Points	Earn 5000 Valor Points	X		
A Bunch of Lunch	Complete each Let's Do Lunch achievement.	X		$\mathbf{X}$
A Bunch of Lunch	Complete each Let's Do Lunch achievement.	X		X
Aberrant Behavior	Kill 12 Aberrations within 10 seconds on the Mal-	X	X	
	oriak encounter in Blackwing Descent and then			
	defeat Maloriak.			
Achieve-a-tron	Defeat the Omnotron Defense System in Black-	X	X	
	wing Descent while neutralizing the following at-			
	tacks.			
Acrocalypse Now	Defeat 20 Frenzied Crocolisks within 10 seconds	X	X	
Tierocally pace 110W	during the Lockmaw encounter in the Lost City	11	11	
	of the Tol'vir on Heroic Difficulty.			
Agent of the Shen'dralar	Earn exalted status with the Shen'dralar.	X		X
And the Meek Shall Inherit	Help each of the following critters get revenge on	Λ		X
Kalimdor	the mean old fire elementals.			$\Lambda$
Arrested Development	Allow all three of Corla's zealots to evolve, then	X	X	X
Arrested Development	defeat Corla after slaying the evolved zealots in	Λ	71	$\Lambda$
	Blackrock Caverns on Heroic Difficulty.			
Ascendant Descending	Defeat Ascendant Lord Obsidius without any	X	X	
Ascendant Descending	party member reaching 4 stacks of Crepuscular	Λ	Λ	
	Veil in Blackrock Caverns on Heroic Difficulty.			
Arrangama of Urrial	Earn exalted status with the Avengers of Hyjal.	X		v
Avengers of Hyjal Baradin's Wardens	- · · · · · · · · · · · · · · · · · · ·	X		X X
	Earn exalted status with Baradin's Wardens.	X		Λ
Battle for Gilneas All-Star	Assault and Defend a base in a single Battle for	Λ		
D-441- f Cil A	Gilneas.	v		
Battle for Gilneas Assassin	Get 10 honorable kills at each of the bases in a	X		
Date Cit Date	single Battle for Gilneas.	V		
Battle for Gilneas Perfection	Win the Battle For Gilneas with a score of 2000	X		
David College	to 0.	37		
Battle for Gilneas Veteran	Complete 100 victories in the Battle For Gilneas.	X		
Battle for Gilneas Victory	Win Battle For Gilneas.	X	37	37
Bear-ly Made It	Save all four prisoners before they are sacrified in	X	X	X
DI IG	Zul'Aman on Heroic Difficulty.	**		
Blood Guard	Earn a battleground rating of 1700.	X		
Blue Streak	Discover who slew the dread wyrm Kaldrigos by			X
	collecting the following artifacts.	_		_
Bounce	Stay on the trampoline in the Whistling Grove in	X		X
	Mount Hyjal for 20 consecutive bounces.			
Breaking The Sound Barrier	Learn the master riding skill.	X		X
Bucket List	During a single engagement, bring Shannox to		X	
	each of the following locations in the Firelands			
	before dispatching him:			

Table 7: Complete listing of WoW achievements with coding, continues to next page

Title	Description	Achievement	Social	Immersion
Bullet Time	Defeat 12 Bloodthirsty Ghouls with Pistol Barrage and then defeat Lord Godfrey in Shadowfang Keep on Heroic Difficulty.	X	X	
Bustin' Caps to Make It Haps	Take 50 flags in the Battle for Gilneas.	X		
Cataclysmically Delicious	Sample the following Cataclysm delicacies.			X
Cataclysmically Epic	Equip an epic item in every slot with a minimum			X
	item level of 359.			
Cataclysmically Superior	Equip a superior item in every slot with a minimum item level of 333.			X
Centurion	Earn a battleground rating of 1900.	X		
Champion	Earn a battleground rating of 2000.	X		
Cloud Nine	In a single Twin Peaks battle, capture and return	X		
	a total of 9 flags.			
Cloud Nine	In a single Twin Peaks battle, capture and return	X		
	a total of 9 flags.			
Collector's Edition: Lil'	Owner of the Cataclysm Collector's Edition Lil'	X		
Deathwing	Deathwing pet.			
Commander	Earn a battleground rating of 2100.	X		**
Consumed by Nightmare	Endure the nightmares of Iso'rath in the Twilight			X
C1	Highlands.	v		
Corporal Crushing Popes and Crash	Earn a battleground rating of 1200.  Defeat Rom'ogg Bonecrusher after using his Skull-	X X	X	
Crushing Bones and Cracking Skulls	cracker ability to kill 10 Angered Earth elementals	Λ	Λ	
ing skuns	in Blackrock Caverns on Heroic Difficulty.			
Death from Above	Only kill Cinderweb Drones while they are atop	X		
Death Hom Above	the web canopy during the Beth'tilac encounter in	Λ		
	Firelands.			
Death From Above	Bomb the following elementals during a bombing			X
	run in the Molten Front.			
Deathy	Proud owner of Deathy's Murloc Egg from the 2010 BlizzCon.	X		
Defender of a Shattered	Complete the raids and Heroic dungeons listed be-	X		
World	low.			
Digger	Find 10 unique common artifacts.			X
Diggerer	Find 50 unique common artifacts.			X
Diggerest	Find 100 unique common artifacts.	V	v	X
Do a Barrel Roll!	Defeat Alysrazor in the Firelands without any raid member getting hit by the following attacks.	X	X	
Don't Get Cocky Kid	Overcome a 500 resource disadvantage in a match	X		
Don't det cocky ma	of the Battle for Gilneas and claim victory.	71		
Don't Need to Break Eggs to	Defeat Erudax without letting a Faceless Corrup-	X	X	
Make an Omelet	tor begin to cast Twilight Corruption on any of			
	Alexstrasza's Eggs in Grim Batol on Heroic Diffi-			
	culty.			
Double Jeopardy	Win a Twin Peaks battle after being behind by a	X		
	score of 0 to 2.			
Double Jeopardy	Win a Twin Peaks battle after being behind by a	X		
D 11 D : 1	score of 0 to 2.	V		
Double Rainbow	Perform a /gasp emote under the double rainbow	X		
Drag a Maw	in the Battle For Gilneas.  Kill 5 Orga in a single Twin Books bettle	X		
Dragonmaw Tour of Duty	Kill 5 Orcs in a single Twin Peaks battle. Explore all the nooks and crannies of the Thun-	Λ		X
Diagonniaw 10th of Duty	dermar Ruins in Twilight Highlands and impress			Λ
	your Dragonmaw allies by killing the following.			
Dragonwrath, Tarecgosa's	Owner of Dragonwrath, Tarecgosa's Rest.	X		
Rest	1420080000000000000000000000000000000000			
Drown Your Sorrows	Drink the following Cataclysm beverages.			X
E'ko Madness	Obtain E'ko from the following creatures in Win-			X
	terspring.			

Title	Description	Achievement	Social	Immersion
Elementary	Defeat the Elementium Monstrosity in the Bastion of Twilight while only allowing it to create a single Liquid Ice patch.	X	X	
Extra Credit Bonus Stage	Collect 5 Golden Orbs in a single visit to the Vortex Pinnacle on Heroic Difficulty.	X	X	
Fading into Twilight	Complete 95 quests in Twilight Highlands.	X		
Faster Than the Speed of	Complete the Vault of Lights within 5 minutes	X	X	X
Light	of entering in the Halls of Origination on Heroic Difficulty.			
Field Marshal	Earn a battleground rating of 2300.	X		
Fire, Walk With Me	Grab the flag and capture it in under 75 seconds.	X		
Fire, Walk With Me	Grab the flag and capture it in under 75 seconds.	X		
Firelands	Defeat the bosses in Firelands.	X	X	**
Fireside Chat	Speak with the following characters during the attack on the Molten Front.			X
First Sergeant	Earn a battleground rating of 1500.	X		
Fish or Cut Bait: Darnassus	Complete each of the Darnassus fishing daily quests.	X		X
Fish or Cut Bait: Ironforge	Complete each of the Ironforge fishing daily quests.	X		X
Fish or Cut Bait: Orgrimmar	Complete each of the Orgrimmar fishing daily quests.	X		X
Fish or Cut Bait: Stormwind	Complete each of the Stormwind fishing daily quests.	X		X
Fish or Cut Bait: Thunder	Complete each of the Thunder Bluff fishing daily	X		X
Bluff Fish or Cut Bait: Undercity	quests.  Complete each of the Undercity fishing daily	X		X
Flawless Victory	quests.  Solo kill a Molten Behemoth in the Molten Front without taking any damage from Molten Stomp	X		X
Four Play	or Fiery Boulder.  Defeat Al'Akir in the Throne of the Four Winds	X	X	
Full Caravan	while he is affected by Feedback.  Recruit all 8 characters into Fiona's travelling	X		
Full Coverage	party in Eastern Plaguelands. Win 10 Battles for Gilneas while controlling all 3	X		
Full of Sound and Fury	flags.  Defeat Chimaeron in Blackwing Descent with no	X	X	
Fungal Frenzy	more than 2 raid member deaths. Suffer the effects of a Poolstool, Shuffletruffle,			X
Fungalophobia	Shrinkshroom and Trapcap simultaneously.  Defeat Fungalmancer Glop during the Glop, Son of Glop daily quest in Deepholm without taking	X		
Gang War	any damage from his Boomshrooms. Win a duel in Sethria's Roost while on the quest 'The Protectors of Hyjal.'	X		
General	Earn a battleground rating of 2200.	X		
Ghosts in the Dark	Discover the secret buried beneath the Maw of the Void in Darkshore.	23		X
Glory of the Firelands Raider	Complete the Firelands raid achievements listed below.	X		
Glutton for Fiery Punishment	In Archmage Xylem's Trial of Fire in Azshara, gain 10 stacks of Fire Dancing without taking	X		
Glutton for Icy Punishment	damage. In Archmage Xylem's Trial of Frost in Azshara, gain 20 stacks of Essence of Ice without taking	X		
Glutton for Shadowy Pun- ishment	damage. In Archmage Xylem's Trial of Shadow in Azshara, trap 20 Weeping Souls without taking damage.	X		
Gone Fishin'	Complete each Fish or Cut Bait achievement.	X		X
Gone Fishin'	Complete each Fish or Cut Bait achievement.	X		X

Title	Description	Achievement	Social	Immersion
Got My Mind On My Money	Loot 50,000 gold.	X		
Got My Mind On My Money	Loot 100,000 gold.	X		
Grand Marshal	Earn a battleground rating of 2400.	X		
Grunt	Earn a battleground rating of 1200.	X		
Gurubashi Headhunter	Defeat Gub, Mortaxx, Kaulema, Mor'Lek, the	X	X	
	Florawing Hive Queen, a Lost Offspring of			
	Gahz'ranka, Tor-Tun, and the Gurubashi Master			
	Chef in Zul'Gurub on Heroic Difficulty.			
Have Have We Met?	Acknowledge your recognition by /waving at the			X
	following NPCs in Sethria's Roost.			
Headed South	Defeat Siamat, Lord of the South Wind, with 3	X	X	
	stacks of Lightning Charge in Lost City of the			
TI II	Tol'vir on Heroic Difficulty.	37		37
Hellscream's Reach	Earn exalted status with Hellscream's Reach.	X		X
Help the Bombardier! I'm	Kill 10 Schnotzz infantry with one artillery shell	X		
the Bombardier!	during the Fire From the Sky daily quest in Ul-			
TT T7:11 T7:11	dum.	37	37	
Here, Kitty Kitty	Defeat High Priestess Kilnara in Heroic Difficulty	X	X	
	after having fed Temple Rats to 4 of Bethekk's			
II f. th All: V:	Pride.	v		
Hero of the Alliance: Vi-	End PvP season 9 in the top .5% of the rated	X		
cious	battleground ladder.	v		
Hero of the Horde: Vicious	End PvP season 9 in the top .5% of the rated	X		
Honoice Alexanorum	battleground ladder.	X	X	
Heroic: Alysrazor Heroic: Baleroc	Defeat Alysrazor in Firelands on Heroic Difficulty.	X	X	
Heroic: Baleroc Heroic: Beth'tilac	Defeat Baleroc in Firelands on Heroic Difficulty.	X	X	
Heroic: Lord Rhyolith	Defeat Beth'tilac in Firelands on Heroic Difficulty. Defeat Lord Rhyolith in Firelands on Heroic Dif-	X	X	
Heroic. Lord Knyonth	ficulty.	Λ	Λ	
Heroic: Majordomo Fandral	Defeat Majordomo Fandral Staghelm in Firelands	X	X	
Staghelm	on Heroic Difficulty.	Λ	Λ	
Heroic: Ragnaros	Defeat Ragnaros in Firelands on Heroic Difficulty.	X	X	
Heroic: Shannox	Defeat Shannox in Firelands on Heroic Difficulty.	X	X	
Heroic: Zul'Aman	Defeat Daakara in Zul'Aman on Heroic Difficulty.	X	X	
Heroic: Zul'Gurub	Defeat Jin'do the Godbreaker in Zul'Gurub on	X	X	
Tierote. Zur Gurus	Heroic Difficulty.	11		
Hex Mix	Un-hex all of the potential hex victims in	X	X	
	Zul'Aman on Heroic Difficulty.			
High Warlord	Earn a battleground rating of 2400.	X		
I Can't Hear You Over the	Defeat Sinestra in the Bastion of Twilight on	X	X	
Sound of How Awesome I	Heroic Difficulty on the first attempt without let-			
Am	ting any raid members die.			
I Hate That Song	Defeat Temple Guardian Anhuur without allow-	X	X	
G	ing him to sing Reverberating Hymn for more			
	than 15 seconds in Halls of Origination on Heroic			
	Difficulty.			
I'm in the Black Lodge	In a single Twin Peaks battle, kill 2 flag carriers	X		
_	before they leave the Dragonmaw Flag Room.			
I'm in the White Lodge	In a single Twin Peaks battle, kill 2 flag carriers	X		
_	before they leave the Wildhammer Stronghold.			
I'm on a Diet	Do not gain more than one stack of Nauseated		X	
	during the Cookie encounter in Deadmines on			
	Heroic Difficulty.			
In Service of the Alliance	Win a rated battleground.	X		
In Service of the Alliance	Win 10 rated battlegrounds.	X		
In Service of the Alliance	Win 25 rated battlegrounds.	X		
In Service of the Horde	Win a rated battleground.	X		
In Service of the Horde	Win 10 rated battlegrounds.	X		
In Service of the Horde	Win 25 rated battlegrounds.	X		
Infernal Ambassadors	Slay the elite invaders of Hyjal in the following			X
	ways.			

Title	Description	Achievement	Social	Immersion
Iron Chef	Learn 200 cooking recipes.			X
It's Always in the Last Place	Recover archaeology artifacts from each of the fol-			X
You Look	lowing races.	37	37	
It's Frost Damage	Allow three Freezing Vapors to cast Coalesce during the Admiral Ripsnarl encounter in Deadmines on Heroic Difficulty.	X	X	
It's Not Easy Being Green	Do not get hit by Bloodvenom, Pool of Acrid Tears, or Venomous Effusion in the High Priest Venoxis encounter in Zul'Gurub on Heroic Difficulty.		X	
Joy Ride	Ride the full length of the Rocketway in Azshara.			X
Jugger Not	Win the Battle for Gilneas by 100 points or less.	X		
Just Another Day in Tol Barad	Complete all of the Tol Barad daily quests listed below.	X		
Just Another Day in Tol Barad	Complete all of the Tol Barad daily quests listed below.	X		
Justly Rewarded	Make 30,000 gold from quest rewards.	X		
Kill It With Fire!	Defeat 3 Burning Souls during the High Prophet Barim encounter in Lost City of the Tol'vir on Heroic Difficulty.	X	X	
King of the Mountain	Complete the Twilight's Hammer quest chain in Twilight Highlands up to and including Skull-crusher the Mountain.	X		
King of the Mountain	Complete the Twilight's Hammer quest chain in Twilight Highlands up to and including Skull-crusher the Mountain.	X		
King of the Spider-Hill	Reach the highest point in the Widow's Clutch within the Molten Front.			X
Knight	Earn a battleground rating of 1600.	X		
Knight-Captain	Earn a battleground rating of 1800.	X		
Knight-Champion	Earn a battleground rating of 1900.	X		
Knight-Lieutenant	Earn a battleground rating of 1700.	X		
Legacy of Leyara	Complete the Leyara quests in Mount Hyjal and the Molten Front.	X		
Legionnaire	Earn a battleground rating of 1800.	X		
Let's Do Lunch: Darnassus	Complete each of the Darnassus cooking daily quests.	X		X
Let's Do Lunch: Ironforge	Complete each of the Ironforge cooking daily quests.	X		X
Let's Do Lunch: Orgrimmar	Complete each of the Orgrimmar cooking daily quests.	X		X
Let's Do Lunch: Stormwind	Complete each of the Stormwind cooking daily quests.	X		X
Let's Do Lunch: Thunder Bluff	Complete each of the Thunder Bluff cooking daily quests.	X		X
Let's Do Lunch: Undercity	Complete each of the Undercity cooking daily quests.	X		X
Lieutenant Commander	Earn a battleground rating of 2000.	X		
Lieutenant General Littlest Pet Shop	Earn a battleground rating of 2100. Collect 150 unique companion pets.	X		X
Ludicrous Speed	While on the quest Call the Flock in Mount Hyjal, obtain 65 stacks of Soar.	X		11
Marshal	Earn a battleground rating of 2200.	X		
Master of the Battle for	Complete the Battle for Gilneas achievements	X		
Gilneas	listed below.	4.5		
Master of the Molten Flow	Complete the following challenges within the Molten Flow.	X		
Master of Tol Barad	Complete the Tol Barad achievements listed below.	X		
Master of Tol Barad	Complete the Tol Barad achievements listed below.	X		

Title	Description	Achievement	Social	Immersion
Master of Twin Peaks	Complete the Twin Peaks achievements listed below.	X		
Master of Twin Peaks	Complete the Twin Peaks achievements listed below.	X		
Master Sergeant	Earn a battleground rating of 1400.	X		
Menagerie	Collect 125 unique companion pets.			X
My Very Own Broodmother	Complete the Restless Brood daily quest in Deep-	X		
	holm within 90 seconds of striking the Resonating Crystal.			
Newbs to Plowshares	Win the Battle for Gilneas in 6 minutes.	X		
No Static at All	Completely avoid the Static Cling effect during	X	X	X
No Static at All	the Asaad encounter in the Vortex Pinnacle on	Λ	Λ	Λ
NI A L. TD	Heroic Difficulty.	<b>3</b> 7	v	
Not an Ambi-Turner	Defeat Lord Rhyolith in the Firelands without	X	X	
	ever causing him to turn left while his armor is intact.			
Not Your Average PUG'er	Come to the defense of a base in the Battle for	X		
	Gilneas 10 times by recapping the flag.		**	
Ohganot So Fast!	Defeat Bloodlord Mandokir in Zul'Gurub on	X	X	
OHE WILL	Heroic Difficulty without killing Ohgan.		<b>3</b> 7	37
Old Faithful	Get Lady Naz'jar to kill one of her minions with		X	X
	her Geyser ability in Throne of the Tides on			
One Two Three Ver Den't	Heroic Difficulty.	X		
One Two Three You Don't	Assault 2 bases in a single Battle for Gilneas.	Λ		
Know About Me	Activate both of Fondral's Flames at once in Fire	X	X	X
Only the Penitent	Activate both of Fandral's Flames at once in Fire-	Λ	Λ	Λ
	lands without any raid member getting hit by Kneel to the Flame!			
Out of the For	Defend 2 bases in a single Battle for Gilneas.	X		
Out of the Fog	Defeat Magmaw in Blackwing Descent without	X	X	
Parasite Evening	anyone in the raid becoming infected with a par-	Λ	Λ	
	asite.			
Pardon Denied	Defeat Baron Ashbury without letting him heal	X	X	
Tardon Demed	with Stay of Execution in Shadowfang Keep on	21	21	
	Heroic Difficulty.			
Peak Speed	Win Twin Peaks in under 7 minutes.	X		
Petting Zoo	Collect 100 unique companion pets.			X
Pit Lord Argaloth	Defeat the Pit Lord Argaloth.	X		
Preparing for Disaster	Create 500 Dense Embersilk Bandages.			X
Prince of Tides	Defeat an Unyielding Behemoth while you have	X	X	
	the Tidal Surge effect during the Ozumat en-			
	counter in Throne of the Tides on Heroic Diffi-			
	culty.			
Private	Earn a battleground rating of 1100.	X		
Prototype Prodigy	Keep the Prototype Reaper from falling below	X	X	
V1 30	90% health at any time before the Foe Reaper			
	5000 is defeated in Deadmines on Heroic Diffi-			
	culty.			
Ragnar-O's	Defeat Ragnaros while three Living Meteors are	X	X	
	ignited by Lava Wave.			
Rat Pack	Kill 20 Mine Rats during the Helix Gearbreaker	X	X	
	encounter in Deadmines on Heroic Difficulty.			
Ready for Raiding	Do not get hit by Fire Wall in the Glubtok en-		X	
	counter in Deadmines on Heroic Difficulty.			
Ready for Raiding II	Slay the following Lieutenants of Flame in Rag-			X
- 3	naros' Reach without getting hit by their special			
	attacks.			
Ready, Set, Goat!	Using the Billy Goat Blaster or the Billy Goat	X		
	Blaster DX, blast 12 Billy Goats in under 1			
	minute.			

Title	Description	Achievement	Social	Immersion
Realm First! Grand Master Archaeologist	First person on the realm to achieve 450 skill in archaeology.	X	X	
Realm First! Illustrious Al- chemist	First person on the realm to achieve 525 skill in alchemy.	X	X	
Realm First! Illustrious An-	First person on the realm to achieve 525 skill in	X	X	
gler Realm First! Illustrious Ar-	fishing. First person on the realm to achieve 525 skill in	X	X	
chaeologist Realm First! Illustrious	archaeology.  First person on the realm to achieve 525 skill in	X	X	
Blacksmith Realm First! Illustrious	blacksmithing. First person on the realm to achieve 525 skill in	X	X	
Cooking Realm First! Illustrious En-	cooking.  First person on the realm to achieve 525 skill in	X	X	
chanter	enchanting.			
Realm First! Illustrious Engineer	First person on the realm to achieve 525 skill in engineering.	X	X	
Realm First! Illustrious First Aid	First person on the realm to achieve 525 skill in first aid.	X	X	
Realm First! Illustrious Herbalism	First person on the realm to achieve 525 skill in herbalism.	X	X	
Realm First! Illustrious Jewelcrafter	First person on the realm to achieve 525 skill in jewelcrafting.	X	X	
Realm First! Illustrious	First person on the realm to achieve 525 skill in	X	X	
Leatherworker Realm First! Illustrious	leatherworking. First person on the realm to achieve 525 skill in	X	X	
Miner Realm First! Illustrious	mining. First person on the realm to achieve 525 skill in	X	X	
Scribe Realm First! Illustrious	inscription. First person on the realm to achieve 525 skill in	X	X	
Skinner Realm First! Illustrious Tai-	skinning. First person on the realm to achieve 525 skill in	X	X	
lor	tailoring.			
Ring Out!	Defeat Daakara in Zul'Aman on Heroic Diffi- culty without any player leaving the rectangular turquoise stonework inscribed on the floor in the	X	X	
Rock Lover	center of his area.  Complete the Lost in the Deeps daily quest in Deepholm 10 times.	X		
Rotten to the Core	Defeat 60 Disciples within 10 seconds during the High Priestess Azil encounter in the Stonecore on	X	X	
Scourer of the Eternal Sands	Heroic Difficulty.  Obtain the reins of the Grey Riding Camel from Dormus the Camel-Hoarder.			X
Scout	Earn a battleground rating of 1100.	X		
Senior Sergeant	Earn a battleground rating of 1400.	X		
Sergeant	Earn a battleground rating of 1300.	X		
Sergeant	Earn a battleground rating of 1300.	X		
Sergeant Major	Earn a battleground rating of 1500.	X		
Share the Pain	Defeat Baleroc in the Firelands without allowing any member of your raid to suffer Torment more than three times.	X	X	
Silence is Golden	Defeat Atramedes in Blackwing Descent without any raid member's sound bar going over 50%.	X	X	
Soaring Spirits	Kill 100 flag carriers in Twin Peaks.	X		
Soaring Spirits	Kill 100 flag carriers in Twin Peaks.	X		
Spirit Twister	Defeat 20 Twisted Spirits within 15 seconds dur-	X	X	
-	ing the Jin'do encounter in Zul'Gurub on Heroic Difficulty.			
Stay Chill	Defeat the Conclave of Wind in the Throne of the Four Winds while everyone in the raid has at least 7 stacks of Wind Chill.	X	X	

Title	Description	Achievement	Social	Immersion
Stone Guard Stood in the Fire	Earn a battleground rating of 1600. Get killed by Deathwing.	X		X
Straw That Broke the Camel's Back	Defeat Earthrager Ptah while mounted on a camel in the Halls of Origination on Heroic Difficulty.	X	X	
Sun of a	Defeat Rajh before he completes an entire	X	X	
	recharging phase in the Halls of Origination on			
The 'Unbeatable?' Ptero-	Heroic Difficulty.  Complete the Vigilance on Wings daily quest in	X		
dactyl: BEATEN.	Mount Hyjal 10 times.			
The Abyss Will Gaze Back	Defeat Cho'gall in the Bastion of Twilight before	X	X	
Into You	any raid member earns more than 30% Corrupted Blood.			
The Boy Who Would be	Recover the following tol'vir artifacts that tell of			X
King	the rise and fall of Emperor Ninjter.			
The Cataclysmic Gournet	Cook 15 of the Cataclysm recipes listed below.			X
The Cataclysmic Gournet	Cook 30 of the Cataclysm recipes listed below.	37		X
The Fiery Lords of Sethria's Roost	Hunt down and slay the following minions of Ragnaros in Sethria's Roost.	X		
The Glop Family Line	Complete the Glop, Son of Glop daily quest in Deepholm 10 times.	X		
The Harder they Fall	Discover how orc Chieftan Hargal was killed by			X
The Harder they Tall	collecting the following artifacts.			71
The Limnologist	Catch 43 different freshwater fish.			X
The Molten Front Offensive	Unlock each of the following in the attack on the	X		
	Molten Front.			
The Oceanographer	Catch 31 different saltwater fish.			X
The Only Escape	Defeat Halfus Wyrmbreaker after defeating two	X	X	
	drakes within 10 seconds of each other. The Emer-			
	ald Whelp pack counts as one drake for this pur-			
m1	pose.			37
Thirty Tabards	Equip 30 unique tabards.	V	37	X
Three's Company: 2400	Earn a 2400 personal rating in the 3v3 bracket of	X	X	
Three's Company: 2700	the arena.  Earn a 2700 personal rating in the 3v3 bracket of	X	X	
Three's Company. 2700	the arena.	Λ	Λ	
Time Flies When You're	Earn Exalted status with your guild.	X	X	X
Having Fun				37
To All the Squirrels Who	The Cataclysm has brought more critters to Aze-			X
Cared for Me To the Ground!	roth. You must /love them too.  Defeat Commander Springvale without allowing	X	X	
to the Ground:	him to receive Unholy Empowerment in Shadow-	Λ	Λ	
	fang Keep on Heroic Difficulty.			
Tol Barad All-Star	Get 10 honorable kills at the Ironclad Garrison,	X		
	Warden's Vigil, and Slagworks.			
Tol Barad Saboteur	Destroy 20 deployed Siege Engines.	X		
Tol Barad Veteran	Win 100 battles for Tol Barad.	X		
Tol Barad Veteran	Win 100 battles for Tol Barad.	X		
Tol Barad Victory	Win the battle for Tol Barad.	X		
Too Hot to Handle	Defeat Karsh Steelbender after he has reached 15	X	X	
	stacks of Superheated Quicksilver Armor in Black-			
T D ( )	rock Caverns on Heroic Difficulty.	37		
Top Defender	Return 50 flags as a defender in Twin Peaks.	X		
Tower Plower Towers of Power	Destroy 3 Siego Engines in a single Tel Barad bat	X X		
Towers of Fower	Destroy 3 Siege Engines in a single Tol Barad bat-	Λ		
Tragedy in Three Acts	tle.  Recover the following night elf artifacts that tell			X
magedy in Timee Acts	the fateful story of Pyramond and Theleste.			11
Tunnel Vision	Defeat Halazzi in Zul'Aman on Heroic Difficulty	X	X	
	without killing any of his totems.			
Twin Peaking	Win 2 Twin Peaks battles.	X		

Title	Description	Achievement	Social	Immersion
Twin Peaks Mountaineer	Perform a roar emote with the flag while under the effect of both a speed power up and the berserking power up.			X
Twin Peaks Perfection	Win Twin Peaks with a score of 3 to 0 while also getting at least 1 killing blow.	X		
Twin Peaks Veteran	Complete 100 victories in Twin Peaks.	X		
Two-Timer	Personally carry and capture the flag 2 times in Twin Peaks.	X		
Umbrage for Umbriss	Defeat General Umbriss while he is affected with Modgud's Malice in Grim Batol on Heroic Difficulty.	X	X	
Veteran of the Alliance	Win 75 rated battlegrounds.	X		
Veteran of the Alliance II	Win 150 rated battlegrounds.	X		
Veteran of the Horde	Win 75 rated battlegrounds.	X		
Veteran of the Horde II	Win 150 rated battlegrounds.	X		
Veteran of the Molten Front	Complete the Regrowth and Molten Front achievements listed below.	X		
Veteran of the Shifting Sands	Completed the gates of Ahn'Qiraj quest chain up to and including Treasure of the Timeless One	X	X	X
Vial of the Sands	(even if someone else ended up with the mount). Learn how to transform into a dragon and carry an ally.	X		X
Vigorous VanCleef Vindicator	Engage Vanessa VanCleef within 5 minutes of being inflicted with the Nightmare Elixir in Deadmines on Heroic Difficulty.		X	
Visions of Vashj'ir Past	Witness the 3 visions of the Naz'jar Battlemaiden in Vashj'ir.			X
Warbound Veteran of the Alliance	Win 300 rated battlegrounds.	X		
Warbringer of the Horde	Win 300 rated battlegrounds.	X		
Warlord	Earn a battleground rating of 2300.	X		
Wild Hammering Wildhammer Tour of Duty	Kill 5 Dwarves in a single Twin Peaks battle. Explore all the nooks and crannies of the Thundermar Ruins in Twilight Highlands and impress your Wildhammer allies by killing the following.	X		X
WoW's 6th Anniversary You'll Feel Right as Rain	Logged in during WoW's 6th Anniversary. Feel 1000% better by eating Chocolate Cookies.			X X
A Brew-FAST Mount A Tribute to Immortality	Obtain an epic Brewfest mount. In the Trial of the Grand Crusader, reach a Tribute Chest with 50 attempts remaining and without allowing any raid member to die during any	X	X	X
A Tribute to Immortality	of the boss encounters in 25-player mode. In the Trial of the Grand Crusader, reach a Tribute Chest with 50 attempts remaining and without allowing any raid member to die during any of the boss encounters in 25-player mode.	X	X	
Amani War Bear And I'll Form the Head!	Owner of Amani War Bear. Obtain Mimiron's Head from 25-player Yogg-	X	X	
Ashes of Al'ar	Saron with no Keepers assisting you.  Obtain the Ashes of Al'ar from Kael'thas Sunstrider in Temperat Keep	X		X
Atiesh, Greatstaff of the Guardian	strider in Tempest Keep. Wielder of Atiesh, Greatstaff of the Guardian.	X		
Avast Ye, Admiral!	Obtain the Bloodsail Admiral's Hat and try to get some fresh air every now and then.	X		X
Big Blizzard Bear	Proud owner of the Big Blizzard Bear from the 2008 BlizzCon.	X		
Big Love Rocket	Obtain the Big Love Rocket from Apothecary Hummel in Shadowfang Keep during Love is in the Air.			X
Blood Guard	Earned the title, 'Blood Guard'.	X		

Title	Description	Achievement	Social	Immersion
Blue Brewfest Stein	Proud owner of the 2008 Vintage Blue Brewfest Stein.			X
Brutal Gladiator	Achieved Brutal Gladiator title.	X		
Brutal Nether Drake	Obtain the Brutal Nether Drake from Arena Sea-			X
	son 4 of The Burning Crusade.			
Centurion	Earned the title, 'Centurion'.	X		
Champion	Earned the title, 'Champion'.	X		
Champion of the Naaru	Earned the title, 'Champion of the Naaru'.	X		
Charger	Completed the paladin quest to obtain a Charger.	X		X
Clockwork Rocket Bot	Proud owner of the 2007 Vintage Winter Veil gift,	X		X
	the Clockwork Rocket Bot.			
Collector's Edition: Frost	Owner of the Wrath of the Lich King's Collector's			X
Wyrm Whelp	Edition Frost Wyrm Whelp pet.			
Collector's Edition: Mini	Owner of the Starcraft II Collector's Edition Mini	X		
Thor	Thor pet.			
Collector's Edition: Mini-	Owner of the World of Warcraft Collector's Edi-			X
Diablo	tion Mini-Diablo pet.			
Collector's Edition: Nether-	Owner of the The Burning Crusade's Collector's			X
whelp	Edition Netherwhelp pet.			
Collector's Edition: Panda	Owner of the World of Warcraft Collector's Edi-			X
Concettor & Edition. Tanda	tion Panda pet.			11
Collector's Edition: Zergling	Owner of the World of Warcraft Collector's Edi-			X
Concettor & Edition: Zerginig	tion Zergling pet.			21
Commander	Earned the title, 'Commander'.	X		
Competitor's Tabard	Proud owner of a Competitor's Tabard from the	Λ	X	X
Competitor's Tabard	2008 Spirit of Competition event.		Λ	Λ
Corporal	Earned the title, 'Corporal'.			X
Crashin' Thrashin' Racer	Proud owner of the 2008 Vintage Winter Veil gift,	X		X
Crasiiii Tiirasiiii Racei	the Crashin' Thrashin' Racer.	Λ		Λ
Deadly Gladiator	Achieved Deadly Gladiator title.	X		
Deadly Gladiator's Frost	Obtain the Deadly Gladiator's Frost Wyrm from	Λ		X
Wyrm				Λ
Deathcharger's Reins	Arena Season 5 of Wrath of the Lich King.	X		X
Deathcharger's Kenis	Obtain the Deathcharger's Reins from Rivendare in Stratholme.	Λ		Λ
Dreadsteed of Xoroth		X		X
Dreadsteed of Aoroth	Completed the Dreadsteed of Xoroth warlock	Λ		Λ
Field Marshal	quest.	X		
	Earned the title, 'Field Marshal'.	X		X
Fiery Warhorse's Reins	Obtain the Fiery Warhorse's Reins from Attumen	Λ		Λ
First Commont	the Huntsman in Karazhan.	X		
First Sergeant	Earned the title, 'First Sergeant'.	Λ	v	v
Friends In Even Higher			X	X
Places	the Recruit-a-Friend program.		v	
Friends In High Places	Obtain a Zhevra mount through the Recruit-a-		X	
Desires Cladistes	Friend program.	v		
Furious Gladiator	Achieved Furious Gladiator title.	X		v
Furious Gladiator's Frost	Obtain the Furious Gladiator's Frost Wyrm from			X
Wyrm	Arena Season 6 of Wrath of the Lich King.	v		
General	Earned the title, 'General'.	X		v
Grand Black War Mammoth Grand Marshal	Obtain a Grand Black War Mammoth.	X		X
	Earned the title, 'Grand Marshal'.			
Green Brewfest Stein	Proud owner of the 2009 Vintage Green Brewfest	X		
Crunt	Stein.			$\mathbf{v}$
Grunt	Earned the title, 'Grunt'.	v		X
Hand of A'dal	Earned the title, 'Hand of A'dal'.	X		v
Hero of Shattrath	Gained exalted status with The Scryers and The			X
TT: 1 337 1 1	Aldor.	37		
High Warlord	Earned the title, 'High Warlord'.	X		37
Insane in the Membrane	Raise your reputation with the areas listed below.		w	X
Invincible's Reins	Obtain Invincible from Arthas in Icecrown		X	X
I+2- O Ni El 11	Citadel.	v		v
It's Over Nine Thousand!	Earn more than 9000 achievement points.	X		X

Title	Description	Achievement	Social	Immersion
Knight	Earned the title, 'Knight'.	X		
Knight-Captain	Earned the title, 'Knight-Captain'.	X		
Knight-Champion	Earned the title, 'Knight-Champion'.	X		
Knight-Lieutenant	Earned the title, 'Knight-Lieutenant'.			X
Legionnaire	Earned the title, 'Legionnaire'.			X
Lieutenant Commander	Earned the title, 'Lieutenant Commander'.	X		
Lieutenant General	Earned the title, 'Lieutenant General'.	X		
Marshal	Earned the title, 'Marshal'.			X
Master Sergeant	Earned the title, 'Master Sergeant'.	X		
Merciless Gladiator	Achieved Merciless Gladiator title.	X		
Merciless Nether Drake	Obtain the Merciless Nether Drake from Arena	X		X
	Season 2 of The Burning Crusade.			
Murkimus the Gladiator	Proud owner of a Murkimus the Gladiator pet.	X		
Murky	Proud owner of Murky from the 2005 BlizzCon in	X	X	
·	Anaheim, California.			
Murloc Costume	Proud owner of the Murloc Costume from the	X	X	
	2007 BlizzCon in Anaheim, California.			
Old School Ride	Owner of one of the original epic mounts that are	X		X
	no longer attainable.	<del>-</del> =		
Onyx Panther	Proud owner of an Onyx Panther.	X		
Onyxia's Lair (Level 60)	Defeat the classic, level 60 version of Onyxia.	X	X	
Operation: Gnomeregan	You assisted High Tinker Mekkatorque and the	X	X	
operation. Gnomeregan	Gnomeregan Exiles in the recapture of Gnomere-	11	11	
	gan's surface.			
Private	Earned the title, 'Private'.	X		
Proof of Demise	Completed the Northrend daily dungeon quests	X		X
1 1001 01 Dennise	listed below.	Λ		Λ
Realm First! Celestial De-	Participated in the realm first defeat of Algalon		X	
fender			Λ	
	the Observer in 25-player mode.	X	X	X
Realm First! Conqueror of	Participated in the realm first defeat of	Λ	Λ	Λ
Naxxramas	Kel'Thuzad in Naxxramas in 25-player mode.	v		
Realm First! Cooking	First person on the realm to achieve 450 skill in	X		
Grand Master	cooking.		37	
Realm First! Death's	Participated in the realm first defeat of Yogg-		X	
Demise	Saron without the assistance of any Keepers in			
	25-player mode.			
Realm First! Fall of the Lich	Participated in the realm first defeat of the Lich		X	
King	King in 25-player heroic mode.			
Realm First! First Aid	First person on the realm to achieve 450 skill in	X		
Grand Master	first aid.			
Realm First! Grand Cru-	Participated in the realm first conquest of the		X	
sader	Trial of the Grand Crusader with 50 attempts re-			
	maining in 25-player mode.			
Realm First! Grand Master	First person on the realm to achieve 450 skill in	X		
Alchemist	alchemy.			
Realm First! Grand Master	First person on the realm to achieve 450 skill in	X		
Angler	fishing.			
Realm First! Grand Master	First person on the realm to achieve 450 skill in	X		
Blacksmith	blacksmithing.			
Realm First! Grand Master	First person on the realm to achieve 450 skill in	X		
Enchanter	enchanting.			
Realm First! Grand Master	First person on the realm to achieve 450 skill in	X		
Engineer	engineering.			
Realm First! Grand Master	First person on the realm to achieve 450 skill in	X		
Herbalist	herbalism.			
Realm First! Grand Master	First person on the realm to achieve 450 skill in	X		
Jewelcrafter	jewelcrafting.	- <del>-</del>		
		37		
	First person on the realm to achieve 450 skill in	X		
Realm First! Grand Master	First person on the realm to achieve 450 skill in leatherworking.	X		
	First person on the realm to achieve 450 skill in leatherworking.  First person on the realm to achieve 450 skill in	X X		

Title	Description	Achievement	Social	Immersion
Realm First! Grand Master Scribe	First person on the realm to achieve 450 skill in inscription.	X		
Realm First! Grand Master	First person on the realm to achieve 450 skill in	X		
Skinner Realm First! Grand Master	skinning. First person on the realm to achieve 450 skill in	X		
Tailor Realm First! Level 80	tailoring.  First person on the realm to achieve level 80.	X		
Realm First! Level 80 Blood	First blood elf on the realm to achieve level 80.	X		
Elf	This blood on the realm to achieve level oo.	A		
Realm First! Level 80 Death Knight	First death knight on the realm to achieve level 80.	X		
Realm First! Level 80 Draenei	First draenei on the realm to achieve level 80.	X		
Realm First! Level 80 Druid	First druid on the realm to achieve level 80.	X		
Realm First! Level 80 Dwarf	First dwarf on the realm to achieve level 80.	X		
Realm First! Level 80 For- saken	First forsaken on the realm to achieve level 80.	X		
Realm First! Level 80 Gnome	First gnome on the realm to achieve level 80.	X		
Realm First! Level 80 Human	First human on the realm to achieve level 80.	X		
Realm First! Level 80 Hunter	First hunter on the realm to achieve level 80.	X		
Realm First! Level 80 Mage	First mage on the realm to achieve level 80.	X		
Realm First! Level 80 Night Elf	First night elf on the realm to achieve level 80.	X		
Realm First! Level 80 Orc	First orc on the realm to achieve level 80.	X		
Realm First! Level 80 Paladin	First paladin on the realm to achieve level 80.	X		
Realm First! Level 80 Priest	First priest on the realm to achieve level 80.	X		
Realm First! Level 80 Rogue	First rogue on the realm to achieve level 80.	X		
Realm First! Level 80 Shaman	First shaman on the realm to achieve level 80.	X		
Realm First! Level 80 Tauren	First tauren on the realm to achieve level 80.	X		
Realm First! Level 80 Troll	First troll on the realm to achieve level 80.	X		
Realm First! Level 80 War- lock	First warlock on the realm to achieve level 80.	X		
Realm First! Level 80 War- rior	First warrior on the realm to achieve level 80.	X		
Realm First! Level 85	First person on the realm to achieve level 85.	X	X	
Realm First! Level 85 Death Knight	First death knight on the realm to achieve level 85.	X	X	
Realm First! Level 85 Druid	First druid on the realm to achieve level 85.	X	X	
Realm First! Level 85 Hunter	First hunter on the realm to achieve level 85.	X	X	
Realm First! Level 85 Mage	First mage on the realm to achieve level 85.	X	X	
Realm First! Level 85 Pal-	First paladin on the realm to achieve level 85.	X	X	
adin Realm First! Level 85 Priest	First priest on the realm to achieve level 85.	X	X	
Realm First! Level 85 Rogue	First rogue on the realm to achieve level 85.	X	X	
Realm First! Level 85	First shaman on the realm to achieve level 85.	X	X	
Shaman	1 may anomain on the reaming of achieve level od.	11	4 <b>L</b>	
Realm First! Level 85 War- lock	First warlock on the realm to achieve level 85.	X	X	
Realm First! Level 85 War- rior	First warrior on the realm to achieve level 85.	X	X	
Realm First! Magic Seeker	Participated in the realm first defeat of Malygos in 25-player mode.	X	X	X

Title	Description	Achievement	Social	Immersion
Realm First! Northrend Vanguard	First player on the realm to gain exalted reputation with the Argent Crusade, Wyrmrest Accord,	X		
Realm First! Obsidian	Kirin Tor and Knights of the Ebon Blade.  Participated in the realm first defeat of Sartharion	X	X	
Slayer Reins of the Raven Lord	the Onyx Guardian in 25-player mode. Obtain the Reins of the Raven Lord from Anzu in Sethekk Halls.	X		X
Relentless Gladiator	Achieved Relentless Gladiator title.	X		
Relentless Gladiator's Frost Wyrm	Obtain the Relentless Gladiator's Frost Wyrm from Arena Season 7 of Wrath of the Lich King.			X
Scarab Lord	Opened the gates of Ahn'Qiraj.	X		X
Scout	Earned the title, 'Scout'.	X		
Senior Sergeant	Earned the title, 'Senior Sergeant'.	X		
Sergeant	Earned the title, 'Sergeant'.	X		
Sergeant	Earned the title, 'Sergeant'.			X
Sergeant Major	Earned the title, 'Sergeant Major'.	X		
Shadowmourne	Wielder of Shadowmourne.	X		
Spirit of Competition	Proud owner of a Spirit of Competition pet from the 2008 Spirit of Competition event.	11	X	X
Stone Guard	Earned the title, 'Stone Guard'.	X		
Sulfuras, Hand of Ragnaros	Wielder of Sulfuras, Hand of Ragnaros.	X		
Swift Flight Form	Completed the druid quest to obtain Swift Flight	X		X
G	Form.			
Swift Nether Drake	Obtain the Swift Nether Drake from Arena Season 1 of The Burning Crusade.	X		X
Swift Razzashi Raptor	Obtain the Swift Razzashi Raptor from Bloodlord Mandokir in Zul'Gurub.	X		X
Swift White Hawkstrider	Obtain the Swift White Hawkstrider from Kael'thas Sunstrider in Magister's Terrace.	X		X
Swift Zulian Tiger	Obtain the Swift Zulian Tiger from High Priest Thekal in Zul'Gurub.	X		X
Tabard of the Argent Dawn	Obtained a Tabard of the Argent Dawn from the Scourge Invasion event.		X	X
Tabard of the Protector	Obtained a Tabard of the Protector from the Dark Portal event.		X	X
The Fifth Element	Obtain an Aqual Quintessence.			X
The Horseman's Reins	Obtain The Horseman's Reins from The Headless Horseman in the Scarlet Monastery during Hal-	X		X
The Marine Marine	low's End. Proud owner of Grunty's Heavy Murloc Egg from	X		
m	the 2009 BlizzCon.	**		
Thori'dal, the Stars' Fury	Wielder of Thori'dal, the Stars' Fury.	X		
Thunderfury, Blessed Blade	Wielder of Thunderfury, Blessed Blade of the	X		
of the Windseeker Timear Foresees	Windseeker. Complete the Northrend daily dungeon quests	X		X
Tripping the Rifts	listed below.  Destroyed one of each type of elemental rift during	X	X	X
Tyrael's Hilt	the Cataclysm launch event. Proud owner of Tyrael's Hilt from the 2008 World	X	X	
Val'anyr, Hammer of An-	Wide Invitational in Paris, France. Wielder of Val'anyr, Hammer of Ancient Kings.	X		
cient Kings Vampire Hunter	Slew Prince Tenris Mirkblood and acquired his	X		
Vengeful Gladiator	Vampiric Batling pet. Achieved Vengeful Gladiator title.	X		
Vengeful Nether Drake	Obtain the Vengeful Nether Drake from Arena Season 3 of The Burning Crusade.	X		X
Venomhide Ravasaur	Obtain a Venomhide Ravasaur.			X
Warglaives of Azzinoth	Wielder of a set of Warglaives of Azzinoth.	X		
Warlord	Earned the title, 'Warlord'.	X		
Why? Because It's Red	Obtain a Red Qiraji Resonating Crystal.			X

Title	Description	Achievement	Social	Immersion
Winterspring Frostsaber	Obtain a Winterspring Frostsaber.			X
WoW's 4th Anniversary	Logged in during WoW's 4th Anniversary.			X
WoW's 5th Anniversary	Logged in during WoW's 5th Anniversary.	37		X
Wrathful Gladiator	Achieved Wrathful Gladiator title.	X		
Wrathful Gladiator's Frost	Obtain the Wrathful Gladiator's Frost Wyrm			
Wyrm	from Arena Season 8 of Wrath of the Lich King.			37
Yellow Brewfest Stein	Proud owner of the 2007 Vintage Yellow Brewfest Stein.			X
Zalazane's Fall	You assisted Vol'jin in the final defeat of Zalazane, recapturing the Echo Isles for the Darkspear trolls.	X	X	
Armored Brown Bear	Obtain an Armored Brown Bear from Mei Francis in Dalaran.			X
Can I Keep Him?	Obtain a companion pet.			X
Did Somebody Order a	Raise your unarmed skill to 400.	X		
Knuckle Sandwich?	Total distribution of the second			
Dual Talent Specialization	Visit your class trainer when you are at least level	X		
op coldination	30 and activate your Dual Talent Specialization.			
Epic	Equip an epic item in every slot with a minimum			X
F	item level of 213.			**
Fast and Furious	Learn the journeyman riding skill.	X		X
Filling Up The Barn	Obtain 25 mounts.	X		
Friend or Fowl?	Slay 15 turkeys in 3 minutes.	X		
Get to the Choppa!	Obtain a Mekgineer's Chopper or a Mechano-hog.			X
Giddy Up!	Learn the apprentice riding skill.	X		X
Going Down?	Fall 65 yards without dying.	X		X
Got My Mind On My Money	Loot 100 gold.	X		
Got My Mind On My Money	Loot 1,000 gold.	X		
Got My Mind On My Money	Loot 5,000 gold.	X		
Got My Mind On My Money	Loot 10,000 gold.	X		
Got My Mind On My Money	Loot 25,000 gold.	X		
Greedy	Win a greed roll on a superior or better item above level 185 by rolling 100.			X
Higher Learning	Read the volumes of 'The Schools of Arcane Magic' found in Dalaran listed below.			X
Into The Wild Blue Yonder	Learn the expert riding skill.	X		X
It's Happy Hour Somewhere	Drink 25 different types of beverages.	Λ		X
	Obtain 50 mounts.	X		Λ
Leading the Cavalry Level 10	Reach level 10.	X		
Level 20	Reach level 20.	X		
Level 30	Reach level 30.	X		
Level 40	Reach level 40.	X		
Level 50	Reach level 50.	X		
Level 60	Reach level 60.	X		
Level 70	Reach level 70.	X		
Level 80	Reach level 80.	X		
Level 85	Reach level 85.	X		
Lil' Game Hunter	Collect 75 unique companion pets.	Λ		X
Master of Arms	* *	X		Λ
Mountain o' Mounts	Raise four weapon skills to 400. Obtain 100 mounts.	X		
Mountain o' Mounts	Obtain 100 mounts.	X		
My Sack is 'Gigantique'	Equip Haris Pilton's 'Gigantique' Bag.	Λ		X
Needy	Win a need roll on a superior or better item above			X
Pest Control	level 185 by rolling 100.	v		
	Slay the following pests.	X		$\mathbf{v}$
Plenty of Pets	Collect 15 unique companion pets.			X
Plethora of Pets	Collect 25 unique companion pets.			X
Represent	Equip a tabard.			X X
Ring of the Kirin Tor	Purchase a Signet of the Kirin Tor, Band of the Kirin Tor, Loop of the Kirin Tor, or Ring of the Kirin Tor in Dalaran.			Λ

Title	Description	Achievement	Social	Immersion
Safe Deposit	Buy 7 additional bank slots.	X		
Shave and a Haircut	Visit a Barber Shop and get your hair cut.			X
Shop Smart, Shop	Collect 50 unique companion pets.			$\mathbf{X}$
PetSmart				
Stable Keeper	Obtain 10 mounts.	X		
Superior	Equip a superior item in every slot with a mini-			X
	mum item level of 187.			
Tastes Like Chicken	Sample 50 different kinds of Azeroth's delectable			X
	dishes.			
Ten Tabards	Equip 10 unique tabards.			X
The Right Stuff	Learn the artisan riding skill.	X		X
To All The Squirrels I've	Show the critters of Azeroth how much you /love			X
Loved Before	them.			
To All The Squirrels Who	Show more critters of Azeroth how much you /love			X
Shared My Life	them.			
Traveler's Tundra Mam-	Obtain a Traveler's Tundra Mammoth from Mei			X
moth	Francis in Dalaran.			
Twenty-Five Tabards	Equip 25 unique tabards.			$\mathbf{X}$
Well Read	Read the books listed below.			X
Wooly Mammoth	Obtain a Wooly Mammoth from Mei Francis in			X
J	Dalaran.			
100 Honorable Kills	Get 100 honorable kills.	X		
1000 Honorable Kills	Get 1000 honorable kills.	X		
10000 Honorable Kills	Get 10000 honorable kills.	X		
100000 Honorable Kills	Get 100000 honorable kills.	X		
25000 Honorable Kills	Get 25000 honorable kills.	X		
500 Honorable Kills	Get 500 honorable kills.	X		
5000 Honorable Kills	Get 5000 honorable kills.	X		
50000 Honorable Kills	Get 50000 honorable kills.	X		
An Honorable Kill	Achieve an honorable kill.	X		
Battlemaster	Complete the battleground achievements listed	X		
Datticinastei	below.	71		
Battlemaster	Complete the battleground achievements listed	X		
	below.			
Bleeding Bloodhoof	Kill Baine Bloodhoof.	X		
Call in the Cavalry	Obtain one of the war mounts through the honor	X		
·	system.			
Call to Arms!	Complete 100 battlegrounds at max level.	X		
Call to Arms!	Complete 100 battlegrounds at max level.	X		
City Defender	Kill 50 enemy players in any of your home cities.	X		
City Defender	Kill 50 enemy players in any of your home cities.	X		
Damage Control	Do 300,000 damage or healing in a single battle in	X		
	any battleground. The damage or healing must			
	be done to a player.			
Death to the Warchief!	Kill Garrosh Hellscream.	X		
Downing the Dark Lady	Kill Lady Sylvanas Windrunner.	X		
Duel-icious	Win a duel against another player.		X	
For The Alliance!	Slay the leaders of the Horde.	X	21	
For The Horde!	Slay the leaders of the Alliance.	X		
Freedom of the Alliance	Obtain an Insignia or Medallion of the Alliance.	X		
Freedom of the Horde	Obtain an Insignia or Medallion of the Horde.	X		
Grizzled Veteran	Complete the Grizzly Hills PvP daily quests listed	X		
GIIZZICA VOUCIAII	below.	71		
Grizzled Veteran	Complete the Grizzly Hills PvP daily quests listed	X		
	below.			
Gurubashi Arena Grand	Complete Short John Mithril's quest to obtain the	X		
Master Arena Grand	Arena Grand Master trinket.	21		
Gurubashi Arena Master	Loot the Arena Master trinket from the Gu-	X		
Garabasin mena master	rubashi Arena.	Λ		
Immortal No More	Kill High Priestess Tyrande Whisperwind.	X		

Title	Description	Achievement	Social	Immersion
Know Thy Enemy	Get an honorable, killing blow on six different races.	X		
Know Thy Enemy	Get an honorable, killing blow on six different races.	X		
Make Love, Not Warcraft	Emote /hug on a dead enemy before they release corpse.		X	
Overthrow the Council	Kill Representatives Moira Thaurissan, Muradin Bronzebeard and Falstad Wildhammer.	X		
Putting Out the Light	Kill Prophet Velen.	X		
Storming Stormwind	Kill King Varian Wrynn.	X		
That Takes Class	Get an honorable, killing blow on one of each class.	X		
The Conqueror	Raise your reputation values in Warsong Gulch,	X		
The Conqueror	Arathi Basin and Alterac Valley to Exalted.	A		
The Grim Reaper	Get 30 Honorable Kills in a single battle in any	X		
The Justicar	battleground.	X		
The Justicar	Raise your reputation values in Warsong Gulch,	Λ		
Wrath of the Alliance	Arathi Basin and Alterac Valley to Exalted. Kill 5 Horde players in each of the cities listed	X		
Wrath of the Horde	below.  Kill 5 Alliance players in each of the cities listed	X		
Wrecking Ball	below. Get 20 killing blows without dying in a single bat-	X		
	tle in any battleground.			
100 Quests Completed	Complete 100 quests.	X		
1000 Daily Quests Complete	Complete 1000 daily quests.	X		
1000 Quests Completed	Complete 1000 quests.	X		
1500 Quests Completed	Complete 1500 quests.	X		
20 Dungeon Quests Completed	Complete 20 dungeon quests.	X		
200 Daily Quests Complete	Complete 200 daily quests.	X		
2000 Quests Completed	Complete 2000 quests.	X		
250 Quests Completed	Complete 250 quests.	X		
3000 Quests Completed	Complete 3000 quests.	X		
5 Daily Quests Complete	Complete 5 daily quests.	X		
5 Dungeon Quests Completed	Complete 5 dungeon quests.	X		
50 Daily Quests Complete	Complete 50 daily quests.	X		
50 Quests Completed	Complete 50 quests.	X		
500 Daily Quests Complete	Complete 500 daily quests.	X		
500 Quests Completed	Complete 500 quests.	X		
A Simple Re-Quest	Complete a daily quest every day for five consecutive days.	X		
Hemet Nesingwary: The Collected Quests	Complete the Green Hills of Stranglethorn, Hills Like White Elekk and Snows of Northrend achievements.	X		
Of Blood and Anguish	Complete the Ring of Blood quests in Nagrand and the Ampitheater of Anguish quests in Zul'Drak.	X		
The Bread Winner	Make 10,000 gold from quest rewards.	X		
The First Rule of Ring of Blood is You Don't Talk	Complete the Ring of Blood, Amphitheater of Anguish and Crucible of Carnage.	X		
About Ring of Blood				
The Loremaster	Complete the quest achievements listed below.	X		
The Loremaster	Complete the quest achievements listed below.	X		
Explore Cataclysm	Explore the regions exposed by the Cataclysm.			X
Explore Eastern Kingdoms	Explore the regions of Eastern Kingdoms.			X
Explore Kalimdor	Explore the regions of Kalimdor.			X
Explore Northrend	Explore the regions of Northrend.			X
Explore Outland	Explore the regions of Outland.			X
World Explorer	Explore Eastern Kingdoms, Kalimdor, Outland and Northrend.			X

Brewmaster Complete the Brewfest achievements listed below. X Dead Man's Party Dance with Catrina to become a skeleton during the Day of the Dead. Fool For Love Complete the Love is in the Air achievements listed below. Fool For Love Complete the Love is in the Air achievements X listed below. For The Children Complete the Children's Week achievements listed below. Hallowed Be Thy Name Complete the Hallow's End achievements listed below. Hallowed Be Thy Name Complete the Hallow's End achievements listed X below. Merrymaker Complete the Winter Veil achievements listed below. Merrymaker Complete the Winter Veil achievements listed below. Noble Gardener Complete the Noblegarden achievements listed X below. Noble Gardener Complete the Noblegarden achievements listed X below. Pilgrim Complete the Pilgrim's Bounty achievements X listed below. Pilgrim Complete the Pilgrim's Bounty achievements X listed below. The Captain's Booty Drink with the Dread Captain Demeza to join her crew during Pirates' Day. The Flame Keeper Complete the Midsummer achievements listed below. To Honor One's Elders Complete the Midsummer achievements listed below. What A Long, Strange Trip It's Been Unring the Feast of Winter Veil, wear 3 pieces of winter clothing and eat Graccu's Mince Meat	X X X X X X X
Dead Man's Party the Day of the Dead. Fool For Love Complete the Love is in the Air achievements listed below. Fool For Love Complete the Love is in the Air achievements X listed below. For The Children Complete the Children's Week achievements listed below. Hallowed Be Thy Name Complete the Hallow's End achievements listed below. Hallowed Be Thy Name Complete the Hallow's End achievements listed below.  Merrymaker Complete the Winter Veil achievements listed below.  Merrymaker Complete the Winter Veil achievements listed below.  Noble Gardener Complete the Noblegarden achievements listed below.  Noble Gardener Complete the Pilgrim's Bounty achievements listed below.  Pilgrim Complete the Pilgrim's Bounty achievements listed below.  The Captain's Booty Drink with the Dread Captain Demeza to join her crew during Pirates' Day.  The Flame Keeper Complete the Midsummer achievements listed below.  To Honor One's Elders Complete the Lunar Festival achievements listed below.  What A Long, Strange Trip It's Been What A Long, Strange Trip It's Been What A Long, Strange Trip It's Been Winter Veil achievements listed below.  The Flame Keason Unring the Feast of Winter Veil achievements listed below.  X X X X X X X X X X X X X X X X X X	X X X X X X
the Day of the Dead. Complete the Love is in the Air achievements listed below. Fool For Love Complete the Love is in the Air achievements listed below. For The Children Complete the Children's Week achievements listed below. Hallowed Be Thy Name Complete the Hallow's End achievements listed below.  Hallowed Be Thy Name Complete the Hallow's End achievements listed below.  Merrymaker Complete the Winter Veil achievements listed below.  Merrymaker Complete the Winter Veil achievements listed below.  Noble Gardener Complete the Noblegarden achievements listed below.  Pilgrim Complete the Pilgrim's Bounty achievements listed below.  The Captain's Booty Drink with the Dread Captain Demeza to join her crew during Pirates' Day.  The Flame Keeper Complete the Midsummer achievements listed below.  To Honor One's Elders Complete the Lunar Festival achievements listed below.  What A Long, Strange Trip Complete the world events achievements listed below.  The Sean During the Feast of Winter Veil, wear 3 pieces of winter clothing and eat Graccu's Mince Meat	X X X X
Fool For Love Complete the Love is in the Air achievements   X   listed below.   For The Children Complete the Children's Week achievements listed   X   below.   Hallowed Be Thy Name Complete the Hallow's End achievements listed   X   below.   Hallowed Be Thy Name Complete the Hallow's End achievements listed   X   below.   Hallowed Be Thy Name Complete the Hallow's End achievements listed   X   below.   Merrymaker Complete the Winter Veil achievements listed below.   Merrymaker Complete the Winter Veil achievements listed below.   Noble Gardener Complete the Noblegarden achievements listed   X   below.   Noble Gardener Complete the Noblegarden achievements listed   X   below.   Pilgrim Complete the Pilgrim's Bounty achievements   X   listed below.   Pilgrim Complete the Pilgrim's Bounty achievements   X   listed below.   The Captain's Booty Drink with the Dread Captain Demeza to join her crew during Pirates' Day.   The Flame Keeper Complete the Midsummer achievements listed below.   The Flame Warden Complete the Midsummer achievements listed below.   To Honor One's Elders Complete the Lunar Festival achievements listed below.   What A Long, Strange Trip Complete the world events achievements listed below.   What A Long, Strange Trip Complete the world events achievements listed below.   What A Long, Strange Trip Complete the world events achievements listed below.   What A Long, Strange Trip Complete the world events achievements listed below.   What A Long, Strange Trip Complete the world events achievements listed below.   What A Long, Strange Trip Complete the world events achievements listed below.   What A Long, Strange Trip Complete the world events achievements listed below.   What A Long, Strange Trip Complete the world events achievements listed below.   What A Long, Strange Trip Complete the world events achievements listed below.   What A Long, Strange Trip Complete the world events achievements listed below.   What A Long, Strange Trip Complete the world events achievements listed below.   What A L	X X X X
Fool For Love Complete the Love is in the Air achievements listed below.  For The Children Complete the Children's Week achievements listed below.  Hallowed Be Thy Name Complete the Hallow's End achievements listed below.  Hallowed Be Thy Name Complete the Hallow's End achievements listed below.  Merrymaker Complete the Winter Veil achievements listed below.  Merrymaker Complete the Winter Veil achievements listed below.  Noble Gardener Complete the Noblegarden achievements listed below.  Noble Gardener Complete the Noblegarden achievements listed X below.  Pilgrim Complete the Pilgrim's Bounty achievements X listed below.  Pilgrim Complete the Pilgrim's Bounty achievements X listed below.  The Captain's Booty Drink with the Dread Captain Demeza to join her crew during Pirates' Day.  The Flame Keeper Complete the Midsummer achievements listed below.  To Honor One's Elders Complete the Lunar Festival achievements listed below.  What A Long, Strange Trip Livs Been Ow.  Complete the world events achievements listed below.  Complete the world events achievements listed below.  Complete the Winter Veil achievements listed below.  X X X X X X X X X X X X X X X X X X X	X X X
For The Children below.  Hallowed Be Thy Name Complete the Hallow's End achievements listed below.  Hallowed Be Thy Name Complete the Hallow's End achievements listed below.  Merrymaker Complete the Winter Veil achievements listed below.  Merrymaker Complete the Winter Veil achievements listed below.  Merrymaker Complete the Winter Veil achievements listed below.  Noble Gardener Complete the Noblegarden achievements listed below.  Noble Gardener Complete the Pilgrim's Bounty achievements listed below.  Pilgrim Complete the Pilgrim's Bounty achievements listed below.  The Captain's Booty Trink with the Dread Captain Demeza to join her crew during Pirates' Day.  The Flame Keeper Complete the Midsummer achievements listed below.  To Honor One's Elders What A Long, Strange Trip It's Been What A Long, Strange Trip It's Been Uning the Feast of Winter Veil, wear 3 pieces of winter clothing and eat Graccu's Mince Meat	X X
Hallowed Be Thy Name Complete the Hallow's End achievements listed below.  Hallowed Be Thy Name Complete the Hallow's End achievements listed below.  Merrymaker Complete the Winter Veil achievements listed below.  Merrymaker Complete the Winter Veil achievements listed below.  Merrymaker Complete the Winter Veil achievements listed below.  Noble Gardener Complete the Noblegarden achievements listed X below.  Noble Gardener Complete the Noblegarden achievements listed X below.  Pilgrim Complete the Pilgrim's Bounty achievements X listed below.  Pilgrim Complete the Pilgrim's Bounty achievements X listed below.  The Captain's Booty Drink with the Dread Captain Demeza to join her crew during Pirates' Day.  The Flame Keeper Complete the Midsummer achievements listed below.  The Flame Warden Complete the Midsummer achievements listed below.  To Honor One's Elders Complete the Lunar Festival achievements listed below.  What A Long, Strange Trip It's Been low.  What A Long, Strange Trip It's Been Unring the Feast of Winter Veil, wear 3 pieces of winter clothing and eat Graccu's Mince Meat	X
Hallowed Be Thy Name	
Merrymaker Complete the Winter Veil achievements listed below.  Merrymaker Complete the Winter Veil achievements listed below.  Noble Gardener Complete the Noblegarden achievements listed below.  Noble Gardener Complete the Noblegarden achievements listed below.  Pilgrim Complete the Pilgrim's Bounty achievements X listed below.  Pilgrim Complete the Pilgrim's Bounty achievements X listed below.  The Captain's Booty Drink with the Dread Captain Demeza to join her crew during Pirates' Day.  The Flame Keeper Complete the Midsummer achievements listed below.  The Flame Warden Complete the Midsummer achievements listed below.  To Honor One's Elders Complete the Lunar Festival achievements listed below.  What A Long, Strange Trip Complete the world events achievements listed below.  What A Long, Strange Trip Complete the world events achievements listed below.  Tis the Season During the Feast of Winter Veil, wear 3 pieces of winter clothing and eat Graccu's Mince Meat	X
Merrymaker    Complete the Winter Veil achievements listed below.	
Noble Gardener Complete the Noblegarden achievements listed below.  Noble Gardener Complete the Noblegarden achievements listed below.  Pilgrim Complete the Pilgrim's Bounty achievements X listed below.  Pilgrim Complete the Pilgrim's Bounty achievements X listed below.  Pilgrim Complete the Pilgrim's Bounty achievements X listed below.  The Captain's Booty Drink with the Dread Captain Demeza to join her crew during Pirates' Day.  The Flame Keeper Complete the Midsummer achievements listed below.  The Flame Warden Complete the Midsummer achievements listed below.  To Honor One's Elders Complete the Lunar Festival achievements listed below.  What A Long, Strange Trip It's Been low.  To Gomplete the world events achievements listed below.  To Honor One's Elders Complete the world events achievements listed below.  To Honor One's Elders Complete the world events achievements listed below.  To Honor One's Elders Complete the world events achievements listed below.  To Honor One's Elders Complete the world events achievements listed below.  To Honor One's Elders Complete the world events achievements listed below.  To Honor One's Elders Complete the world events achievements listed below.  To Honor One's Elders Complete the world events achievements listed below.	X
Noble Gardener Complete the Noblegarden achievements listed below.  Pilgrim Complete the Pilgrim's Bounty achievements   X         listed below.  Pilgrim Complete the Pilgrim's Bounty achievements   X       listed below.  The Captain's Booty Drink with the Dread Captain Demeza to join her crew during Pirates' Day.  The Flame Keeper Complete the Midsummer achievements listed below.  The Flame Warden Complete the Midsummer achievements listed below.  To Honor One's Elders Complete the Lunar Festival achievements listed below.  What A Long, Strange Trip It's Been What A Long, Strange Trip Complete the world events achievements listed below.  Value of the Warden   Complete the World events achievements listed below.  Value of the Warden   Complete the World events achievements listed below.  Value of the Warden   Value of the Warden of Wa	X
Pilgrim Complete the Pilgrim's Bounty achievements Isted below.  Pilgrim Complete the Pilgrim's Bounty achievements Isted below.  The Captain's Booty Drink with the Dread Captain Demeza to join her crew during Pirates' Day.  The Flame Keeper Complete the Midsummer achievements listed below.  The Flame Warden Complete the Midsummer achievements listed below.  To Honor One's Elders Complete the Lunar Festival achievements listed below.  What A Long, Strange Trip Complete the world events achievements listed below.  What A Long, Strange Trip Complete the world events achievements listed below.  What A Long, Strange Trip Complete the world events achievements listed below.  To Honor One's Elders Isted below.  What A Long, Strange Trip Complete the world events achievements listed below.  What A Long, Strange Trip Complete the world events achievements listed below.  Tis the Season During the Feast of Winter Veil, wear 3 pieces of winter clothing and eat Graccu's Mince Meat	X
Pilgrim Complete the Pilgrim's Bounty achievements listed below.  The Captain's Booty Drink with the Dread Captain Demeza to join her crew during Pirates' Day.  The Flame Keeper Complete the Midsummer achievements listed below.  Complete the Midsummer achievements listed below.  To Honor One's Elders Complete the Lunar Festival achievements listed below.  What A Long, Strange Trip It's Been low.  Complete the world events achievements listed below.  Complete the world events achievements listed below.  To Honor One's Elders Complete the world events achievements listed below.  Tis the Season During the Feast of Winter Veil, wear 3 pieces of winter clothing and eat Graccu's Mince Meat	X
The Captain's Booty  Crew during Pirates' Day.  The Flame Keeper  Complete the Midsummer achievements listed below.  To Honor One's Elders  Complete the Lunar Festival achievements listed below.  What A Long, Strange Trip It's Been  What A Long, Strange Trip Vomplete the world events achievements listed below.  Complete the world events achievements listed below.  X  X  X  X  It's Been  Jow.  Complete the world events achievements listed below.  Value of the Warden  X  X  X  X  It's Been  Jow.  Visible Season  During the Feast of Winter Veil, wear 3 pieces of winter clothing and eat Graccu's Mince Meat	X
The Flame Keeper Complete the Midsummer achievements listed below.  The Flame Warden Complete the Midsummer achievements listed below.  To Honor One's Elders Complete the Lunar Festival achievements listed below.  What A Long, Strange Trip Complete the world events achievements listed below.  What A Long, Strange Trip Complete the world events achievements listed below.  What A Long, Strange Trip Complete the world events achievements listed below.  Tis the Season During the Feast of Winter Veil, wear 3 pieces of winter clothing and eat Graccu's Mince Meat	X
The Flame Warden  Complete the Midsummer achievements listed below.  To Honor One's Elders  Complete the Lunar Festival achievements listed below.  What A Long, Strange Trip It's Been  What A Long, Strange Trip Omplete the world events achievements listed below.  What A Long, Strange Trip Tomplete the world events achievements listed below.  To Honor One's Elders  Complete the Lunar Festival achievements listed below.  X  X  X  It's Been  It's Been  Iow.  Tis the Season  During the Feast of Winter Veil, wear 3 pieces of winter clothing and eat Graccu's Mince Meat	X
To Honor One's Elders  Complete the Lunar Festival achievements listed below.  What A Long, Strange Trip It's Been  What A Long, Strange Trip Our Complete the world events achievements listed below.  Complete the world events achievements listed below.  Complete the world events achievements listed below.  Tis the Season  During the Feast of Winter Veil, wear 3 pieces of winter clothing and eat Graccu's Mince Meat	X
What A Long, Strange Trip Complete the world events achievements listed below.  What A Long, Strange Trip Complete the world events achievements listed below.  Complete the world events achievements listed below.  X X X X III Seen I I I I I I I I I I I I I I I I I I	X
What A Long, Strange Trip  It's Been  'Tis the Season  Complete the world events achievements listed below.  During the Feast of Winter Veil, wear 3 pieces of winter clothing and eat Graccu's Mince Meat	X
'Tis the Season During the Feast of Winter Veil, wear 3 pieces of winter clothing and eat Graccu's Mince Meat	X
	X
Fruitcake.	
A Frosty Shake During the Feast of Winter Veil, use your Winter X Veil Disguise kit to become a snowman and then	X
dance with another snowman in Dalaran.	
BB King Pelt the enemy leaders listed below. X	
BB King Pelt the enemy leaders listed below. X	
Bros. Before Ho Ho Ho's Use Mistletoe on the Horde 'Brothers' during the X Feast of Winter Veil.	X
Bros. Before Ho Ho Ho's Use Mistletoe on the Alliance 'Brothers' during X the Feast of Winter Veil.	X
	X
<u> </u>	X
	X
Naughty Veil tree once they are available.	
Snowflakes on each of the race/class combinations	X
listed below. On Metzen! Save Metzen the Reindeer.	

Title	Description	Achievement	Social	Immersion
Scrooge	Throw a snowball at Baine Bloodhoof during the Feast of Winter Veil.			X
Scrooge	Throw a snowball at Muradin Bronzebeard during the Feast of Winter Veil.			X
Simply Abominable	Complete the quest to retrieve Smokywood Pastures' stolen treats and receive a Smokywood Pas-			X
The Winter Veil Gourmet	tures' Thank You.  During the Feast of Winter Veil, use your culinary expertise to produce a Gingerbread Cookie, Egg Nog and Hot Apple Cider.	X		X
With a Little Helper from My Friends	Earn 50 honorable kills as a Little Helper from the Winter Wondervolt machine.	X		X
A Mask for All Occasions Bring Me The Head of Oh Wait	Collect the 24 unique Masks listed below. Kill the Headless Horseman.			X X
Check Your Head	Use Weighted Jack-o'-Lanterns to put pumpkin heads on each of the races listed below.			X
G.N.E.R.D. Rage	Earn 10 honorable kills while under the influence of the G.N.E.R.D. buff. It's a slap in the face!	X		
Out With It	Eat so many Tricky Treats that you get an upset tummy.			X
Rotten Hallow	Ruin Hallow's End for the Horde and foil their at- tempts to wreck the Alliance celebration by com- pleting the following quests.	X	X	X
Rotten Hallow	Ruin Hallow's End for the Alliance and foil their attempts to wreck the Horde celebration by com-	X	X	X
Sinister Calling	pleting the following quests.  Obtain a Sinister Squashling pet and Hallowed Helm.			X
That Sparkling Smile	Show off your sparkling smile by using a Tooth Pick.			X
The Mask Task The Masquerade	Obtain a Mask during Hallow's End. Get transformed by the Hallowed Wands listed below.	X		X X
The Savior of Hallow's End	Complete one of the quests to save a village from the Headless Horseman.			X
Trick or Treat!	Receive a handful of treats from one of the Candy Buckets located in an inn.			X
Tricks and Treats of Azeroth	Complete the Kalimdor, Eastern Kingdoms and Outland Tricks and Treats achievements.			X
Tricks and Treats of Azeroth	Complete the Kalimdor, Eastern Kingdoms and Outland Tricks and Treats achievements.			X
Tricks and Treats of Eastern Kingdoms	Visit the Candy Buckets in Eastern Kingdoms.			X
Tricks and Treats of Eastern Kingdoms	Visit the Candy Buckets in Eastern Kingdoms.			X
Tricks and Treats of Kalimdor	Visit the Candy Buckets in Kalimdor.			X
Tricks and Treats of Kalimdor	Visit the Candy Buckets in Kalimdor.			X
Tricks and Treats of Outland	Visit the Candy Buckets in Outland.			X
Tricks and Treats of Outland	Visit the Candy Buckets in Outland.			X
Blushing Bride	Kiss someone wearing an Elegant Dress while wearing a White Tuxedo Shirt and Black Tuxedo Pants.	X	X	
Chocoholic	Eat 100 Noblegarden Chocolates during the Noblegarden celebration.			X
Chocolate Lover	Eat 25 Noblegarden Chocolates during the Noblegarden celebration.	ding continues		X

Title	Description	Achievement	Social	Immersion
Desert Rose	Use Spring Robes to plant a flower in each of the deserts listed below.			X
Dressed for the Occasion	Discover an Elegant Dress by opening Brightly Colored Eggs during the Noblegarden celebration.			X
Hard Boiled	Lay an egg in Un'Goro Crater's Golakka Hot Springs as a rabbit during the Noblegarden cel- ebration.			X
I Found One!	Find a Brightly Colored Egg.			X
Noble Garden	Hide a Brightly Colored Egg in Silvermoon City.		X	X
Noble Garden	Hide a Brightly Colored Egg in Stormwind City.		X	X
Shake Your Bunny-Maker	Use Spring Flowers to place rabbit ears upon females of at least 18th level.			X
Spring Fling	Find your pet Spring Rabbit another one to love in each of the towns listed below.			X
Spring Fling	Find your pet Spring Rabbit another one to love in each of the towns listed below.			X
Sunday's Finest	Discover the White Tuxedo Shirt and Black Tuxedo Pants by opening Brightly Colored Eggs during the Noblegarden celebration.			X
10 Coins of Ancestry	Receive 10 Coins of Ancestry.			X
25 Coins of Ancestry	Receive 25 Coins of Ancestry.			X
5 Coins of Ancestry	Receive 5 Coins of Ancestry.			X
50 Coins of Ancestry	Receive 50 Coins of Ancestry.			X
A Coin of Ancestry	Receive a Coin of Ancestry.			X
Elders of Eastern Kingdoms	Honor the Elders which are located in Eastern Kingdoms	X		X
Elders of Kalimdor	Honor the Elders which are located in Kalimdor.	X		X
Elders of Northrend	Honor the Elders which are located in Northrend.			X
Elders of the Alliance	Honor the Elders which are located in the Alliance capital cities.	X		X
Elders of the Dungeons	Honor the Elders which are located inside the dungeons.	X		X
Elders of the Horde	Honor the Elders which are located in the Horde capital cities.	X		X
Elune's Blessing	Complete the Elune's Blessing quest by defeating Omen.	X		X
Frenzied Firecracker	Shoot off 10 Festival Firecrackers in 30 seconds or less.			X
Lunar Festival Finery	Purchase a festive pant suit or festive dress with Coins of Ancestry.			X
The Rocket's Red Glare	Shoot off 10 Red Rocket Clusters in 25 seconds or less.			X
Burning Hot Pole Dance	Dance at the ribbon pole for 60 seconds while wearing completed Midsummer set.			X
Desecration of the Alliance	Complete the Extinguishing Eastern Kingdoms, Kalimdor and Outland achievements.	X		
Desecration of the Horde	Complete the Extinguishing Eastern Kingdoms, Kalimdor and Outland achievements.	X		
Extinguishing Eastern Kingdoms	Desecrate the Horde's bonfires in Eastern Kingdoms.	X	X	X
Extinguishing Eastern King-	Desecrate the Alliance's bonfires in Eastern King-	X	X	X
doms Extinguishing Kalimdor	doms.  Desecrate the Horde's bonfires in Kalimdor.	X	X	X
Extinguishing Kalimdor  Extinguishing Kalimdor	Desecrate the Alliance's bonfires in Kalimdor.	X	X	X
Extinguishing Outland	Desecrate the Horde's bonfires in Outland.	X	X	X
Extinguishing Outland	Desecrate the Alliance's bonfires in Outland.	X	X	X
Flame Keeper of Eastern	Honor the flames of Eastern Kingdoms.	X	Λ	X
Kingdoms	monor the names of Lastern Ringdoms.	21		21
Flame Keeper of Kalimdor	Honor the flames of Kalimdor.	X		X
Flame Keeper of Outland	Honor the flames of Outland.	X		X

Title	Description	Achievement	Social	Immersion
Flame Warden of Eastern Kingdoms	Honor the flames of Eastern Kingdoms.	X		X
Flame Warden of Kalimdor	Honor the flames of Kalimdor.	X		X
Flame Warden of Outland	Honor the flames of Outland.	X		X
Ice the Frost Lord	Slay Ahune in the Slave Pens.			X
King of the Fire Festival	Complete the quest, 'A Thief's Reward', by steal-	X		
	ing the flames from your enemy's capital cities.			
The Fires of Azeroth	Complete the Flame Warden of Eastern King-	X		
	doms, Kalimdor and Outland achievements.			
The Fires of Azeroth	Complete the Flame Keeper of Eastern Kingdoms, Kalimdor and Outland achievements.	X		
Torch Juggler	Juggle 40 torches in 15 seconds in Dalaran.	X		X
Brew of the Month	Join the Brew of the Month club.	11		X
Brew of the Year	Sample 12 beers featured in the Brew of the			X
Brow of the roar	Month club.			11
Direbrewfest	Kill Coren Direbrew.			X
Disturbing the Peace	While wearing 3 pieces of Brewfest clothing, get			X
Distarbing the Feace	completely smashed and dance in Dalaran.			71
Does Your Wolpertinger	Obtain a Wolpertinger pet.			X
Linger?	Obtain a Worpertinger pet.			Λ
Down With The Dark Iron	Defend the Brewfest camp from the Dark Iron			X
	attack and complete the quest, 'This One Time,			
	When I Was Drunk'			
Drunken Stupor	Fall 65 yards without dying while completely			X
	smashed during the Brewfest Holiday.			
Have Keg, Will Travel	Obtain a Brewfest mount, or transform yours into			X
3, 1, 1, 1, 1, 1, 1, 1, 1, 1, 1, 1, 1, 1,	one using Brewfest Hops.			
Strange Brew	Drink the Brewfest beers listed below.			X
Strange Brew	Drink the Brewfest beers listed below.			X
The Brewfest Diet	Eat 8 of the Brewfest foods listed below.			X
Aw, Isn't It Cute?	Obtain one of the Children's Week reward pets.	X		X
Bad Example	Eat the sweets listed below while your orphan is	X		X
1	watching.			
Daily Chores	Complete five daily quests with your orphan out.	X		X
Hail To The King, Baby	Defeat King Ymiron in Utgarde Pinnacle with	X		X
3, 3, 3, 3, 3, 3, 3, 3, 3, 3, 3, 3, 3, 3	your orphan out.			
Home Alone	Use your Hearthstone while your orphan is with	X		X
	you.			
School of Hard Knocks	Take your orphan into the battlegrounds and com-	X		X
	plete the feats listed below.			
Veteran Nanny	Acquire Egbert's Egg, Sleepy Willy, and Elekk			X
J	Training Collar on one character.			
Brutally Dedicated	Win 300 ranked arena matches.	X	X	
Challenger	Earn the Challenger title in an arena season.	X	X	
Duelist	Earn the Duelist title in an arena season.	X	X	
Gladiator	Earn the Gladiator title in an arena season.	X	X	
High Five: 1550	Earn a 1550 personal rating in the 5v5 bracket of	X	X	
3	the arena.			
High Five: 1750	Earn a 1750 personal rating in the 5v5 bracket of	X	X	
	the arena.			
High Five: 2000	Earn a 2000 personal rating in the 5v5 bracket of	X	X	
	the arena.			
High Five: 2200	Earn a 2200 personal rating in the 5v5 bracket of	X	X	
_	the arena.			
Hot Streak	Win ten ranked matches in a row.	X	X	
Hotter Streak	Win ten ranked matches in a row with a personal	X	X	
	rating above 1800.			
Just the Two of Us: 1550	Earn a 1550 personal rating in the 2v2 bracket of	X	X	
	the arena.			
Just the Two of Us: 1750	Earn a 1750 personal rating in the 2v2 bracket of	X	X	
	the arena.			

Title	Description	Achievement	Social	Immersion
Just the Two of Us: 2000	Earn a 2000 personal rating in the 2v2 bracket of the arena.	X	X	
Just the Two of Us: 2200	Earn a 2200 personal rating in the $2v2$ bracket of	X	X	
Last Man Standing	the arena.  Be the sole survivor at the end of a ranked 5v5	X	X	
Mercilessly Dedicated	match. Win 100 ranked arena matches.	X	X	
Rival	Earn the Rival title in an arena season.	X	X	
Step Into The Arena	Win a ranked arena match.	X	X	
The Arena Master	Complete the arena achievements listed below.	X	X	
Three's Company: 1550	Earn a 1550 personal rating in the 3v3 bracket of the arena.	X	X	
Three's Company: 1750	Earn a 1750 personal rating in the 3v3 bracket of the arena.	X	X	
Three's Company: 2000	Earn a 2000 personal rating in the 3v3 bracket of the arena.	X	X	
Three's Company: 2200	Earn a 2200 personal rating in the 3v3 bracket of the arena.	X	X	
Vengefully Dedicated	Win 200 ranked arena matches.	X	X	
World Wide Winner	Win a ranked arena match in Blade's Edge, Nagrand, The Ring of Valor, Dalaran Sewers and the	X	X	
4000 P	Ruins of Lordaeron.	**		
1000 Dungeon & Raid Emblems	Loot 1000 Emblems of Heroism, Valor, Conquest, Triumph or Frost.	X		
2500 Dungeon & Raid Emblems	Loot 2500 Emblems of Heroism, Valor, Conquest, Triumph or Frost.	X		
Champion of the Frozen Wastes	Defeat the dungeon and raid bosses listed below.	X		
Classic Dungeonmaster	Complete the classic dungeon achievements listed below.	X		
Classic Raider	Complete the classic raid achievements listed below.	X		
Earth, Wind & Fire (10 player)	Defeat Archavon the Stone Watcher, Emalon the Storm Watcher, and Koralon the Flame Watcher	X		
/	within 60 seconds of each other in 10-player mode.			
Earth, Wind & Fire (25 player)	Defeat Archavon the Stone Watcher, Emalon the Storm Watcher, and Koralon the Flame Watcher	X		
Glory of the Hero	within 60 seconds of each other in 25-player mode. Complete the Heroic Dungeon achievements listed	X		
Glory of the Icecrown Raider	below.  Complete the 10-player raid achievements listed		X	
(10 player) Glory of the Icecrown Raider	below.  Complete the 25-player raid achievements listed		X	
(25 player)	below.			
Glory of the Raider (10 player)	Complete the 10-player raid achievements listed below.		X	
Glory of the Raider (25 player)	Complete the 25-player raid achievements listed below.		X	
Glory of the Ulduar Raider (10 player)	Complete the 10-player raid achievements listed below.		X	
Glory of the Ulduar Raider (25 player)	Complete the 25-player raid achievements listed below.		X	
Looking For Many	Use the Dungeon Finder tool to finish random heroic dungeons until you have grouped with 50	X		
Looking For More	random players total.  Use the Dungeon Finder tool to finish random	X		
	heroic dungeons until you have grouped with 10 random players total.			
Looking For Multitudes	Use the Dungeon Finder tool to finish random heroic dungeons until you have grouped with 100	X		
	random players total.			

Title	Description	Achievement	Social	Immersion
Northrend Dungeon Hero	Complete the heroic Northrend dungeon achievements listed below.	X		
Northrend Dungeonmaster	Complete the Northrend dungeon achievements listed below.	X		
Outland Dungeon Hero	Complete the heroic Burning Crusade dungeon achievements listed below.	X		
Outland Dungeonmaster	Complete the Burning Crusade dungeon achievements listed below.	X		
Outland Raider	Complete the Burning Crusade raid achievements listed below.	X		
More Skills to Pay the Bills	Obtain 525 skill points in Fishing, First Aid, Cooking, and Archaeology.			X
Professional Artisan	Obtain 300 skill points in a profession.	X		X
Professional Expert	Obtain 225 skill points in a profession.	X		X
Professional Grand Master	Obtain 450 skill points in a profession.	X		X
Professional Illustrious	Obtain 525 skill points in a profession.			X
Grand Master	Obtain 020 simi points in a protossion.			11
Professional Journeyman	Obtain 150 skill points in a profession.	X		
Professional Master	Obtain 375 skill points in a profession.	X		X
	Obtain 450 skill points in Fishing, First Aid, and	X		X
Skills to Pay the Bills  Working Around the Clash	Cooking.	Λ		
Working Around the Clock	Obtain 525 skill points in two primary professions.	v		X
Working Day and Night	Obtain 450 skill points in two primary professions.	X		X
10 Cooking Awards	Obtain 10 Cooking Awards.			X
100 Cooking Awards	Obtain 100 Cooking Awards.			X
25 Cooking Awards	Obtain 25 Cooking Awards.			X
50 Cooking Awards	Obtain 50 Cooking Awards.			X
Artisan Cook	Obtain 300 skill points in cooking.	X		
Captain Rumsey's Lager	Brew up some of Captain Rumsey's Lager.			X
Chef de Cuisine	Learn 160 cooking recipes.			X
Chef de Partie	Learn 75 cooking recipes.			X
Cooking Award	Obtain a Cooking Award.			X
Cooking with Style	Obtain a Chef's Hat.			X
Critter Gitter	Using Critter Bites, coerce 10 critters to be your pet within 3 minutes or less.	X		X
Dinner Impossible	Present a Great Feast in each of the battlegrounds listed below.	X		X
Expert Cook	Obtain 225 skill points in cooking.	X		
Grand Master Cook	Obtain 450 skill points in cooking.	X		
Hail to the Chef	Complete the cooking achievements listed below.	X		X
Hail to the Chef Illustrious Grand Master	Complete the cooking achievements listed below. Obtain 525 skill points in cooking.	X		X X
Cook				
Journeyman Cook	Obtain 150 skill points in cooking.	X		
Kickin' It Up a Notch	Complete each of The Rokk's 4 cooking daily quests listed below.	X		X
Lunch Lady	Learn 25 cooking recipes.			X
Master Cook	Obtain 375 skill points in cooking.	X		
Our Daily Bread	Complete each of the cooking daily quests offered by Katherine Lee in Dalaran.	X		X
Our Daily Bread	Complete each of the cooking daily quests offered by Awilo Lon'gomba in Dalaran.	X		X
Second That Emotion	Eat each one of the 'emotion' foods listed below.	X		X
Short Order Cook	Learn 50 cooking recipes.			X
Sous Chef	Learn 100 cooking recipes.			X
The Cake Is Not A Lie	Bake a Delicious Chocolate Cake.			X
The Northrend Gourmet	Cook 15 of the Northrend recipes listed below.	X		X
The Northrend Gourmet	Cook 30 of the Northrend recipes listed below.	X		X
The Northrend Gourmet	Cook 45 of the Northrend recipes listed below.	X		X
The Outland Gourmet	Cook each of the Outland cooking recipes listed below.			X

Title	Description	Achievement	Social	Immersion
100 Fish	Fish up 100 items.			X
1000 Fish	Fish up 1000 items.			X
25 Fish	Fish up 25 items.			X
250 Fish	Fish up 250 items.			X
50 Fish	Fish up 50 items.			X
500 Fish	Fish up 500 items.			X
A Penny For Your Thoughts	Fish up the copper coins listed below from the			X
	Dalaran fountain.			
Accomplished Angler	Complete the fishing achievements listed below.	X		X
Artisan Fisherman	Obtain 300 skill points in fishing.	X		
Chasing Marcia	Complete each of Marcia Chase's 5 fishing daily	X		X
	quests listed below.			
Deadliest Catch	Fish up Gahz'ranka in Zul'Gurub using the Mud-			X
	skunk Lure.			
Expert Fisherman	Obtain 225 skill points in fishing.	X		
Fish Don't Leave Footprints	Learn the ability to find fish.	X		X
Grand Master Fisherman	Obtain 450 skill points in fishing.	X		
I Smell A Giant Rat	Fish up the Giant Sewer Rat from The Underbelly			X
	in Dalaran.			
Illustrious Grand Master	Obtain 525 skill points in fishing.			X
Fisherman				
Journeyman Fisherman	Obtain 150 skill points in fishing.	X		
Master Angler of Azeroth	Win the Booty Bay fishing contest or the Kalu'ak			$\mathbf{X}$
	Fishing Derby.			
Master Fisherman	Obtain 375 skill points in fishing.	X		
Mr. Pinchy's Magical Craw-	Fish your way to Mr. Pinchy's Magical Crawdad			X
dad Box	Box.			
Northrend Angler	Catch a fish in each of the specific nodes listed			X
	below.			
Old Crafty	Fish up Old Crafty in Orgrimmar.			X
Old Ironjaw	Fish up Old Ironjaw in Ironforge.			X
Old Man Barlowned	Complete each of Old Man Barlo's 5 fishing daily	X		X
	quests listed below.			
One That Didn't Get Away	Catch one of the rare fish in the list below.			X
Outland Angler	Catch a fish in each of the specific nodes listed			X
<u> </u>	below.			
Silver in the City	Fish up the silver coins listed below from the			X
·	Dalaran fountain.			
The Coin Master	Complete the coin fishing achievements listed be-	X		X
	low.			
The Fishing Diplomat	Fish something up in Orgrimmar and Stormwind.	X		X
The Lurker Above	Fish up The Lurker Below in Serpentshrine Cav-	X		X
	ern.			
The Old Gnome and the Sea	Successfully fish from a school.	X		X
The Scavenger	Successfully fish in each of the junk nodes listed			X
	below.			
There's Gold In That There	Fish up the gold coins listed below from the			X
Fountain	Dalaran fountain.			
Turtles All the Way Down	Fish up a Sea Turtle mount from any fishing pool			X
rarvice im one way be un	in Deepholm, Mount Hyjal, Twilight Highlands,			
	Uldum, or Northrend.			
Artisan in First Aid	Obtain 300 skill points in first aid.	X		
Expert in First Aid	Obtain 225 skill points in first aid.	X		
Grand Master in First Aid	Obtain 450 skill points in first aid.	X		
Illustrious Grand Master in	Obtain 525 skill points in first aid.	Λ		X
First Aid	Obtain 920 skin points in inst aid.			Λ
Journeyman in First Aid	Obtain 150 skill points in first aid.	X		
		X		
Master in First Aid Stocking Up	Obtain 375 skill points in first aid.	X		
	Create 500 Heavy Frostweave Bandages.  e 7: Complete listing of WoW achievements with co			

Table 7: Complete listing of WoW achievements with coding, continues to next page  $\,$ 

Title	Description	Achievement	Social	Immersion
Ultimate Triage	Use a Heavy Frostweave Bandage, or any Embersilk Bandage, to heal a player who has less than 5% health.	X	X	
Be Mine!	Eat the eight 'Bag of Candies' heart candies listed below.	X		X
Charming	Create 12 Lovely Charm Bracelets.			X
Dangerous Love	Assist the Steamwheedle Cartel in stopping the	X		X
Eurgerous Zove	sinister Crown Chemical Co. plot.			
Fistful of Love	Use a Handful of Rose Petals on each of the race/class combinations listed below.	X		X
Flirt With Disaster	Get completely smashed, put on your best per-			X
	fume, throw a handful of rose petals on Sraaz and then kiss him. You'll regret it in the morning.			
Flirt With Disaster	Get completely smashed, put on your best per-			X
Tille With Disaster	fume, throw a handful of rose petals on Jeremiah			21
	Payson and then kiss him. You'll regret it in the			
	morning.			
I Pitied The Fool	Pity the Love Fool in the locations specified below.	X		X
Lonely?	Enjoy a Buttermilk Delight with someone in	Λ	X	X
Lonery:	Dalaran at a Romantic Picnic during the Love is		Λ	Λ
	in the Air celebration.			
Lovely Luck Is On Your Side	Open a Lovely Dress Box and receive a Lovely	X		X
Lovery Luck is On Tour Side	Black Dress.	Λ		Λ
My Love is Like a Red, Red	Obtain a Bouquet of Red or Ebon Roses during	X		X
Rose	the Love is in the Air celebration.	71		21
Nation of Adoration	Complete the Lovely Charm Bracelet daily quest	X		X
Tradion of Hadradion	for each Alliance capital.	71		21
Nation of Adoration	Complete the Lovely Charm Bracelet daily quest	X		X
Tradicion of Tradication	for each Horde capital.			
Perma-Peddle	Obtain a permanent Peddlefeet pet by procuring	X		X
	a Truesilver Shafted Arrow.			
Shafted!	Shoot 10 players with the Silver Shafted Arrow.			X
Sweet Tooth	Sample the Love is in the Air candies listed below.	X		X
The Rocket's Pink Glare	Shoot off 10 Love Rockets in 20 seconds or less.	X		X
Tough Love	Defeat the trio of Crown Chemical Co. apothe-	X	X	
	caries in Shadowfang Keep.			
10 Exalted Reputations	Raise 10 reputations to Exalted.	X		X
15 Exalted Reputations	Raise 15 reputations to Exalted.	X		X
20 Exalted Reputations	Raise 20 reputations to Exalted.	X		X
25 Exalted Reputations	Raise 25 reputations to Exalted.	X		X
30 Exalted Reputations	Raise 30 reputations to Exalted.	X		X
35 Exalted Reputations	Raise 35 reputations to Exalted.	X		X
40 Exalted Reputations	Raise 40 reputations to Exalted.	X		X
5 Exalted Reputations	Raise 5 reputations to Exalted.	X		X
Ambassador of the Alliance	Earn Exalted reputation with all six Alliance factions.	X		X
Ambassador of the Horde	Earn Exalted reputation with all six Horde factions.	X		X
Guardian of Cenarius	Earn exalted status with the Cenarion Circle and	X		X
a	Cenarion Expedition.	**		
Somebody Likes Me	Raise a reputation to Exalted.	X		X
The Argent Champion	Earn exalted status with the Argent Dawn and the Argent Crusade.	X		X
The Diplomat	Raise your reputation level from unfriendly to exalted with Timbermaw Hold, Sporeggar and the	X		X
The Diplomet	Kurenai.	v		v
The Diplomat	Raise your reputation level from unfriendly to exalted with Timbermaw Hold, Sporeggar and The Mag'har.	X		X
Explore Arathi Highlands	Explore Arathi Highlands, revealing the covered areas of the world map.			X

Title	Description	Achievement	Social	Immersion
Explore Badlands	Explore Badlands, revealing the covered areas of the world map.			X
Explore Blasted Lands	Explore Blasted Lands, revealing the covered areas of the world map.			X
Explore Burning Steppes	Explore Burning Steppes, revealing the covered areas of the world map.			X
Explore Deadwind Pass	Explore Deadwind Pass, revealing the covered areas of the world map.			X
Explore Dun Morogh	Explore Dun Morogh, revealing the covered areas			X
Explore Duskwood	of the world map.  Explore Duskwood, revealing the covered areas of			X
Explore Eastern Plague-	the world map. Explore Eastern Plaguelands, revealing the cov-			X
lands Explore Elwynn Forest	ered areas of the world map. Explore Elwynn Forest, revealing the covered ar-			X
Explore Eversong Woods	eas of the world map.  Explore Eversong Woods, revealing the covered			X
Explore Ghostlands	areas of the world map.  Explore Ghostlands, revealing the covered areas			X
Explore Hillsbrad Foothills	of the world map. Explore Hillsbrad Foothills, revealing the covered			X
Explore Isle of Quel'Danas	areas of the world map.  Explore Isle of Quel'Danas, revealing the covered			X
Explore Loch Modan	areas of the world map.  Explore Loch Modan, revealing the covered areas			X
Explore Northern Stran-	of the world map.  Explore Northern Stranglethorn, revealing the			X
glethorn Explore Redridge Moun-	covered areas of the world map. Explore Redridge Mountains, revealing the cov-			X
tains Explore Searing Gorge	ered areas of the world map.  Explore Searing Gorge, revealing the covered ar-			X
Explore Silverpine Forest	eas of the world map.  Explore Silverpine Forest, revealing the covered			X
Explore Swamp of Sorrows	areas of the world map.  Explore Swamp of Sorrows, revealing the covered			X
Explore the Cape of Stran-	areas of the world map.  Explore the Cape of Stranglethorn, revealing the			X
glethorn Explore The Hinterlands	covered areas of the world map.  Explore The Hinterlands, revealing the covered			X
Explore Tirisfal Glades	areas of the world map. Explore Tirisfal Glades, revealing the covered ar-			X
Explore Western Plague-	eas of the world map. Explore Western Plaguelands, revealing the cov-			X
lands Explore Westfall	ered areas of the world map. Explore Westfall, revealing the covered areas of			X
Explore Wetlands	the world map. Explore Wetlands, revealing the covered areas of			X
Explore Ashenvale	the world map. Explore Ashenvale, revealing the covered areas of			X
Explore Azshara	the world map. Explore Azshara, revealing the covered areas of			X
Explore Azuremyst Isle	the world map. Explore Azuremyst Isle, revealing the covered ar-			X
Explore Bloodmyst Isle	eas of the world map. Explore Bloodmyst Isle, revealing the covered ar-			X
Explore Darkshore	eas of the world map. Explore Darkshore, revealing the covered areas of			X
Explore Desolace	the world map. Explore Desolace, revealing the covered areas of the world map.			X

Title	Description	Achievement	Social	Immersion
Explore Durotar	Explore Durotar, revealing the covered areas of the world map.			X
Explore Dustwallow Marsh	Explore Dustwallow Marsh, revealing the covered areas of the world map.			X
Explore Felwood	Explore Felwood, revealing the covered areas of the world map.			X
Explore Feralas	Explore Feralas, revealing the covered areas of the world map.			X
Explore Moonglade	Explore Moonglade, revealing the covered areas of the world map.			X
Explore Mulgore	Explore Mulgore, revealing the covered areas of the world map.			X
Explore Northern Barrens	Explore The Barrens, revealing the covered areas of the world map.			X
Explore Silithus	Explore Silithus, revealing the covered areas of the world map.			X
Explore Southern Barrens	Explore The Barrens, revealing the covered areas of the world map.			X
Explore Stonetalon Mountains	Explore Stonetalon Mountains, revealing the covered areas of the world map.			X
Explore Tanaris	Explore Tanaris, revealing the covered areas of the world map.			X
Explore Teldrassil	Explore Teldrassil, revealing the covered areas of the world map.			X
Explore Thousand Needles	Explore Thousand Needles, revealing the covered areas of the world map.			X
Explore Un'Goro Crater	Explore Un'Goro Crater, revealing the covered areas of the world map.			X
Explore Winterspring	Explore Winterspring, revealing the covered areas of the world map.			X
Bloody Rare	Kill all of the extremely rare and hard to find Outland creatures listed below.	X		X
Explore Blade's Edge Mountains	Explore Blade's Edge Mountains, revealing the covered areas of the world map.			X
Explore Hellfire Peninsula	Explore Hellfire Peninsula, revealing the covered areas of the world map.			X
Explore Nagrand	Explore Nagrand, revealing the covered areas of the world map.			X
Explore Netherstorm	Explore Netherstorm, revealing the covered areas of the world map.			X
Explore Shadowmoon Valley	Explore Shadowmoon Valley, revealing the cov-			X
Explore Terokkar Forest	ered areas of the world map.  Explore Terokkar Forest, revealing the covered areas of the world map.			X
Explore Zangarmarsh	Explore Zangarmarsh, revealing the covered areas			X
Medium Rare	of the world map.  Kill one of the extremely rare and hard to find	X		X
Explore Borean Tundra	Outland creatures listed below.  Explore Borean Tundra, revealing the covered ar-			X
Explore Crystalsong Forest	eas of the world map.  Explore Crystalsong Forest, revealing the covered			X
Explore Dragonblight	areas of the world map.  Explore Dragonblight, revealing the covered areas of the world map.			X
Explore Grizzly Hills	of the world map. Explore Grizzly Hills, revealing the covered areas			X
Explore Howling Fjord	of the world map. Explore Howling Fjord, revealing the covered ar-			X
Explore Icecrown	eas of the world map. Explore Icecrown, revealing the covered areas of the world map.			X

Title	Description	Achievement	Social	Immersion
Explore Sholazar Basin	Explore Sholazar Basin, revealing the covered areas of the world map.			X
Explore Storm Peaks	Explore Storm Peaks, revealing the covered areas of the world map.			X
Explore Zul'Drak	Explore Zul'Drak, revealing the covered areas of the world map.			X
Frostbitten	Kill all of the extremely rare and hard to find Northrend creatures listed below.	X		X
Northern Exposure	Kill one of the extremely rare and hard to find Northrend creatures listed below.	X		X
Alterac Grave Robber	Take 50 graveyards in Alterac Valley.	X		
Alterac Valley All-Star	In a single Alterac Valley battle, assault a grave-	X		
	yard, defend a graveyard, assault a tower, defend a tower and slay someone in the Field of Strife.			
Alterac Valley Veteran	Complete 100 victories in Alterac Valley.	X		
Alterac Valley Victory	Win Alterac Valley.	X		
Everything Counts	Win Alterac Valley while your team controls both mines.		X	
Everything Counts	Win Alterac Valley while your team controls both mines.		X	
Frostwolf Howler	Obtain a Frostwolf Howler.	X		
Frostwolf Perfection	Win Alterac Valley without losing a tower or captain. You must also control all of the Alliance's towers.	X		
Hero of the Frostwolf Clan		X		
Hero of the Stormpike Guard	Gain exalted reputation with the Frostwolf Clan. Gain exalted reputation with the Stormpike Guard.	X		
Loyal Defender	In Alterac Valley, kill 50 enemy players in the Hall of the Frostwolf.	X		
Loyal Defender	In Alterac Valley, kill 50 enemy players in the Hall of the Stormpike.	X		
Master of Alterac Valley	Complete the Alterac Valley achievements listed below.	X		
Master of Alterac Valley	Complete the Alterac Valley achievements listed below.	X		
Stormpike Battle Charger	Obtain a Stormpike Battle Charger.	X		
Stormpike Perfection	Win Alterac Valley without losing a tower or cap-	X		
Stormpike i effection	tain. You must also control all of the Horde's towers.	71		
The Alterac Blitz	Win Alterac Valley in 6 minutes.	X		
The Sickly Gazelle	In Alterac Valley, kill an enemy in the Field of Strife before they dismount.	X		
To the Looter Go the Spoils	Loot the Autographed Picture of Foror & Tigule in Alterac Valley.	X		
Tower Defense	Defend 50 towers in Alterac Valley.	X		
Arathi Basin All-Star	Assault and Defend 2 bases in a single Arathi Basin match.	X		
Arathi Basin Assassin	Get five honorable kills at each of the bases in a single Arathi Basin battle.	X		
Arathi Basin Perfection	Win Arathi Basin with a score of 1600 to 0.	X		
Arathi Basin Veteran	Complete 100 victories in Arathi Basin.	X		
Arathi Basin Victory	Win Arathi Basin.	X		
Disgracin' The Basin Knight of Arathor	Assault 3 bases in a single Arathi Basin battle.  Gain exalted reputation with The League of	X X		
I () C (TI): D	Arathor.	37		
Let's Get This Done Master of Arathi Basin	Win Arathi Basin in 6 minutes.  Complete the Arathi Basin achievements listed	X X		
Master of Arathi Basin	below.  Complete the Arathi Basin achievements listed below.	X		

Title	Description	Achievement	Social	Immersion
Me and the Cappin' Makin' it Happen	Take 50 flags in Arathi Basin.	X		
Overly Defensive	Defend 3 bases in a single Arathi Basin battle.	X		
Resilient Victory	Overcome a 500 resource disadvantage in a match of Arathi Basin and claim victory.	X		
Territorial Dominance	Win 10 Arathi Basin matches while controlling all 5 flags.	X		
The Defiler	Gain exalted reputation with The Forsaken Defilers.	X		
To The Rescue!	Come to the defense of a base in Arathi Basin 50 times by recapping the flag.	X		
We Had It All Along *cough*	Win Arathi Basin by 50 points or less.	X		
Bloodthirsty Berserker	Get a killing blow while under the effects of the berserker buff in Eye of the Storm.	X		
Bound for Glory	In a single Eye of the Storm match, capture the flag 3 times without dying.	X		
Eye of the Storm Domination	Win Eye of the Storm 10 times while holding 4 bases.	X		
Eye of the Storm Veteran	Complete 100 victories in Eye of the Storm.	X		
Eye of the Storm Victory	Win Eye of the Storm.	X		
Flurry	Win Eye of the Storm in under 6 minutes.	X		
Master of Eye of the Storm	Complete the Eye of the Storm achievements listed below.	X		
Storm Capper	Personally carry and capture the flag in Eye of the Storm.	X		
Storm Glory	While your team holds 4 of the bases in Eye of the Storm, personally grab the flag and capture it.		X	
Stormtrooper	Kill 5 flag carriers in a single Eye of the Storm battle.	X		
Stormy Assassin	In a single Eye of the Storm battle, get 5 honorable kills at each of the bases.	X		
Take a Chill Pill	In Eye of the Storm, kill a player who is under the effects of the Berserker power-up.	X		
The Perfect Storm	Win Eye of the Storm with a score of 1600 to 0.	X		
Capture the Flag	Personally carry and capture the flag in Warsong Gulch.	X		
Frenzied Defender	Return 5 flags in a single Warsong Gulch battle.	X		
Ironman	In a single Warsong Gulch battle, carry and capture the flag 3 times without dying.	X		
Master of Warsong Gulch	Complete the Warsong Gulch achievements listed below.	X		
Master of Warsong Gulch	Complete the Warsong Gulch achievements listed below.	X		
Not In My House	In a single Warsong Gulch battle, kill 2 flag carriers before they leave the Silverwing Flag Room.	X		
Not In My House	In a single Warsong Gulch battle, kill 2 flag carriers before they leave the Warsong Flag Room.	X		
Not So Fast	In Warsong Gulch, kill a player who is under the effects of the speed power-up.	X		
Persistent Defender	Return 50 flags as a defender in Warsong Gulch.	X		
Quick Cap	Grab the flag and capture it in under 75 seconds.	X		
Quick Cap	Grab the flag and capture it in under 75 seconds.	X		
Save The Day	Kill the enemy who is carrying your flag in the opposing team's flag room while the opposing team's	X		
	flag is at their base, within their control.			
Silverwing Sentinel	Gain exalted reputation with the Silverwing Sentinels.	X		
Supreme Defender	Kill 100 flag carriers in Warsong Gulch.	X		
Supreme Defender	Kill 100 flag carriers in Warsong Gulch.	X		
Warsong Expedience	Win Warsong Gulch in under 7 minutes.	X		

Title	Description	Achievement	Social	Immersion
Warsong Gulch Perfection	Win Warsong Gulch with a score of 3 to 0.	X		
Warsong Gulch Veteran	Complete 100 victories in Warsong Gulch.	$\mathbf{X}$		
Warsong Gulch Victory	Win Warsong Gulch.	X		
Warsong Outrider	Gain exalted reputation with the Warsong Outriders.	X		
Auchenai Crypts	Defeat Exarch Maladaar.	X		
Gruul's Lair	Defeat Gruul the Dragonkiller in Gruul's Lair.	$\mathbf{X}$		
Hellfire Ramparts	Defeat Omor the Unscarred.	X		
Heroic: Auchenai Crypts	Defeat Exarch Maladaar on Heroic Difficulty.	X		
Heroic: Hellfire Ramparts	Defeat the leaders of Hellfire Ramparts on Heroic Difficulty.	X		
Heroic: Magister's Terrace	Defeat Kael'thas Sunstrider on Heroic Difficulty.	X		
Heroic: Mana-Tombs	Defeat Nexus-Prince Shaffar on Heroic Difficulty.	X		
Heroic: Opening of the Dark Portal	Defeat Aeonus on Heroic Difficulty.	X		
Heroic: Sethekk Halls	Defeat Talon King Ikiss on Heroic Difficulty.	X		
Heroic: Shadow Labyrinth	Defeat Murmur on Heroic Difficulty.	X		
Heroic: The Arcatraz	Defeat Harbinger Skyriss on Heroic Difficulty.	X		
Heroic: The Blood Furnace	Defeat Keli'dan the Breaker on Heroic Difficulty.	X		
Heroic: The Botanica	Defeat Warp Splinter on Heroic Difficulty.	X		
Heroic: The Escape From Durnholde	Defeat Epoch Hunter on Heroic Difficulty.	X		
Heroic: The Mechanar	Defeat Pathaleon the Calculator on Heroic Difficulty.	X		
Heroic: The Shattered Halls	Defeat Warchief Kargath Bladefist on Heroic Difficulty.	X		
Heroic: The Slave Pens	Defeat Quagmirran on Heroic Difficulty.	X		
Heroic: The Steamvault	Defeat Warlord Kalithresh on Heroic Difficulty.	X		
Heroic: Underbog	Defeat The Black Stalker on Heroic Difficulty.	X		
Karazhan	Defeat Prince Malchezaar in Karazhan.	X		
Magister's Terrace	Defeat Kael'thas Sunstrider.	X		
Magtheridon's Lair	Defeat Magtheridon in Magtheridon's Lair.	X		
Mana-Tombs	Defeat Nexus-Prince Shaffar.	X		
Opening of the Dark Portal	Defeat Aeonus.	X		
Serpentshrine Cavern	Defeat Lady Vashj in Serpentshrine Cavern.	X		
Sethekk Halls	Defeat Talon King Ikiss.	$\mathbf{X}$		
Shadow Labyrinth	Defeat Murmur.	X		
Sunwell Plateau	Defeat Kil'jaeden in Sunwell Plateau.	$\mathbf{X}$		
Tempest Keep	Defeat Kael'thas Sunstrider in Tempest Keep.	X		
The Arcatraz	Defeat Harbinger Skyriss.	X		
The Battle for Mount Hyjal	Defeat Archimonde in The Battle for Mount Hy- jal.	X		
The Black Temple	Defeat Illidan Stormrage in The Black Temple.	X		
The Blood Furnace	Defeat Keli'dan the Breaker.	X		
The Botanica The Escape From Durn-	Defeat Warp Splinter. Defeat Epoch Hunter.	X X		
holde The Mechanar	Defeat Pathaleon the Calculator.	X		
The Shattered Halls	Defeat Warchief Kargath Bladefist.	X		
The Slave Pens	Defeat Quagmirran.	X		
The Steamvault	Defeat Warlord Kalithresh.	X		
Underbog	Defeat The Black Stalker.	X		
Zul'Aman	Defeat Zul'jin in the Zul'Aman raid.	X	X	
A Void Dance	Defeat Zuramat the Obliterator in The Violet Hold on Heroic Difficulty without killing any void	X		
Abuse the Ooze	sentries.	X		
Abuse the Ooze	Defeat Sjonnir the Ironshaper in the Halls of Stone on Heroic Difficulty and kill 5 Iron Sludges during the encounter.	Λ		
Ahn'kahet: The Old Kingdom	Defeat the bosses in Ahn'kahet: The Old Kingdom.	X		

Title	Description	Achievement	Social	Immersion
Amber Void	Defeat Ley-Guardian Eregos in The Oculus on Heroic Difficulty without anyone in your party us-		X	
Argent Confessor	ing an Amber Drake. On separate visits to the Trial of the Champion, get credit for defeating Argent Confessor Paletress after suppressing five different memories of the past on Hamin Difficulty.	X		
Azjol-Nerub	past on Heroic Difficulty.  Defeat the bosses in Azjol-Nerub.	X		
Better Off Dred	Engage King Dred in Drak'Tharon Keep on Heroic Difficulty and slay 6 Drakkari Gutrippers or Drakkari Scytheclaw during his defeat.	X		
Brann Spankin' New	Defeat the Tribunal of Ages encounter in the Halls of Stone on Heroic Difficulty without allowing Brann Bronzebeard to take any damage.	X		
Chaos Theory	Defeat Anomalus in The Nexus on Heroic Diffi- culty without destroying any Chaotic Rifts.	X		
Consumption Junction	Defeat Trollgore in Drak'Tharon Keep on Heroic Difficulty before Consume reaches ten stacks.	X		
Defenseless	Defeat Cyanigosa in The Violet Hold without using Defense Control Crystals and with Prison Seal Integrity at 100% while in Heroic Difficulty.	X		
Dehydration	Defeat Ichoron in the Violet Hold on Heroic Difficulty without allowing any Ichor Globules to merge.	X		
Doesn't Go to Eleven	Defeat Forgemaster Garfrost in The Pit of Saron on Heroic Difficulty before any player gets 11 stacks of Permafrost.	X		
Don't Look Up	Clear the hallway before Scourgelord Tyrannus in The Pit of Saron on Heroic Difficulty without any- one taking icicle damage on the first try.	X		
Drak'Tharon Keep Emerald Void	Defeat the bosses in Drak'Tharon Keep. Defeat Ley-Guardian Eregos in The Oculus on Heroic Difficulty without anyone in your party using an Emerald Drake.	X	X	
Experienced Drake Rider	On three different visits to The Oculus, get credit for defeating Ley-Guardian Eregos while riding an Amber, Emerald, and Ruby drake on Heroic Dif- ficulty.			X
Good Grief	Defeat the Maiden of Grief in the Halls of Stone on Heroic Difficulty in 1 minute or less.	X		
Gotta Go!	Defeat Anub'arak in Azjol-Nerub on Heroic Difficulty in 4 minutes or less.	X		
Gundrak	Defeat the bosses in Gundrak.	X		
Hadronox Denied	Defeat Hadronox in Azjol-Nerub on Heroic Diffi- culty before he webs the top doors and prevents more creatures from spawning.	X		
Halls of Lightning	Defeat the bosses in Halls of Lightning.	X		
Halls of Stone	Defeat the boss encounters in Halls of Stone.	X		
Heroic: Ahn'kahet: The Old Kingdom	Defeat the Ahn'kahet: The Old Kingdom bosses on Heroic Difficulty.	X		
Heroic: Azjol-Nerub	Defeat the Azjol-Nerub bosses on Heroic Difficulty.	X		
Heroic: Drak'Tharon Keep	Defeat the Drak'Tharon Keep bosses on Heroic Difficulty.	X		
Heroic: Gundrak Heroic: Halls of Lightning	Defeat the Gundrak bosses on Heroic Difficulty. Defeat the Halls of Lightning bosses on Heroic Dif-	X X		
Heroic: Halls of Stone	ficulty.  Defeat the boss encounters in the Halls of Stone on Harris Difficulty.	X		
Heroic: The Culling of Stratholme	on Heroic Difficulty.  Defeat the Caverns of Time: Stratholme bosses on Heroic Difficulty.	X		

Title	Description	Achievement	Social	Immersion
Heroic: The Forge of Souls	Defeat the bosses in The Forge of Souls on Heroic Difficulty	X		
Heroic: The Halls of Reflection	Defeat the bosses in The Halls of Reflection on Heroic Difficulty.	X		
Heroic: The Nexus	Defeat The Nexus bosses on Heroic Difficulty.	X		
Heroic: The Oculus	Defeat The Oculus bosses on Heroic Difficulty.	X		
Heroic: The Octions Heroic: The Pit of Saron	Defeat the bosses in The Pit of Saron on Heroic	X		
	Difficulty.			
Heroic: The Violet Hold	Defeat Cyanigosa in The Violet Hold on Heroic Difficulty.	X		
Heroic: Trial of the Champion	Defeat the bosses in the Trial of the Champion on Heroic Difficulty.	X		
Heroic: Trial of the Champion	Defeat the bosses in the Trial of the Champion on Heroic Difficulty.	X		
Heroic: Utgarde Keep	Defeat the Utgarde Keep bosses on Heroic Diffi-	X		
Heroic: Utgarde Pinnacle	culty.  Defeat the Utgarde Pinnacle bosses on Heroic Dif-	X		
I've Had Worse	ficulty.  Defeat the Black Knight in the Trial of the Cham-	X		
	pion on Heroic Difficulty without any player in the group being hit by a ghoul explosion.			
Intense Cold	Defeat Keristrasza in The Nexus on Heroic Diffi- culty without allowing Intense Cold to reach more	X		
	than two stacks.			
King's Bane	Defeat King Ymiron in Utgarde Pinnacle on	X		
ring 5 Dane	Heroic Difficulty without anyone in the party trig-	71		
	gering Bane.			
Less-rabi	Defeat Moorabi in Gundrak on Heroic Difficulty	X		
Less rasi	while preventing him from transforming into a	71		
	mammoth at any point during the encounter.			
Lightning Struck	Defeat General Bjarngrim in the Halls of Light-	X		
Dignoming Sordex	ning on Heroic Difficulty while he has a Tempo-	71		
	rary Electrical Charge.			
Lockdown!	Defeat Xevozz, Lavanthor, Ichoron, Zuramat the	X		
Lockdown.	Obliterator, Erekem, and Moragg in The Violet	71		
	Hold on Heroic Difficulty.			
Lodi Dodi We Loves the	Defeat Skadi the Ruthless in Utgarde Pinnacle on	X		
Skadi	Heroic Difficulty within 3 minutes of starting the	Λ		
Skaui	gauntlet event.			
Make It Count	Defeat Ley-Guardian Eregos in The Oculus on		X	
Wake It Count	Heroic Difficulty within 20 minutes of Drakos the		11	
	Interrogator's death.			
My Girl Loves to Skadi All	Defeat Skadi the Ruthless in Utgarde Pinnacle on	X		
the Time	Heroic Difficulty after having killed Grauf from	Λ		
the Time	100% to dead in a single pass.			
Oh Novos!	Defeat Novos the Summoner in Drak'Tharon	X		
On Novos:	Keep on Heroic Difficulty without allowing any	Λ		
	undead minions to reach the floor.			
On The Rocks	Defeat Prince Keleseth in Utgarde Keep on Heroic	X		
On The Rocks	Difficulty without shattering any Frost Tombs.	Λ		
Respect Your Elders	Defeat Elder Nadox in Ahn'kahet on Heroic Diffi-	X		
Respect Tour Elders	culty without killing any Ahn'kahar Guardians.	Λ		
Ruby Void	Defeat Ley-Guardian Eregos in The Oculus on		X	
Tuby Void			Λ	
	Heroic Difficulty without anyone in your party using a Ruby Drake.			
Share The Love	Defeat Gal'darah in Gundrak on Heroic Difficulty	X		
Share the rove	and have 5 unique party members get impaled	Λ		
Shatter Resistant	throughout the fight.  Defeat Volkhan in the Halls of Lightning on Heroic	X		
Manner Mesistally	Difficulty without allowing him to shatter more	Λ		
	than 4 Brittle Golems.			
	than 4 Diffule Golellis.			

Title	Description	Achievement	Social	Immersion
Snakes. Why'd It Have To Be Snakes?	Defeat Slad'ran in Gundrak on Heroic Difficulty without getting snake wrapped.	X		
Soul Power	Defeat Bronjahm in The Forge of Souls on Heroic	X		
Soul Tower	Difficulty with at least 4 Corrupted Soul Frag-			
	ments alive.			
Split Personality	Defeat Grand Magus Telestra in The Nexus on	X		
·	Heroic Difficulty after having killed her images			
	within 5 seconds of each other during both splits.			
The Culling of Stratholme	Defeat the bosses in Caverns of Time: Stratholme.	X		
The Culling of Time	Defeat the Infinite Corruptor in The Culling of	X		
	Stratholme on Heroic Difficulty.			
The Faceroller	Defeat Eadric the Pure in the Trial of the Cham-	X		
m, p, 4.0.1	pion with his own hammer on Heroic Difficulty.			
The Forge of Souls	Defeat the bosses in The Forge of Souls	X		
The Halls of Reflection	Defeat the bosses in The Halls of Reflection.	X		
The Incredible Hulk	Force Svala Sorrowgrave to kill a Scourge Hulk on	X		
(D) N	Heroic Difficulty in Utgarde Pinnacle.	v		
The Nexus	Defeat the bosses in The Nexus.	X		
The Oculus	Defeat the bosses in The Oculus.	X		
The Pit of Saron The Violet Hold	Defeat Cyanizaga in The Violet Hold	$egin{array}{c} X \ X \end{array}$		
Three Faced	Defeat Cyanigosa in The Violet Hold. Defeat the Devourer of Souls in The Forge of Souls	X		
Timee Paced	on Heroic Difficulty without him successfully cast-	Λ		
	ing Phantom Blast.			
Timely Death	Defeat Loken in the Halls of Lightning on Heroic	X		
Timely Death	Difficulty in 2 minutes or less.	21.		
Trial of the Champion	Defeat the bosses in the Trial of the Champion.	X		
Trial of the Champion	Defeat the bosses in the Trial of the Champion.	X		
Utgarde Keep	Defeat the bosses in Utgarde Keep.	X		
Utgarde Pinnacle	Defeat the bosses in Utgarde Pinnacle.	X		
Volazj's Quick Demise	Defeat Herald Volazj in Ahn'kahet on Heroic Dif-	X		
3	ficulty in 2 minutes or less.			
Volunteer Work	Defeat Jedoga Shadowseeker in Ahn'kahet on	X		
	Heroic Difficulty without killing any Twilight Vol-			
	unteers.			
Watch Him Die	Defeat Krik'thir the Gatewatcher in Azjol-Nerub	X		
	on Heroic Difficulty while Watcher Gashra,			
	Watcher Narji, and Watcher Silthik are still alive.			
We're Not Retreating; We're	Escape from the Lich King in The Halls of Reflec-	X		
Advancing in a Different Di-	tion on Heroic Difficulty in under 6 minutes.			
rection.		37		
What the Eck?	Defeat Gal'darah in Gundrak on Heroic Difficulty	X		
Zombiefest!	while under the effects of Eck Residue. Kill 100 Risen Zombies in 1 minute in The Culling	X		
Zombieiest:		Λ		
Blackfathom Deeps	of Stratholme on Heroic Difficulty. Defeat Aku'mai.	X		
Blackrock Depths	Defeat Emperor Dagran Thaurissan.	X		
Blackwing Lair	Defeat Nefarian.	X		
Deadmines	Defeat 'Captain' Cookie.	X		
Gnomeregan	Defeat Mekgineer Thermaplugg.	X		
King of Dire Maul	Defeat each wing of Dire Maul.	X		
Leeeeeeeeeeroy!	Kill 50 rookery whelps within 15 seconds.	X		
Lower Blackrock Spire	Defeat Overlord Wyrmthalak.	X		
Maraudon	Defeat Princess Theradras.	X		
Molten Core	Defeat Ragnaros.	X		
Ragefire Chasm	Defeat Taragaman the Hungerer.	X		
Razorfen Downs	Defeat Amnennar the Coldbringer.	X		
Razorfen Kraul	Defeat Charlga Razorflank.	X		
Ruins of Ahn'Qiraj	Defeat Ossirian the Unscarred.	X		
Scarlet Monastery	Defeat the Scarlet Crusade within the Scarlet	X		
	Monastery.			

Title	Description	Achievement	Social	Immersion
Scholomance	Defeat the leaders of Scholomance.	X		
Shadowfang Keep	Defeat Lord Godfrey.	X		
Stormwind Stockade	Defeat Hogger.	X		
Stratholme	Defeat the evil masterminds inhabiting	X		
Sunken Temple	Stratholme. Defeat Shade of Eranikus.	X		
		X		
Temple of Ahn'Qiraj Uldaman	Defeat C'Thun. Defeat Archaedas.	X		
Upper Blackrock Spire	Defeat General Drakkisath.	X		
Wailing Caverns	Defeat Mutanus the Devourer.	X		
Zul'Farrak	Defeat Chief Ukorz Sandscalp.	X	37	
Zul'Gurub	Defeat Hakkar.	X	X	
Arathi Highlands Quests	Complete 18 quests in Arathi Highlands.	X		
Badlands Quests	Complete 35 quests in Badlands.	X		
Blasted Lands Quests	Complete 35 quests in Blasted Lands.	X		
Burning Steppes Quests	Complete 40 quests in Burning Steppes.	X		
Cape of Stranglethorn Quests	Complete 60 quests in the Cape of Stranglethorn.	X		
Duskwood Quests	Complete 45 quests in Duskwood.	X		
Eastern Plaguelands Quests	Complete 70 quests in Eastern Plaguelands.	X		
Ghostlands Quests	Complete 50 quests in Ghostlands.	X		
Hillsbrad Foothills Quests	Complete 50 quests in Hillsbrad Foothills.	X		
Hinterlands Quests	Complete 30 quests in the Hinterlands.	X		
Loch Modan Quests	Complete 45 quests in Loch Modan.	X		
Loremaster of Eastern King-	Complete the Eastern Kingdoms quest achieve-	X		
doms Loremaster of Eastern King-	ments listed below.  Complete the Eastern Kingdoms quest achieve-	X		
doms Northern Stranglethorn	ments listed below. Complete 50 quests in Northern Stranglethorn.	X		
Quests				
Redridge Mountains Quests	Complete 40 quests in Redridge Mountains.	X		
Searing Gorge Quests	Complete 35 quests in Searing Gorge.	X		
Silverpine Forest Quests	Complete 55 quests in Silverpine Forest.	X		
Swamp of Sorrows Quests	Complete 25 quests in Swamp of Sorrows.	X		
The Green Hills of Stranglethorn	Complete all of Hemet Nesingwary quests in Stranglethorn Vale up to and including Big Game Hunter.	X		
Western Plaguelands Quests	Complete 45 quests in Western Plaguelands.	X		
Westfall Quests	Complete 35 quests in Western 1 laguerands.	X		
Wetlands Quests	Complete 40 quests in Westlands.	X		
Blade's Edge Bomberman	Complete the Bomb Them Again! quest in under	X		
	2 minutes 15 seconds while not in a group.			
Bombs Away	Complete the Fires Over Skettis quest in under 2 minutes 15 seconds while not in a group.	X		
Hills Like White Elekk	Complete all of Hemet Nesingwary quests in Nagrand up to and including The Ultimate Bloodsport.	X		
Into the Nether	Complete 120 quests in Netherstorm.	X		
Loremaster of Outland	Complete the Outland quest achievements listed below.	X		
Loremaster of Outland	Complete the Outland quest achievements listed below.	X		
Mysteries of the Marsh	Complete 52 quests in Zangarmarsh.	X		
Nagrand Slam	Complete 75 quests in Nagrand.	X		
Nagrand Slam	Complete 85 quests in Nagrand.	X		
On the Blade's Edge	Complete 86 quests in Blade's Edge Mountains.	X		
Shadow of the Betrayer	Complete 90 quests in Shadowmoon Valley.	X		
Terror of Terokkar	Complete 63 quests in Terokkar Forest.	X		
Terror of Terokkar	Complete 68 quests in Terokkar Forest.	X		
To Hellfire and Back	Complete 76 quests in Hellfire Peninsula.	X		
To Hellfire and Back	Complete 86 quests in Hellfire Peninsula.	X		

Title	Description	Achievement	Social	Immersion
D.E.H.T.A's Little P.I.T.A.	Uphold D.E.H.T.A's beliefs by completing all of the quests up to and including the Assassination of Harold Lane.	X		
Fo' Grizzle My Shizzle	Complete 85 quests in Grizzly Hills.	X		
Fo' Grizzle My Shizzle	Complete 75 quests in Grizzly Hills.	X		
Guru of Drakuru	Complete the main storyline quests involving Drakuru listed below.	X		
Honorary Frenzyheart	Complete the 8 daily quests for the Frenzyheart listed below.	X		
I've Toured the Fjord	Complete 130 quests in Howling Fjord.	X		
I've Toured the Fjord	Complete 105 quests in Howling Fjord.	X		
Icecrown: The Final Goal	Complete 140 quests in Icecrown.	X		
Into the Basin	Complete 75 quests in Sholazar Basin.	X		
Loremaster of Northrend	Complete the Northrend quest achievements listed below.	X		
Loremaster of Northrend	Complete the Northrend quest achievements listed below.	X		
Might of Dragonblight	Complete 115 quests in Dragonblight.	X		
Might of Dragonblight	Complete 130 quests in Dragonblight.	X		
Mine Sweeper	Get caught in 10 consecutive land mine explosions in the Sparksocket Minefield without landing.	X		X
Nothing Boring About Borean	Complete 130 quests in Borean Tundra.	X		
Nothing Boring About Borean	Complete 150 quests in Borean Tundra.	X		
Rapid Defense	Complete the Defending Wyrmrest Temple quest in under 3 minutes while not in a group.	X		
Savior of the Oracles	Complete the 8 daily quests for the Oracles listed below.	X		
The Empire of Zul'Drak	Complete 100 quests in Zul'Drak.	X		
The Snows of Northrend	Complete all of Hemet Nesingwary quests in Northrend up to and including Post-partum Aggression.	X		
The Summit of Storm Peaks	Complete 100 quests in Storm Peaks.	X		
Veteran of the Wrathgate	Complete the Dragonblight quests leading up to and including the Return to Angrathar.	X		
Brood of Nozdormu	Earn exalted status with the Brood of Nozdormu.	X		X
Hero of the Zandalar Tribe	Earn exalted status with the Zandalar Tribe.	X		X
Hydraxian Waterlords	Earn exalted status with the Hydraxian Waterlords.	X		X
The Argent Dawn	Earn exalted status with the Argent Dawn.	X		X
They Love Me In That Tunnel	Earn exalted status with Timbermaw Hold.	X		X
A Quest a Day Keeps the Ogres at Bay	Earn exalted status within Ogri'la.	X		X
Cenarion War Hippogryph	Obtain the Cenarion War Hippogryph from the Cenarion Expedition in Zangarmarsh.	X		X
Chief Exalted Officer	Earn exalted status with The Consortium.	X		X
Flying High Over Skettis	Earn exalted status within the Sha'tari Skyguard.	X		X
Mag'har of Draenor	Earn exalted status with The Mag'har.	X		X
Oh My, Kurenai	Earn exalted status with the Kurenai.	X		X
On Wings of Nether	Earn exalted status with Netherwing.	X		X
Shattrath Divided	Earn exalted status with The Scryers or The Aldor.	X		X
Skyshattered	Defeat Captain Skyshatter in the Dragonmaw race on Netherwing Ledge.	X		X
Sworn to the Deathsworn	Earn exalted status with the Ashtongue Deathsworn.	X		X
The Burning Crusader	Raise all of The Burning Crusade dungeon reputations to exalted.	X		X

Title	Description	Achievement	Social	Immersion
The Burning Crusader	Raise all of The Burning Crusade dungeon reputations to exalted.	X		X
The Czar of Sporeggar	Earn exalted status with Sporeggar.	X		X
The Scale of the Sands	Earn exalted status with The Scale of the Sands.	X		$\mathbf{X}$
The Violet Eye	Earn exalted status with The Violet Eye.			X
You're So Offensive	Earn exalted status with the Shattered Sun Offensive.	X		X
Frenzyheart Tribe	Earn exalted status with the Frenzyheart Tribe.	X		X
Grand Ice Mammoth	Obtain a Grand Ice Mammoth.			X
Ice Mammoth	Obtain an Ice Mammoth.			X
Knights of the Ebon Blade	Earn exalted status with the Knights of the Ebon Blade.	X		X
Mercenary of Sholazar	Earn exalted status with the The Oracles and the Frenzyheart Tribe.	X		X
Northrend Vanguard	Gain exalted reputation with the Argent Crusade, Wyrmrest Accord, Kirin Tor and Knights of the Ebon Blade.	X		X
The Argent Crusade	Earn exalted status with the Argent Crusade.	X		X
The Ashen Verdict	Earn exalted status with the Ashen Verdict.	X		X
The Kirin Tor	Earn exalted status with The Kirin Tor.	X		X
The Oracles	Earn exalted status with the The Oracles.	X		X
The Winds of the North	Gain exalted reputation with the Horde Expedition.	X		X
The Winds of the North	Gain exalted reputation with the Alliance Vanguard.	X		X
The Wyrmrest Accord	Earn exalted status with The Wyrmrest Accord.	X		X
Tuskarrmageddon	Earn exalted status with The Kalu'ak.	X		X
Ancient Courtyard Protector	Kill 100 players in the Courtyard of the Ancients.	X		
Ancient Protector	Kill 10 players in the Courtyard of the Ancients in a single battle.	X		
Artillery Expert	Destroy 5 vehicles using a turret in a single battle.	X		
Artillery Veteran	Destroy 100 vehicles using a turret.	X		
Defense of the Ancients	Defend the beach without losing any walls.	X		
Defense of the Ancients	Defend the beach without losing any walls.	X		
Drop It Now!	Kill 5 players carrying seaforium in a single battle.	X		
Drop It!	Kill 100 players carrying seaforium.	X		
Explosives Expert	Plant 5 Seaforium charges which successfully damage a wall in a single battle.			X
Master of Strand of the Ancients	Complete the Strand of the Ancients achievements listed below.	X		
Master of Strand of the Ancients	Complete the Strand of the Ancients achievements listed below.	X		
Not Even a Scratch	Win a Strand of the Ancients battle without losing any siege vehicles.	X		
Not Even a Scratch	Win a Strand of the Ancients battle without losing any siege vehicles.	X		
Steady Hands	Disarm 2 seaforium charges in a single battle.	X		
Storm the Beach	Capture the Titan Relic in under four minutes.	X		
Strand of the Ancients Vet-	Complete 100 victories in Strand of the Ancients.	X		
eran	r or marketing.			
Strand of the Ancients Victory	Win Strand of the Ancients.	X		
The Dapper Sapper	Plant 100 Seaforium charges which successfully damage a wall.			X
100 Stone Keeper's Shards	Loot 100 Stone Keeper's Shards.	X		
1000 Stone Keeper's Shards 1000 Stone Keeper's Shards	Loot 100 Stone Keeper's Shards. Loot 1000 Stone Keeper's Shards.	X		
250 Stone Keeper's Shards	Loot 250 Stone Keeper's Shards.	X		
50 Stone Keeper's Shards	Loot 50 Stone Keeper's Shards.	X		
500 Stone Keeper's Shards	Loot 500 Stone Keeper's Shards.	X		

Title	Description	Achievement	Social	Immersion
Archavon the Stone Watcher (10 player)	Defeat Archavon the Stone Watcher in 10 player mode.		X	
Archavon the Stone Watcher	Defeat Archavon the Stone Watcher in 25 player		X	
(25 player)	mode.			v
Black War Mammoth	Obtain a Black War Mammoth.	v		X
Destruction Derby	Destroy each of the vehicles listed below.	X		
Destruction Derby	Destroy each of the vehicles listed below.	X		
Didn't Stand a Chance	Kill 20 mounted players using a tower cannon.	X	v	
Emalon the Storm Watcher	Defeat Emalon the Storm Watcher in 10 player		X	
(10 player) Emalon the Storm Watcher	mode.  Defeat Emalon the Storm Watcher in 25 player		X	
(25 player)	mode.		Λ	
Koralon the Flame Watcher	Defeat Koralon the Flame Watcher in 10 player		X	
(10 player)	mode.		71	
Koralon the Flame Watcher	Defeat Koralon the Flame Watcher in 25 player		X	
(25 player)	mode.		71	
Leaning Tower	Destroy a tower in Wintergrasp.	X		
Master of Wintergrasp	Complete the Wintergrasp achievements listed be-	X		
waster or wintergrasp	low.	Λ		
Master of Wintergrasp	Complete the Wintergrasp achievements listed below.	X		
Toravon the Ice Watcher (10	Defeat Toravon the Ice Watcher in 10 player		X	
player)	mode.		Λ	
Toravon the Ice Watcher (25	Defeat Toravon the Ice Watcher in 25 player		X	
player)	mode.		Λ	
Vehicular Gnomeslaughter		X		
venicular Ghomeslaughter	Kill 100 players in Wintergrasp using a vehicle or a cannon.	Λ		
Wintergrasp Ranger	Kill 10 players in each of the Wintergrasp areas listed below.	X		
Wintergrasp Veteran	Win 100 battles for Wintergrasp.	X		
Wintergrasp Victory	Win the battle for Wintergrasp.	X		
Within Our Grasp	Attack Wintergrasp and succeed in 10 minutes or	X		
Within Our Grasp	less.	Λ		
A Poke in the Eye (10	Defeat Malygos with fewer than 9 in 10-player		X	
player)	mode.		71	
A Poke in the Eye (25)	Defeat Malygos with fewer than 21 in 25-player		X	
player)	mode.		71	
A Quick Shave (10 player)	Defeat Razorscale without allowing her to fly into		X	
11 Quick Shave (10 player)	the air more than once in 10-player mode.		71	
A Quick Shave (25 player)	Defeat Razorscale without allowing her to fly into		X	
11 Quick Shave (25 player)	the air more than once in 25-player mode.		71	
A Tribute to Dedicated In-	Meet the criteria for A Tribute to Insanity with-	X	X	
sanity	out any raid member having used an item only	Λ	Λ	
Samey	obtainable from 25-player Coliseum, or any more			
	powerful item.			
A Tribute to Insenity (10	In the Trial of the Grand Crusader, reach a Trib-	X	X	
A Tribute to Insanity (10	ute Chest with 50 attempts remaining in 10-player	Λ	Λ	
player)				
A Tribute to Incenity (25	mode.	v	v	
A Tribute to Insanity (25	In the Trial of the Grand Crusader, reach a Tributa Chart with 50 attempts remaining in 25 places	X	X	
player)	ute Chest with 50 attempts remaining in 25-player			
A Thillian to Mod Chill (10	mode.	v	v	
A Tribute to Mad Skill (10	In the Trial of the Grand Crusader, reach a Trib-	X	X	
player)	ute Chest with at least 45 attempts remaining in			
A (D) 1 4 4 3 5 3 (3 93 40 7	10-player mode.	37	37	
A Tribute to Mad Skill (25	In the Trial of the Grand Crusader, reach a Trib-	X	X	
player)	ute Chest with at least 45 attempts remaining in			
A	25-player mode.	**	**	
A Tribute to Skill (10	In the Trial of the Grand Crusader, reach a Trib-	X	X	
player)	ute Chest with at least 25 attempts remaining in			
	10-player mode.			

Title	Description	Achievement	Social	Immersion
A Tribute to Skill (25 player)	In the Trial of the Grand Crusader, reach a Tribute Chest with at least 25 attempts remaining in 25-player mode.	X	X	
All You Can Eat (10 player)	Defeat Sindragosa in 10-player mode without any member of your raid receiving more than 5 stacks of Mystic Buffet.	X	X	
All You Can Eat (25 player)	Defeat Sindragosa in 25-player mode without any member of your raid receiving more than 5 stacks of Mystic Buffet.	X	X	
Alone in the Darkness (10 player)	Defeat Yogg-Saron without the assistance of any Keepers in 10-player mode.		X	
Alone in the Darkness (25 player)	Defeat Yogg-Saron without the assistance of any Keepers in 25-player mode.		X	
And They Would All Go Down Together (10 player)	Defeat the 4 Horsemen in Naxxramas, ensuring that they all die within 15 seconds of each other in 10-player mode.		X	
And They Would All Go Down Together (25 player)	Defeat the 4 Horsemen in Naxxramas, ensuring that they all die within 15 seconds of each other in 25-player mode.		X	
Arachnophobia (10 player)	Defeat Maexxna in Naxxramas within 20 minutes of Anub'Rekhan's death in 10-player mode.		X	
Arachnophobia (25 player)	Kill Maexxna in Naxxramas within 20 minutes of Anub'Rekhan's death in 25-player mode.		X	
Bane of the Fallen King	Defeat the Lich King in Icecrown Citadel in 10-player Heroic mode.	X	X	
Been Waiting a Long Time for This (10 player)	Allow Necrotic Plague to stack to 30 before defeating the Lich King in 10-player mode.	X	X	X
Been Waiting a Long Time for This (25 player)	Allow Necrotic Plague to stack to 30 before defeating the Lich King in 25-player mode.	X	X	X
Besting the Black Dragon-flight (10 player)	Defeat Sartharion the Onyx Guardian in 10-player mode.		X	
Besting the Black Dragon-flight (25 player)	Defeat Sartharion the Onyx Guardian in 25-player mode.		X	
Boned (10 player)	Defeat Lord Marrowgar without any raid member remaining impaled for more than 8 seconds in 10-player mode.	X	X	
Boned (25 player)	Defeat Lord Marrowgar without any raid member remaining impaled for more than 8 seconds in 25-player mode.	X	X	
But I'm On Your Side (10 player)	Defeat the Assembly of Iron while under the effect of an Iron Boot Flask in 10-player mode.		X	
But I'm On Your Side (25 player)	Defeat the Assembly of Iron while under the effect of an Iron Boot Flask in 25-player mode.		X	
Call of the Crusade (10 player)	Defeat every boss in the Trial of the Crusader in 10-player mode.		X	
Call of the Crusade (25 player)	Defeat every boss in the Trial of the Crusader in 25-player mode.		X	
Call of the Grand Crusade (10 player)	Defeat every boss in the Trial of the Grand Crusader in 10-player Heroic mode.		X	
Call of the Grand Crusade (25 player)	Defeat every boss in the Trial of the Grand Crusader in 25-player Heroic mode.		X	
Can't Do That While Stunned (10 player)	Defeat the Assembly of Iron without allowing Stormcaller Brundir to damage anyone with Chain Lightning or Lightning Whirl in 10-player mode.		X	
Can't Do That While Stunned (25 player)	Defeat the Assembly of Iron without allowing Stormcaller Brundir to damage anyone with Chain Lightning or Lightning Whirl in 25-player mode.		X	

Title	Description	Achievement	Social	Immersion
Champion of Ulduar	Defeat each boss in Ulduar in 10-player mode without allowing any raid member to die to that boss at any point during that raid lockout period.	X	X	
Cheese the Freeze (10 player)	Defeat Hodir without any raid member being hit by Flash Freeze in 10-player mode.		X	
Cheese the Freeze (25 player)	Defeat Hodir without any raid member being hit by Flash Freeze in 25-player mode.		X	
Con-speed-atory (10 player)	Defeat Freya within 20 minutes of the first creature you kill in the Conservatory of Life in 10-player mode.		X	
Con-speed-atory (25 player)	Defeat Freya within 20 minutes of the first creature you kill in the Conservatory of Life in 25-player mode.		X	
Conqueror of Ulduar	Defeat each boss in Ulduar in 25-player mode without allowing any raid member to die to that	X	X	
Crazy Cat Lady (10 player)	boss at any point during that raid lockout period. Defeat Auriaya without destroying her Sanctum Sentries in 10-player mode.		X	
Crazy Cat Lady (25 player)	Defeat Auriaya without destroying her Sanctum Sentries in 25-player mode.		X	
Dances with Oozes (10 player)	Defeat Rotface without a Big Ooze casting Unstable Ooze Explosion in 10-player mode.	X	X	
Dances with Oozes (25 player)	Defeat Rotface without a Big Ooze casting Unstable Ooze Explosion in 25-player mode.	X	X	
Deforestation (10 player)	Defeat 2 Ancient Water Spirits, 2 Storm Lashers and 2 Snaplashers within 10 seconds in 10-player mode.		X	
Deforestation (25 player)	Defeat 2 Ancient Water Spirits, 2 Storm Lashers and 2 Snaplashers within 10 seconds in 25-player mode.		X	
Denyin' the Scion (10 player)	Deliver a killing blow to a Scion of Eternity while riding on a hover disk in 10-player mode.		X	
Denyin' the Scion (25 player)	Deliver a killing blow to a Scion of Eternity while riding on a hover disk in 25-player mode.		X	
Disarmed (10 player)	Destroy both of Kologarn's arms and then Kologarn himself within 12 seconds in 10-player mode.		X	
Disarmed (25 player)	Destroy both of Kologarn's arms and then Kologarn himself within 12 seconds in 25-player mode.		X	
Don't Stand in the Light- ning (10 player)	Defeat Thorim without any raid member being struck by Lightning Charge in 10-player mode.		X	
Don't Stand in the Light- ning (25 player)	Defeat Thorim without any raid member being struck by Lightning Charge in 25-player mode.		X	
Drive Me Crazy (10 player)	Defeat Yogg-Saron without any raid member going insane in 10-player mode.		X	
Drive Me Crazy (25 player)	Defeat Yogg-Saron without any raid member going insane in 25-player mode.		X	
Dwarfageddon (10 player)	Destroy 100 Steelforged Defenders in 10 seconds on the Ulduar gauntlet in 10-player mode.		X	
Dwarfageddon (25 player)	Destroy 100 Steelforged Defenders in 10 seconds on the Ulduar gauntlet in 25-player mode.		X	
Fall of the Lich King (10 player)	Defeat every boss in Icecrown Citadel in 10-player mode.	X	X	
Fall of the Lich King (25 player)	Defeat every boss in Icecrown Citadel in 25-player mode.	X	X	
Firefighter (10 player)	Defeat Mimiron after activating his Self-Destruct mechanism in 10-player mode.		X	
Firefighter (25 player)	Defeat Mimiron after activating his Self-Destruct mechanism in 25-player mode.		X	
Flu Shot Shortage (10 player)	Defeat Festergut while none of the players in your raid group ever had 3 stacks of Inoculated in 10-player mode.	X	X	

Title	Description	Achievement	Social	Immersion
Flu Shot Shortage (25 player)	Defeat Festergut while none of the players in your raid group ever had 3 stacks of Inoculated in 25-player mode.	X	X	
Full House (10 player)	Defeat Lady Deathwhisper with at least five different types of Cultists active at the time of her demise in 10-player mode.	X	X	
Full House (25 player)	Defeat Lady Deathwhisper with at least five different types of Cultists active at the time of her demise in 25-player mode.	X	X	
Getting Back to Nature (10 player)	Defeat Freya while she is affected by 25 stacks of Attuned to Nature in 10-player mode.		X	
Getting Back to Nature (25 player)	Defeat Freya while she is affected by 25 stacks of Attuned to Nature in 25-player mode.		X	
Getting Cold in Here (10 player)	Defeat Hodir without any raid member having more than 2 stacks of Biting Cold in 10-player mode.		X	
Getting Cold in Here (25 player)	Defeat Hodir without any raid member having more than 2 stacks of Biting Cold in 25-player mode.		X	
Gonna Go When the Volcano Blows (10 player)	Defeat Sartharion the Onyx Guardian without getting hit by Lava Strike in 10 player mode.		X	
Gonna Go When the Volcano Blows (25 player)	Defeat Sartharion the Onyx Guardian without getting hit by Lava Strike in 25-player mode.	<b>V</b>	X	
He Feeds On Your Tears (10 player)	Defeat Algalon the Observer in 10-player mode without any raid member dying to Algalon at any point during that raid lockout period.	X	X	
He Feeds On Your Tears (25 player)	Defeat Algalon the Observer in 25-player mode without any raid member dying to Algalon at any point during that raid lockout period.	X	X	
He's Not Getting Any Older (10 player)	Defeat Yogg-Saron within 7 minutes in 10-player mode.		X	
He's Not Getting Any Older (25 player)	Defeat Yogg-Saron within 7 minutes in 25-player mode.		X	
Heartbreaker (10 player)	Defeat XT-002 Deconstructor after destroying his heart in 10-player mode.		X	
Heartbreaker (25 player)	Defeat XT-002 Deconstructor after destroying his heart in 25-player mode.		X	
Herald of the Titans	Defeat Algalon the Observer in 10-player mode at level 80 without anyone in the raid wearing any equipment with an item level higher than is available in 10-player Ulduar.	X	X	
Heroic: Fall of the Lich King (10 player)	Defeat every boss in Icecrown Citadel in 10-player Heroic mode.	X	X	
Heroic: Fall of the Lich King (25 player)	Defeat every boss in Icecrown Citadel in 25-player Heroic mode.	X	X	
Heroic: Storming the Citadel (10 player)	Defeat the first four bosses in Icecrown Citadel in 10-player Heroic mode.		X	
Heroic: Storming the Citadel (25 player)	Defeat the first four bosses in Icecrown Citadel in 25-player Heroic mode.		X	
Heroic: The Crimson Hall (10 player)	Defeat the bosses of The Crimson Hall in Icecrown Citadel in 10-player Heroic mode.		X	
Heroic: The Crimson Hall (25 player)	Defeat the bosses of The Crimson Hall in Icecrown Citadel in 25-player Heroic mode.		X	
Heroic: The Frostwing Halls (10 player)	Defeat the bosses of The Frostwing Halls in Ice-crown Citadel in 10-player Heroic mode.	X	X	
Heroic: The Frostwing Halls (25 player)	Defeat the bosses of The Frostwing Halls in Ice-crown Citadel in 25-player Heroic mode.	X	X	
Heroic: The Plagueworks (10 player)	Defeat the bosses of The Plagueworks in Icecrown Citadel in 10-player Heroic mode.		X	
Heroic: The Plagueworks (25 player)	Defeat the bosses of The Plagueworks in Icecrown Citadel in 25-player Heroic mode.		X	

Title	Description	Achievement	Social	Immersion
Heroic: The Twilight Destroyer (10 player)	Defeat Halion in The Ruby Sanctum in 10-player Heroic mode.	X	X	
Heroic: The Twilight De-	Defeat Halion in The Ruby Sanctum in 25-player	X	X	
stroyer (25 player)	Heroic mode.			
Hot Pocket (10 player)	Survive being thrown into Ignis the Furnace Master's Slag Pot in 10-player mode.		X	
Hot Pocket (25 player)	Survive being thrown into Ignis the Furnace Master's Slag Pot in 25-player mode.		X	
I Choose You, Runemaster Molgeim (10 player)	Defeat the Assembly of Iron with Runemaster Molgeim as the last member alive in 10-player mode.		X	
I Choose You, Runemaster Molgeim (25 player)	Defeat the Assembly of Iron with Runemaster Molgeim as the last member alive in 25-player mode.		X	
I Choose You, Steelbreaker (10 player)	Defeat the Assembly of Iron with Steelbreaker as the last member alive in 10-player mode.		X	
I Choose You, Steelbreaker	Defeat the Assembly of Iron with Steelbreaker as		X	
(25 player)	the last member alive in 25-player mode.		11	
I Choose You, Stormcaller	Defeat the Assembly of Iron with Stormcaller		X	
Brundir (10 player)	Brundir as the last member alive in 10-player mode.			
I Choose You, Stormcaller Brundir (25 player)	Defeat the Assembly of Iron with Stormcaller Brundir as the last member alive in 25-player mode.		X	
I Could Say That This Cache Was Rare (10 player)	Defeat Hodir before he shatters his rare cache in 10-player mode.		X	
I Could Say That This	Defeat Hodir before he shatters his rare cache in		X	
Cache Was Rare (25 player) I Have the Coolest Friends	25-player mode.  Defeat Hodir without any friendly NPC dying in		X	
(10 player) I Have the Coolest Friends	10-player mode.  Defeat Hodir without any friendly NPC dying in		X	
(25 player) I Love the Smell of Saronite	25-player mode.  Defeat General Vezax after defeating the Saronite		X	
in the Morning (10 player) I Love the Smell of Saronite	Animus in 10-player mode.  Defeat General Vezax after defeating the Saronite		X	
in the Morning (25 player) I'll Take You All On (10	Animus in 25-player mode.  Defeat Thorim, the Ancient Rune Giant and the		X	
player) I'll Take You All On (25	Runic Colossus in 10-player mode.  Defeat Thorim, the Ancient Rune Giant and the		X	
player) I'm on a Boat (10 player)	Runic Colossus in 25-player mode. Claim victory in the Gunship Battle without any raid member visiting the enemy gunship more	X	X	
I'm on a Boat (25 player)	than twice in 10-player mode. Claim victory in the Gunship Battle without any raid member visiting the enemy gunship more	X	X	
I've Gone and Made a Mess	than once in 25-player mode.  Defeat the Deathbringer before Mark of the Fallen	X	X	
(10 player) I've Gone and Made a Mess	Champion is cast three times in 10-player mode.  Defeat the Deathbringer before Mark of the Fallen  Champion is cast five times in 25 player mode.	X	X	
(25 player) If Looks Could Kill (10	Champion is cast five times in 25-player mode.  Defeat Kologarn without any raid member being	X	X	
player) If Looks Could Kill (25	hit by Focused Eyebeams in 10-player mode.  Defeat Kologarn without any raid member being	X	X	
player) In His House He Waits	hit by Focused Eyebeams in 25-player mode. Experience all 3 visions of Yogg-Saron's mind in	X	X	
Dreaming (10 player) In His House He Waits	10-player mode.  Experience all 3 visions of Yogg-Saron's mind in	X	X	
Dreaming (25 player) Iron Dwarf, Medium Rare (10 player)	25-player mode.  Defeat 25 Dark Rune Guardian Dwarves with Razorscale's Flame Breath in 10-player mode.		X	

Title	Description	Achievement	Social	Immersion
Iron Dwarf, Medium Rare (25 player)	Defeat 25 Dark Rune Guardian Dwarves with Razorscale's Flame Breath in 25-player mode.		X	
Just Can't Get Enough (10 player)	Defeat Kel'Thuzad in Naxxramas while killing at least 18 abominations in his chamber in 10 player mode.		X	
Just Can't Get Enough (25 player)	Defeat Kel'Thuzad in Naxxramas while killing at least 18 abominations in his chamber in 25-player		X	
Kel'Thuzad's Defeat (10 player)	mode.  Defeat Kel'Thuzad in Naxxramas in 10-player mode.		X	
Kel'Thuzad's Defeat (25 player)	Defeat Kel'Thuzad in Naxxramas in 25-player mode.		X	
Kiss and Make Up (10 player)	/Kiss Sara in Ulduar while she is angry with you in 10-player mode.		X	
Kiss and Make Up (25 player)	/Kiss Sara in Ulduar while she is angry with you in 25-player mode.		X	
Knock on Wood (10 player)	Defeat Freya while leaving at least 1 Elder alive in 10-player mode.		X	
Knock on Wood (25 player)	Defeat Freya while leaving at least 1 Elder alive in 25-player mode.		X	
Knock, Knock on Wood (10 player)	Defeat Freya while leaving at least 2 Elders alive in 10-player mode.		X	
Knock, Knock on Wood (25 player)	Defeat Freya while leaving at least 2 Elders alive in 25-player mode.		X	
Knock, Knock, Knock on Wood (10 player)	Defeat Freya while leaving all 3 Elders alive in 10-player mode.		X	
Knock, Knock, Knock on Wood (25 player)	Defeat Freya while leaving all 3 Elders alive in 25-player mode.		X	
Less Is More (10 player)	Defeat Sartharion the Onyx Guardian and the Twilight Drakes with fewer than 9 players in 10-player mode.		X	
Less Is More (25 player)	Defeat Sartharion the Onyx Guardian and the Twilight Drakes with fewer than 21 players in 25-player mode.		X	
Lose Your Illusion (10 player)	Defeat Thorim while Sif is present in 10-player mode.		X	
Lose Your Illusion (25 player)	Defeat Thorim while Sif is present in 25-player mode.		X	
Lumberjacked (10 player)	Defeat Elder Brightleaf, Elder Ironbranch and Elder Stonebark within 15 seconds of each other in 10-player mode.		X	
Lumberjacked (25 player)	Defeat Elder Brightleaf, Elder Ironbranch and Elder Stonebark within 15 seconds of each other in 25-player mode.		X	
Make Quick Werk of Him (10 player)	Defeat Patchwerk in Naxxramas in 3 minutes or less in 10-player mode.		X	
Make Quick Werk of Him (25 player)	Kill Patchwerk in Naxxramas in 3 minutes or less in 25-player mode.		X	
Many Whelps! Handle It! (10 player)	Cause 50 Onyxia Whelplings to hatch within 10 seconds of Onyxia's liftoff, and then defeat her in 10-player mode.		X	
Many Whelps! Handle It! (25 player)	Cause 50 Onyxia Whelplings to hatch within 10 seconds of Onyxia's liftoff, and then defeat her in 25-player mode.		X	
Momma Said Knock You Out (10 player)	Defeat Grand Widow Faerlina in Naxxramas without dispelling or preventing frenzy in 10 player mode.		X	
Momma Said Knock You Out (25 player)	Defeat Grand Widow Faerlina in Naxxramas without dispelling or preventing frenzy in 25-player mode.		X	

Title	Description	Achievement	Social	Immersion
More Dots! (10 player)	Defeat Onyxia in less than 5 minutes in 10-player mode.		X	
More Dots! (25 player)	Defeat Onyxia in less than 5 minutes in 25-player mode.		X	
Must Deconstruct Faster (10 player)	Defeat XT-002 Deconstructor in 205 seconds in 10-player mode.		X	
Must Deconstruct Faster (25 player)	Defeat XT-002 Deconstructor in 205 seconds in 25-player mode.		X	
Nausea, Heartburn, Indigestion (10 player)	Defeat Professor Putricide without using Regurgitated Ooze on the Abomination in 10-player mode.	X	X	
Nausea, Heartburn, Indigestion (25 player)	Defeat Professor Putricide without using Regurgitated Ooze on the Abomination in 25-player mode.	X	X	
Neck-Deep in Vile (10 player)	Kill every Vile Spirit that spawns before it explodes and then defeat the Lich King in 10-player mode.	X	X	
Neck-Deep in Vile (25 player)	Kill every Vile Spirit that spawns before it explodes and then defeat the Lich King in 25-player mode.	X	X	
Nerf Engineering (10 player)	Defeat XT-002 Deconstructor without him recovering any health from XS-013 in 10-player mode.		X	
Nerf Engineering (25 player)	Defeat XT-002 Deconstructor without him recovering any health from XS-013 Scrapbots in 25-player mode.		X	
Nerf Gravity Bombs (10 player)	Defeat XT-002 Deconstructor without any raid member dying from a Gravity Bomb in 10-player mode.		X	
Nerf Gravity Bombs (25 player)	Defeat XT-002 Deconstructor without any raid member dying from a Gravity Bomb in 25-player mode.		X	
Nerf Scrapbots (10 player)	Defeat 20 XS-013 Scrapbots within 12 seconds using XE-321 Boombots in 10-player mode.		X	
Nerf Scrapbots (25 player)	Defeat 20 XS-013 Scrapbots within 12 seconds using XE-321 Boombots in 25-player mode.		X	
Nine Lives (10 player)	Defeat the Feral Defender while defeating Auriaya in 10-player mode.		X	
Nine Lives (25 player)	Defeat the Feral Defender while defeating Auriaya in 25-player mode.		X	
Not One, But Two Jor- mungars (10 player)	Defeat Acidmaw and Dreadscale within 10 seconds of each other in 10-player mode.		X	
Not One, But Two Jor- mungars (25 player)	Defeat Acidmaw and Dreadscale within 10 seconds of each other in 25-player mode.		X	
Not-So-Friendly Fire (10 player)	Force Mimiron to kill an Assault Bot with a Rocket Strike in 10-player mode.		X	
Not-So-Friendly Fire (25 player)	Force Mimiron to kill an Assault Bot with a Rocket Strike in 25-player mode.		X	
Nuked from Orbit (10 player)	Defeat Flame Leviathan with at least 3 Orbital Defense Systems active in 10-player mode.		X	
Nuked from Orbit (25 player)	Defeat Flame Leviathan with 3 Orbital Defense Systems active in 25-player mode.		X	
Observed (10 player)	Defeat Algalon the Observer in 10-player mode.		X	
Observed (25 player)	Defeat Algalon the Observer in 25-player mode.		X	
Once Bitten, Twice Shy (10 player)	Defeat Blood-Queen Lana'thel once as a vampire and again without becoming a vampire in 10-	X	X	
	player mode.			
Once Bitten, Twice Shy (25 player)	Defeat Blood-Queen Lana'thel once as a vampire and again without becoming a vampire in 25-player mode.	X	X	
One Light in the Darkness (10 player)	Defeat Yogg-Saron with the assistance of one or fewer Keepers in 10-player mode.		X	

Title	Description	Achievement	Social	Immersion
One Light in the Darkness	Defeat Yogg-Saron with the assistance of one or		X	
(25 player)	fewer Keepers in 25-player mode.			
Onyxia's Lair (10 player)	Defeat Onyxia in 10-player mode.		X	
Onyxia's Lair (25 player)	Defeat Onyxia in 25-player mode.		X	
Orbit-uary (10 player)	Defeat Flame Leviathan with all 4 Orbital Defense		X	
( )	Systems active in 10-player mode.			
Orbit-uary (25 player)	Defeat Flame Leviathan with 4 Orbital Defense		X	
	Systems active in 25-player mode.		••	
Orbital Bombardment (10	Defeat Flame Leviathan with at least 1 Orbital		X	
player)	Defense System active in 10-player mode.		••	
Orbital Bombardment (25	Defeat Flame Leviathan with 1 Orbital Defense		X	
player)	System active in 25-player mode.		37	
Orbital Devastation (10	Defeat Flame Leviathan with at least 2 Orbital		X	
player)	Defense Systems active in 10-player mode.		**	
Orbital Devastation (25	Defeat Flame Leviathan with 2 Orbital Defense		X	
player)	Systems active in 25-player mode.		••	
Portal Jockey (10 player)	Enter every portal spawned by Valithria		X	
	Dreamwalker before healing her to full health in			
	10-player mode.			
Portal Jockey (25 player)	Enter every portal spawned by Valithria		X	
	Dreamwalker before healing her to full health in			
	25-player mode.			
Resilience Will Fix It (10	Kill all the enemy heroes within 60 seconds of the		X	
player)	first one dying in 10-player mode.			
Rubble and Roll (10 player)	Defeat Kologarn after causing at least 25 Rubble		X	
	creatures to spawn in 10-player mode.			
Rubble and Roll (25 player)	Defeat Kologarn after causing at least 25 Rubble		X	
	creatures to spawn in 25-player mode.			
Salt and Pepper (10 player)	Defeat the Twin Val'kyr in 3 minutes or less in		X	
	10-player mode.			
Salt and Pepper (25 player)	Defeat the Twin Val'kyr in 3 minutes or less in		X	
	25-player mode.			
Sapphiron's Demise (10	Defeat Sapphiron in Naxxramas in 10-player		X	
player)	mode.			
Sapphiron's Demise (25	Defeat Sapphiron in Naxxramas in 25-player		X	
player)	mode.			
Set Up Us the Bomb (10	Defeat Mimiron without anyone in the raid being		X	
player)	hit by the following in 10-player mode.			
Set Up Us the Bomb (25	Defeat Mimiron without anyone in the raid being		X	
player)	hit by the following in 25-player mode.		••	
Shadowdodger (10 player)	Defeat General Vezax without any raid member		X	
· · ·	being hit by Shadow Crash in 10-player mode.			
Shadowdodger (25 player)	Defeat General Vezax without any raid member		X	
G1 1 (10 1 )	being hit by Shadow Crash in 25-player mode.		••	
Shattered (10 player)	Defeat Ignis the Furnace Master after shattering		X	
	2 Iron Constructs within 5 seconds in 10-player			
. ( )	mode.			
Shattered (25 player)	Defeat Ignis the Furnace Master after shattering		X	
	2 Iron Constructs within 5 seconds in 25-player			
	mode.		37	
She Deep Breaths More (10	Defeat Onyxia without anyone taking damage		X	
player)	from a Deep Breath in 10-player mode.		**	
She Deep Breaths More (25	Defeat Onyxia without anyone taking damage		X	
player)	from a Deep Breath in 25-player mode.			
Shocking! (10 player)	Defeat Thaddius in Naxxramas without anyone in		X	
	the raid crossing the negative and positive charges			
~ · · · · · · · · · · · · · · · · · · ·	in 10-player mode.			
Shocking! (25 player)	Defeat Thaddius in Naxxramas without anyone in		X	
	the raid crossing the negative and positive charges			
	in 25 player mode.			

Description	Achievement	Social	Immersion
Defeat Flame Leviathan without causing a System Shutdown in 10-player mode.		X	
Defeat Flame Leviathan without causing a System		X	
Force Thorim to enter the arena while Sif is		X	
Force Thorim to enter the arena while Sif is		X	
Defeat Loatheb in Naxxramas without killing any		X	
Defeat Loatheb in Naxxramas without killing any		X	
Possess the effects of Toasty Fire, Storm Power		X	
Possess the effects of Toasty Fire, Storm Power		X	
Defeat Ignis the Furnace Master in 4 minutes in		X	
Defeat Ignis the Furnace Master in 4 minutes in		X	
Defeat the first four bosses in Icecrown Citadel in		X	
Defeat the first four bosses in Icecrown Citadel in		X	
Defeat Thaddius in Naxxramas with less than 9		X	
Defeat Thaddius in Naxxramas with less than 21		X	
Defeat Algalon the Observer after closing 3 Black		X	
Defeat Algalon the Observer after closing 3 Black		X	
Destroy a Flame Leviathan Defense Turret in 10-		X	
Destroy a Flame Leviathan Defense Turret in 25-		X	
Defeat the bosses of The Antechamber area of Ul-		X	
Defeat the bosses of The Antechamber area of Ul-		X	
Defeat the bosses of The Arachnid Quarter of		X	
Defeat the bosses of The Arachnid Quarter of		X	
Defeat the bosses of The Construct Quarter of		X	
Defeat the bosses of The Construct Quarter of		X	
Defeat the bosses of The Crimson Hall in Icecrown		X	
Defeat the bosses of The Crimson Hall in Icecrown		X	
Defeat the bosses of Naxxramas with less than 9		X	
Defeat the bosses of Naxxramas with less than 21		X	
Defeat the bosses of The Descent into Madness		X	
area of Ulduar in 10-player mode.  Defeat the bosses of The Descent into Madness		X	
	Shutdown in 10-player mode. Defeat Flame Leviathan without causing a System Shutdown in 25-player mode. Force Thorim to enter the arena while Sif is present in 10-player mode. Force Thorim to enter the arena while Sif is present in 25-player mode. Defeat Loatheb in Naxxramas without killing any spores in 10-player mode. Defeat Loatheb in Naxxramas without killing any spores in 25-player mode. Defeat Loatheb in Naxxramas without killing any spores in 25-player mode. Possess the effects of Toasty Fire, Storm Power and Starlight at the same time in 10-player mode. Possess the effects of Toasty Fire, Storm Power and Starlight at the same time in 25-player mode. Defeat Ignis the Furnace Master in 4 minutes in 10-player mode. Defeat Ignis the Furnace Master in 4 minutes in 25-player mode. Defeat the first four bosses in Icecrown Citadel in 10-player mode. Defeat the first four bosses in Icecrown Citadel in 25-player mode. Defeat Thaddius in Naxxramas with less than 9 players in 10-player mode. Defeat Thaddius in Naxxramas with less than 21 players in 25-player mode. Defeat Algalon the Observer after closing 3 Black Holes within 10 seconds in 10-player mode. Defeat Algalon the Observer after closing 3 Black Holes within 10 seconds in 25-player mode. Destroy a Flame Leviathan Defense Turret in 10-player mode. Destroy a Flame Leviathan Defense Turret in 10-player mode. Defeat the bosses of The Antechamber area of Ulduar in 10-player mode. Defeat the bosses of The Arachnid Quarter of Naxxramas in 10-player mode. Defeat the bosses of The Construct Quarter of Naxxramas in 10-player mode. Defeat the bosses of The Construct Quarter of Naxxramas in 10-player mode. Defeat the bosses of The Construct Quarter of Naxxramas in 10-player mode. Defeat the bosses of The Construct Quarter of Naxxramas in 10-player mode. Defeat the bosses of The Construct Quarter of Naxxramas in 10-player mode. Defeat the bosses of The Crimson Hall in Icecrown Citadel in 10-player mode. Defeat the bosses of The Descent into Madness area of Ulduar in 10	Shutdown in 10-player mode. Defeat Flame Leviathan without causing a System Shutdown in 25-player mode. Force Thorim to enter the arena while Sif is present in 10-player mode. Defeat Loatheb in Naxxramas without killing any spores in 10-player mode. Defeat Loatheb in Naxxramas without killing any spores in 10-player mode. Defeat Loatheb in Naxxramas without killing any spores in 25-player mode. Defeat Loatheb in Naxxramas without killing any spores in 25-player mode. Possess the effects of Toasty Fire, Storm Power and Starlight at the same time in 10-player mode. Possess the effects of Toasty Fire, Storm Power and Starlight at the same time in 25-player mode. Defeat Ignis the Furnace Master in 4 minutes in 10-player mode. Defeat Ignis the Furnace Master in 4 minutes in 25-player mode. Defeat the first four bosses in Icecrown Citadel in 10-player mode. Defeat the first four bosses in Icecrown Citadel in 10-player mode. Defeat Thaddius in Naxxramas with less than 9 players in 10-player mode. Defeat Thaddius in Naxxramas with less than 11 players in 10-player mode. Defeat Algalon the Observer after closing 3 Black Holes within 10 seconds in 10-player mode. Defeat Algalon the Observer after closing 3 Black Holes within 10 seconds in 10-player mode. Defeat Plame Leviathan Defense Turret in 10-player mode. Destroy a Flame Leviathan Defense Turret in 10-player mode. Destroy a Flame Leviathan Defense Turret in 10-player mode. Defeat the bosses of The Antechamber area of Ulduar in 10-player mode. Defeat the bosses of The Arachnid Quarter of Naxxramas in 10-player mode. Defeat the bosses of The Construct Quarter of Naxxramas in 25-player mode. Defeat the bosses of The Construct Quarter of Naxxramas in 10-player mode. Defeat the bosses of The Crimson Hall in Icecrown Citadel in 10-player mode. Defeat the bosses of The Crimson Hall in Icecrown Citadel in 10-player mode. Defeat the bosses of Naxxramas with less than 9 people in the zone in 10-player mode. Defeat the bosses of Naxxramas with less than 11 people in the zone i	Shutdown in 10-player mode.  Defeat Flame Leviathan without causing a System  Shutdown in 25-player mode.  Force Thorim to enter the arena while Sif is present in 10-player mode.  Force Thorim to enter the arena while Sif is present in 10-player mode.  Defeat Loatheb in Naxxramas without killing any spores in 10-player mode.  Defeat Loatheb in Naxxramas without killing any spores in 10-player mode.  Defeat Loatheb in Naxxramas without killing any spores in 10-player mode.  Possess the effects of Toasty Fire, Storm Power and Starlight at the same time in 10-player mode.  Possess the effects of Toasty Fire, Storm Power and Starlight at the same time in 10-player mode.  Possess the effects of Toasty Fire, Storm Power and Starlight at the same time in 12-player mode.  Defeat Ignis the Furnace Master in 4 minutes in  Z 5-player mode.  Defeat the first four bosses in Icecrown Citadel in  10-player mode.  Defeat the first four bosses in Icecrown Citadel in  Z 5-player mode.  Defeat Thaddius in Naxxramas with less than 9  players in 10-player mode.  Defeat Thaddius in Naxxramas with less than 9  players in 10-player mode.  Defeat Algalon the Observer after closing 3 Black  Holes within 10 seconds in 10-player mode.  Defeat Algalon the Observer after closing 3 Black  Holes within 10 seconds in 10-player mode.  Defeat the bosses of The Antechamber area of Ulduar in 10-player mode.  Defeat the bosses of The Antechamber area of Ulduar in 10-player mode.  Defeat the bosses of The Arachnid Quarter of  Naxxramas in 10-player mode.  Defeat the bosses of The Construct Quarter of  Naxxramas in 15-player mode.  Defeat the bosses of The Construct Quarter of  Naxxramas in 15-player mode.  Defeat the bosses of The Construct Quarter of  Naxxramas in 15-player mode.  Defeat the bosses of The Construct Quarter of  Naxxramas in 25-player mode.  Defeat the bosses of The Construct Quarter of  Naxxramas in 25-player mode.  Defeat the bosses of The Construct Quarter of  Naxxramas in 25-player mode.  Defeat the bosses of The Construct Quarte

Title	Description	Achievement	Social	Immersion
The Fall of Naxxramas (10	Defeat every boss in Naxxramas in 10-player		X	
player)	mode.			
The Fall of Naxxramas (25	Defeat every boss in Naxxramas in 25-player		X	
player)	mode.	**	**	
The Frostwing Halls (10	Defeat the bosses of The Frostwing Halls in Ice-	X	X	
player) The Freetwing Hells (25)	crown Citadel in 10-player mode.	X	X	
The Frostwing Halls (25 player)	Defeat the bosses of The Frostwing Halls in Ice- crown Citadel in 25-player mode.	Λ	Λ	
The Frozen Throne (10	Defeat the Lich King in Icecrown Citadel in 10-	X	X	
player)	player mode.			
The Frozen Throne (25	Defeat the Lich King in Icecrown Citadel in 25-	X	X	
player)	player mode.			
The Hundred Club (10	Defeat Sapphiron in Naxxramas without any		X	
player)	member of the raid having a frost resist value over			
	100 in 10-player mode.			
The Hundred Club (25	Defeat Sapphiron in Naxxramas without any		X	
player)	member of the raid having a frost resist value over			
The Immortal	100 in 25-player mode. Within one raid lockout period, defeat every boss	X	X	
The immortan	in Naxxramas without allowing any raid member	Λ	Λ	
	to die during any of the boss encounters in 25-			
	player mode.			
The Keepers of Ulduar (10	Defeat the Keeper bosses of Ulduar in 10-player		X	
player)	mode.			
The Keepers of Ulduar (25	Defeat the Keeper bosses of Ulduar in 25-player		X	
player)	mode.			
The Light of Dawn	Defeat the Lich King in Icecrown Citadel in 25-	X	X	
	player Heroic mode.			
The Military Quarter (10	Defeat the bosses of The Military Quarter of		X	
player)	Naxxramas in 10 player mode.		37	
The Military Quarter (25	Defeat the bosses of The Military Quarter of		X	
player) The Orb Whisperer (10	Naxxramas in 25-player mode.  Defeat the Blood Council without anyone in the	X	X	
player)	raid taking more than 23,000 spell damage in a	Λ	Λ	
player)	single hit in 10-player mode.			
The Orb Whisperer (25	Defeat the Blood Council without anyone in the	X	X	
player)	raid taking more than 25,000 spell damage in a			
	single hit in 25-player mode.			
The Plague Quarter (10	Defeat the bosses of The Plague Quarter of		X	
player)	Naxxramas in 10-player mode.			
The Plague Quarter (25	Defeat the bosses of The Plague Quarter of		X	
player)	Naxxramas in 25-player mode.		v	
The Plagueworks (10 player)	Defeat the bosses of The Plagueworks in Icecrown		X	
The Plagueworks (25 player)	Citadel in 10-player mode.  Defeat the bosses of The Plagueworks in Icecrown		X	
The Flagueworks (25 player)	Citadel in 25-player mode.		Λ	
The Safety Dance (10	Defeat Heigan the Unclean in Naxxramas without		X	
player)	anyone in the raid dying in 10 player mode.			
The Safety Dance (25	Defeat Heigan the Unclean in Naxxramas without		X	
player)	anyone in the raid dying in 25-player mode.			
The Secrets of Ulduar (10	Defeat every boss in Ulduar in 10-player mode.		X	
player)				
The Secrets of Ulduar (25	Defeat every boss in Ulduar in 25-player mode.		X	
player)			37	
The Siege of Ulduar (10	Defeat the bosses of The Siege area of Ulduar in		X	
player) The Siege of Ulduar (25)	10-player mode.  Defeat the bosses of The Siege area of Ulduar in		X	
player)	25-player mode.		Λ	
The Spellweaver's Downfall	Defeat Malygos in 10-player mode.		X	
(10 player)	70 1 7			

Title	Description	Achievement	Social	Immersion
The Spellweaver's Downfall (25 player)	Defeat Malygos in 25-player mode.		X	
The Traitor King (10 player)	Kill 25 Swarm Scarabs within 30 seconds in 10-player mode.		X	
The Traitor King (25 player)	Kill 25 Swarm Scarabs within 30 seconds in 25-player mode.		X	
The Twilight Destroyer (10 player)	Defeat Halion in The Ruby Sanctum in 10-player mode.	X	X	
The Twilight Destroyer (25 player)	Defeat Halion in The Ruby Sanctum in 25-player mode.	X	X	
The Twilight Zone (10 player)	With all three Twilight Drakes still alive, engage and defeat Sartharion the Onyx Guardian in 10-player mode.		X	
The Twilight Zone (25 player)	With all three Twilight Drakes still alive, engage and defeat Sartharion the Onyx Guardian in 25-player mode.		X	
The Undying	Within one raid lockout period, defeat every boss in Naxxramas without allowing any raid member to die during any of the boss encounters in 10-player mode.	X	X	
They're Coming Out of the Walls (10 player)	Defeat 9 Guardians of Yogg-Saron within 12 seconds in 10-player mode.		X	
They're Coming Out of the Walls (25 player)	Defeat 9 Guardians of Yogg-Saron within 12 seconds in 25-player mode.		X	
Three Car Garage (10 player)	Defeat Flame Leviathan while in each of the following vehicles in 10-player mode.		X	
Three Car Garage (25 player)	Defeat Flame Leviathan while in each of the following vehicles in 25-player mode.		X	
Three Lights in the Darkness (10 player)	Defeat Yogg-Saron with the assistance of three or fewer Keepers in 10-player mode.		X	
Three Lights in the Darkness (25 player)	Defeat Yogg-Saron with the assistance of three or fewer Keepers in 25-player mode.		X	
Three Sixty Pain Spike (10 player)	Defeat Lord Jaraxxus while at least two Mistresses of Pain are alive in 10-player mode.		X	
Three Sixty Pain Spike (25 player)	Defeat Lord Jaraxxus while at least two Mistresses of Pain are alive in 25-player mode.		X	
Twilight Assist (10 player)	With at least one Twilight Drake still alive, engage and defeat Sartharion the Onyx Guardian in 10-player mode.		X	
Twilight Assist (25 player)	With at least one Twilight Drake still alive, engage and defeat Sartharion the Onyx Guardian in 25-player mode.		X	
Twilight Duo (10 player)	With at least two Twilight Drakes still alive, engage and defeat Sartharion the Onyx Guardian in 10-player mode.		X	
Twilight Duo (25 player)	With at least two Twilight Drakes still alive, engage and defeat Sartharion the Onyx Guardian in 25-player mode.		X	
Two Lights in the Darkness (10 player)	Defeat Yogg-Saron with the assistance of two or fewer Keepers in 10-player mode.		X	
Two Lights in the Darkness (25 player)	Defeat Yogg-Saron with the assistance of two or fewer Keepers in 25-player mode.		X	
Unbroken (10 player)	Defeat Flame Leviathan on the first try without anyone repairing their vehicle in 10-player mode.		X	
Unbroken (25 player)	Defeat Flame Leviathan on the first try without anyone repairing their vehicle in 25-player mode.		X	
Upper Back Pain (10 player)	Defeat Icehowl while at least 2 Snobolds remain alive in 10-player mode.		X	
Upper Back Pain (25 player)	Defeat Icehowl while at least 4 Snobolds remain alive in 25-player mode.		X	

Title	Description	Achievement	Social	Immersion
Who Needs Bloodlust? (10 player)	Defeat Thorim while under the effect of Aura of Celerity in 10-player mode.		X	
Who Needs Bloodlust? (25 player)	Defeat Thorim while under the effect of Aura of Celerity in 25-player mode.		X	
With Open Arms (10 player)	Defeat Kologarn without destroying either of his arms in 10-player mode.		X	
With Open Arms (25 player)	Defeat Kologarn without destroying either of his arms in 25-player mode.		X	
You Don't Have an Eternity (10 player)	Defeat Malygos in 6 minutes or less in 10-player mode.		X	
You Don't Have an Eternity (25 player)	Defeat Malygos in 6 minutes or less in 25-player mode.		X	
A Silver Confidant	Earn both exalted status with The Silver Covenant and the right to represent a city in the Argent Tournament.	X		X
Argent Aspiration	Train to compete in the Argent Tournament by becoming an Aspirant for your race's faction.	X	X	
Argent Valor	Train to compete in the Argent Tournament by becoming a Valiant for your race's faction.	X	X	
Champion of Darnassus	Earn the right to represent Darnassus in the Argent Tournament.	X	X	X
Champion of Gnomeregan	Earn the right to represent the Gnomeregan Exiles in the Argent Tournament.	X	X	X
Champion of Ironforge	Earn the right to represent Ironforge in the Argent Tournament.	X	X	X
Champion of Orgrimmar	Earn the right to represent Orgrimmar in the Ar-	X	X	X
Champion of Sen'jin	gent Tournament. Earn the right to represent Sen'jin in the Argent Tournament.	X	X	X
Champion of Silvermoon City	Earn the right to represent Silvermoon City in the Argent Tournament.	X	X	X
Champion of Stormwind	Earn the right to represent Stormwind in the Argent Tournament.	X	X	X
Champion of the Alliance	Earn the right to represent every Alliance race's faction in the Argent Tournament.	X	X	X
Champion of the Exodar	Earn the right to represent the Exodar in the Argent Tournament.	X	X	X
Champion of the Horde	Earn the right to represent every Horde race's faction in the Argent Tournament.	X	X	X
Champion of the Undercity	Earn the right to represent the Undercity in the Argent Tournament.	X	X	X
Champion of Thunder Bluff	Earn the right to represent Thunder Bluff in the Argent Tournament.	X	X	X
Exalted Argent Champion of the Alliance	Earn exalted status with and the right to represent every Alliance race's faction in the Argent	X		X
Exalted Argent Champion of the Horde	Tournament. Earn exalted status with and the right to represent every Horde race's faction in the Argent Tournament.	X		X
Exalted Champion of Dar-	nament. Earn exalted status with and the right to represent Darnassus in the Argent Tournament.	X		X
nassus Exalted Champion of Gnomeregan	Earn exalted status with and the right to represent the Gnomeregan Exiles in the Argent Tour-	X		X
Exalted Champion of Iron-	nament. Earn exalted status with and the right to represent Landaugus in the Argent Taymanant.	X		X
forge Exalted Champion of Or-	sent Ironforge in the Argent Tournament.  Earn exalted status with and the right to represent Openings on the Argent Tournament.	X		X
grimmar Exalted Champion of Sen'jin	sent Orgrimmar in the Argent Tournament. Earn exalted status with and the right to represent Sen'jin in the Argent Tournament.	X		X

Title	Description	Achievement	Social	Immersion
Exalted Champion of Silver- moon City	Earn exalted status with and the right to represent Silvermoon City in the Argent Tournament.	X		X
Exalted Champion of Stormwind	Earn exalted status with and the right to represent Stormwind in the Argent Tournament.	X		X
Exalted Champion of the	Earn exalted status with and the right to repre-	X		X
Alliance	sent every Alliance race's faction in the Argent Tournament.			
Exalted Champion of the	Earn exalted status with and the right to repre-	X		X
Exodar Exalted Champion of the	sent the Exodar in the Argent Tournament. Earn exalted status with and the right to repre-	X		X
Horde	sent every Horde race's faction in the Argent Tournament.	11		11
Exalted Champion of the Undercity	Earn exalted status with and the right to represent the Undercity in the Argent Tournament.	X		X
Exalted Champion of Thun-	Earn exalted status with and the right to repre-	X		X
der Bluff	sent Thunder Bluff in the Argent Tournament.			
It's Just a Flesh Wound	Unmask and defeat the Black Knight at the Argent Tournament.	X	X	
Lance a Lot	Best a rider of every racial faction at the Argent Tournament.	X	X	
Pony Up!	Purchase and use an Argent Pony from Dame Evniki Kapsalis, the Crusader's Quartermaster.	X		
The Sunreavers	Earn both exalted status with The Sunreavers and	X		X
	the right to represent a city in the Argent Tour-			
	nament.			
The Sword in the Skull	Recover the missing hilt of Quel'Delar, draw the			X
	blade from its resting place, reforge the weapon,			
	purify it in the Sunwell, and present it for your			
m:h H	just reward.	v	v	
Tilted!	Defeat another player in a mounted duel at the Argent Tournament.	X	X	
'FOOD FIGHT!'	Bounce food off a fellow feaster's head at a Boun-	X	X	
100B HGHI.	tiful Table.	11	11	
Now We're Cookin'	Cook up one of every Pilgrim's Bounty dish.			X
Now We're Cookin'	Cook up one of every Pilgrim's Bounty dish.			X
Pilgrim's Paunch	Acquire the Spirit of Sharing from a complete	X		X
	Bountiful Table feast at every Alliance capital.			
Pilgrim's Paunch	Acquire the Spirit of Sharing from a complete	X		X
Pilgrim's Peril	Bountiful Table feast at every Horde capital.			v
Fligrim's Ferii	While wearing either a Pilgrim's Dress, Robe, or Attire, take a seat at each enemy capital's Boun-			X
	tiful Table.			
Pilgrim's Peril	While wearing either a Pilgrim's Dress, Robe, or			X
0	Attire, take a seat at each enemy capital's Boun-			
	tiful Table.			
Pilgrim's Progress	Complete each of the Pilgrim's Bounty dailies.	X		X
Pilgrim's Progress	Complete each of the Pilgrim's Bounty dailies.	X		$\mathbf{X}$
Sharing is Caring	Pass one of every dish at a Bountiful Table.		X	
Terokkar Turkey Time	Defeat Talon King Ikiss while wearing a Pilgrim's	X	X	
The Tunkington	Hat and either a Pilgrim's Dress, Robe, or Attire.			v
The Turkinator	Hunt enough Wild Turkeys quickly enough to gain Turkey Triumph.			X
Turkey Lurkey	Blast those dirty, sneaking Rogues with your	X	X	
A 1 1 1 1 1 1 1 1 1 1 1 1 1 1 1 1 1 1 1	Turkey Shooter.	37		
A-bomb-inable	In a single Isle of Conquest battle, use 5 Seaforium Bombs on the enemy gates.	X		
A-bomb-ination	In a single Isle of Conquest battle, use 5 Huge Seaforium Bombs on the enemy gates	X		
All Over the Isle	In a single Isle of Conquest battle, kill a player at	X		
T-1.1	each of the following locations:			

In Isle of Conquest, etter the enemy courtyard with their gates still stand.   In Isle of Conquest, disarra 25 hombs.   X	Title	Description	Achievement	Social	Immersion
Cut the Blue Wire No the Red Wire!  Demolition Derby  Demolition Derby  Demolition Derby  Destroy the following vehicles in Isle of Conquest  Four Car Garage  Glaive Grave  In Isle of Conquest, control the following vehicles:  In Isle of Conquest, control the following vehicles and long the following vehicles the following vehicles and long the following vehicles and long the following vehicles the following vehicles the following vehicles and long the following vehicles and long the following vehicles the following vehicles and long the following vehicles and long the following vehicles the following vehicles the followi	Back Door Job		X		
Demolition Derby Demolition Derby Destroy the following vehicles in Isle of Conquest Four Car Garage Glaive Grave In Isle of Conquest, kill of players with a Glaive Thrower without dying. In a single Isle of Conquest battle, assault a base, defend a base, destroy a vehicle and kill a player.  Lele of Conquest Veteran Esle of Conquest Veteran Complete 100 victories in Isle of Conquest.  Win Isle of Conquest Win Isle of Conquest Win Isle of Conquest achievements listed below.  Master of Isle of Conquest Win Isle of Conquest achievements listed below.  Mine Win Isle of Conquest while controlling the Quarry, Oil Refinery, Shipyard, Siege Workshop and Hangar.  Mine Win Isle of Conquest while controlling the Quarry, Oil Refinery, Shipyard, Siege Workshop and Hangar.  Mowed Down In Isle of Conquest while outrolling the Quarry, Oil Refinery, Shipyard, Siege Workshop and Hangar.  Mowed Down In Isle of Conquest while your team controls the Quarry and Oil Refinery Shipyard, Siege Workshop and Hangar.  Mine Win Isle of Conquest while your team controls the Quarry and Oil Refinery Shipyard, Siege Workshop and Hangar.  Mowed Down In Isle of Conquest while your team controls the Quarry and Oil Refinery Shipyard, Siege Workshop and Hangar.  Cataclysm Dungeon Hero Guarry and Oil Refinery Defeat Ascendant Lord Obsidius in Blackrock Caverns Cataclysm Dungeon Hero Grim Batol Heroic: Blackrock Caverns Complete the heroic Cataclysm Dungeon achievements Estel below.  Complete the heroic Difficulty. Defeat Rajh in Halls of Origination Heroic: Halls of Origination Heroic: Blackrock Caverns Defeat Rajh in Halls of Origination on Heroic Difficulty. Defeat Sean-dant Lord Obsidius in Blackrock Caverns on Heroic Difficulty.  Defeat Rajh in Halls of Origination on Heroic Difficulty. Defeat Rajh in Halls of Origination on Heroic Difficulty. Defeat Sean-dant Lord Obsidius in Blackrock Caverns on Heroic Difficulty. Defeat Sean-dant Lord Obsidius in Blackrock Caverns on Heroic Difficulty. Defeat Tendax in Grim Batol on Heroic Difficulty. Defeat			X		
Demolition Derby   Destroy the following vehicles in Isle of Conquest		Dostroy the following vehicles in Isla of Conquest	Y		
In Isle of Conquest, kill of players with a Glaive Structure of the following vehicles: X In Isle of Conquest, kill of players with a Glaive Structure of Isle of Conquest Veteran Complete 100 victories in Isle of Conquest Statle, assault a base, defend a base, destroy a vehicle and kill a player. State of Conquest Victory Master of Isle of Conquest Complete 100 victories in Isle of Conquest. X Win Isle of Conquest Complete the Isle of Conquest achievements listed Sclow. Complete the Isle of Conquest achievements listed Sclow. Win Isle of Conquest while controlling the Quarry, Oil Refinery, Shipyard, Siege Workshop and Hangar.  Mine Win Isle of Conquest while controlling the Quarry, Oil Refinery, Shipyard, Siege Workshop and Hangar.  Mine Win Isle of Conquest while controlling the Quarry, Oil Refinery, Shipyard, Siege Workshop and Hangar.  Mowed Down In Isle of Conquest, destroy 10 vehicles and 100 ylayers with turrets.  Resource Glut Win Isle of Conquest while your team controls the Quarry and Oil Refinery.  Blackrock Caverns Defeat Ascandant Lord Obsidius in Blackrock X X X Caverns.  Cataclysm Dungeon Hero Complete the heroic Cataclysm Dungeon achievements listed below.  Glory of the Cataclysm Hero Grim Batol Heroic: Blackrock Caverns Defeat Ascandant Lord Obsidius in Blackrock X X X Defeat Brindax in Grim Batol.  Heroic: Deadmines Defeat Ascandant Lord Obsidius in Blackrock X X X Defeat Brindax in Grim Batol.  Heroic: Lost City of the Tolivir Defeat In Batol on Heroic Difficulty.  Heroic: The Stonecore Heroic Cataclysm Dungeon achievement. Structure of the Tolivir Defeat Ascandant Lord Obsidius in Blackrock X X X X X X X X X X X X X X X X X X X					
In Isle of Conquest, kill 10 players with a Glaive   X   Thrower without dying   In a single Isle of Conquest battle, assault a base,   X   defend a base, destroy a vehicle and kill a player.   X   X   Master of Isle of Conquest Victory   X   Master of Isle of Conquest   X   Win Isle of Conquest   X   X   X   X   X   X   X   X   X					
Thrower without dying.  In a single lee of Conquest battle, assault a base, defend a base, destroy a vehicle and kill a player.  Complete 100 victories in Isle of Conquest.  X Win Isle of Conquest.  Master of Isle of Conquest  Complete the Isle of Conquest achievements listed below.  Mine  Min Isle of Conquest while controlling the Quarry, Oil Refinery, Shipyard, Siege Workshop and Hangar.  Win Isle of Conquest while controlling the Quarry, Oil Refinery, Shipyard, Siege Workshop and Hangar.  Win Isle of Conquest, destroy 10 vehicles and 100 players with turrets.  Resource Glut  Win Isle of Conquest, destroy 10 vehicles and 100 players with turrets.  Resource Glut  Win Isle of Conquest while your team controls the Quarry and Oil Refinery.  Win Isle of Conquest while your team controls the Quarry and Oil Refinery.  Defeat Ascandant Lord Obsidius in Blackrock  Caverns.  Cataclysm Dungeon Hero  Glory of the Cataclysm Hero  Glory of the Cataclysm Hero  Glory of the Cataclysm Hero  Grim Batol  Heroic: Blackrock Caverns  Defeat Ascendant Lord Obsidius in Blackrock  Caverns on Heroic Difficulty.  Defeat Ascendant Lord Obsidius in Blackrock  X X X  Caverns on Heroic Difficulty.  Defeat Ascendant Lord Obsidius in Blackrock  X X X  Caverns on Heroic Film Batol  Heroic: Shadowfang Keep  Defeat Ascendant Lord of Origination on Heroic Difficulty.  Defeat Rajh in Halls of Origination on Heroic Difficulty.  Defeat Rajh in Halls of Origination on Heroic Difficulty.  Defeat Ascendant Lord of South Wind in the Lost City of the Tol'vir on Heroic Difficulty.  Defeat High Priestess Azil in the Stonecore on Lost Heroic Prically in Her					
Isle of Conquest All-Star   In a single Isle of Conquest battle, assault a base, defend a base, destroy a vehicle and kill a player.	Glaive Grave		X		
Isle of Conquest Victory   Win Isle of Conquest   X   Select Conquest Victory   Master of Isle of Conquest   Win Isle of Conquest   X   Select   Complete the Isle of Conquest   X   Select	Isle of Conquest All-Star	In a single Isle of Conquest battle, assault a base,	X		
Sele of Conquest Victory   Master of Isle of Conquest   Complete the Isle of Conquest achievements listed   Selection   Sele	Isle of Conquest Veteran		X		
Master of Isle of Conquest  Master of Isle of Conquest  Master of Isle of Conquest  Min lead of Conquest while controlling the Quarry, Oil Refinery, Shipyard, Siege Workshop and Hangar.  Mine  Win Isle of Conquest while controlling the Quarry, Oil Refinery, Shipyard, Siege Workshop and Hangar.  Mine  Win Isle of Conquest while controlling the Quarry, Oil Refinery, Shipyard, Siege Workshop and Hangar.  Mowed Down  In Isle of Conquest while controlling the Quarry, Oil Refinery, Shipyard, Siege Workshop and Hangar.  Mowed Down  In Isle of Conquest while vour team controls the Quarry and Oil Refinery.  Resource Glut  Win Isle of Conquest while your team controls the Quarry and Oil Refinery.  Resource Glut  Win Isle of Conquest while your team controls the Quarry and Oil Refinery.  Complete the heroic Cataclysm dungeon achieve- ments listed below.  Complete every Cataclysm Dungeon achieve- ments listed below.  Complete the heroic Cataclysm Dungeon achieve- ments listed below.  Complete every Cataclysm Dungeon achieve- ments listed below.  Complete every Cataclysm Dungeon achieve- ments listed below.  Complete very Cataclysm Dungeon  Complete very Cataclysm Du					
Master of Isle of Conquest  Complete the Isle of Conquest achievements listed  below.  Mine  Win Isle of Conquest while controlling the Quarry, Oil Refinery, Shipyard, Siege Workshop and Hangar.  Mine  Win Isle of Conquest while controlling the Quarry, Oil Refinery, Shipyard, Siege Workshop and Hangar.  Mowed Down In Isle of Conquest, destroy 10 vehicles and 100 players with turrets.  Resource Glut Win Isle of Conquest while your team controls the Quarry and Oil Refinery.  Resource Glut Win Isle of Conquest while your team controls the Quarry and Oil Refinery.  Blackrock Caverns  Defeat Ascendant Lord Obsidius in Blackrock Caverns.  Cataclysm Dungeon Hero Complete every Cataclysm dungeon achievement.  Blackrock Caverns  Defeat Rajh in Halls of Origination.  Defeat Rajh in Halls of Origination.  Defeat Vanessa VanCleef in Deadmines on Heroic Difficulty.  Heroic: Iost City of the Tol'vir  Heroic: The Stonecore  Defeat Rajad in Halls of Origination on Heroic Difficulty.  Defeat Rajh in Halls of Origination on Heroic Difficulty.  Defeat Deadmines  Defeat Siamat, Lord of the South Wind in the Tol'vir  Heroic: The Stonecore  Defeat Asaad in the Vortex Pinnacle on Heroic Difficulty.  Defeat Siamat, Lord of the South Wind in the Tol'vir  Heroic: The Stonecore  Defeat Asaad in the Vortex Pinnacle on Heroic Difficulty.  Defeat Siamat, Lord of the South Wind in the Defeat Complete Very Com					
Mine Win Isle of Conquest while controlling the Quarry, Oil Refinery, Shipyard, Siege Workshop and Hangar.  Mine Win Isle of Conquest while controlling the Quarry, Oil Refinery, Shipyard, Siege Workshop and Hangar.  Mowed Down In Isle of Conquest, destroy 10 vehicles and 100 X players with turrets.  Resource Glut Win Isle of Conquest while your team controls the Quarry and Oil Refinery.  Resource Glut Win Isle of Conquest while your team controls the Quarry and Oil Refinery.  Resource Glut Win Isle of Conquest while your team controls the Quarry and Oil Refinery.  Resource Glut Win Isle of Conquest while your team controls the Quarry and Oil Refinery.  Caverns Defeat Ascendant Lord Obsidius in Blackrock X X X Caverns.  Cataclysm Dungeon Hero Complete the heroic Cataclysm dungeon achievements.  Glory of the Cataclysm Hero Grim Batol Defeat Rajh in Halls of Origination. X X X Defeat Rajh in Halls of Origination. X X X Defeat Ascendant Lord Obsidius in Blackrock X X X Caverns on Heroic Difficulty.  Heroic: Deadmines Defeat Erudax in Grim Batol on Heroic Difficulty.  Heroic: Halls of Origination Defeat Rajh in Halls of Origination on Heroic Difficulty.  Heroic: Halls of Origination Defeat Rajh in Halls of Origination on Heroic Difficulty.  Heroic: Cost City of the Defeat Siamat, Lord of the South Wind in the X X X Edeat Lost City of the Tol'vir on Heroic Difficulty.  Heroic: The Stonecore Defeat High Priestess Azil in the Stonecore on X X X Defeat Lord Codfrey in Shadowfang Keep on X X X Defeat Courant in Throne of the Tides on Heroic Difficulty.  Defeat Siamat, Lord of the South Wind in the X X X Defeat Courant in Throne of the Tides on Heroic Difficulty.  Defeat Siamat, Lord of the South Wind in the X X X Defeat Courant in Throne of the Tides on Heroic X X X Defeat High Priestess Azil in the Stonecore. X X X Defeat High Priestess Azil in the Stonecore. X X X The Vortex Pinnacle Defeat High Priestess Azil in the Stonecore. X X X The Vortex Pinnacle Defeat High Priestess Azil in the Stonecore. X X X Defeat Courant	Master of isle of Conquest		Λ		
Mine Win Isle of Conquest while controlling the Quarry, Oil Refinery, Shipyard, Siege Workshop and Hangar.  Mowed Down In Isle of Conquest, destroy 10 vehicles and 100 X players with turrets.  Resource Glut Win Isle of Conquest while your team controls the Quarry and Oil Refinery.  Resource Glut Win Isle of Conquest while your team controls the Quarry and Oil Refinery.  Resource Glut Win Isle of Conquest while your team controls the Quarry and Oil Refinery.  Blackrock Caverns Defeat Ascendant Lord Obsidius in Blackrock X X Caverns.  Cataclysm Dungeon Hero Complete the heroic Cataclysm dungeon achievements listed below.  Clory of the Cataclysm Hero Complete every Cataclysm Dungeon achievement. X X X X Defeat Ascendant Lord Obsidius in Blackrock X X X X X X X X X X X X X X X X X X X	Master of Isle of Conquest		X		
Mine Win Isle of Conquest while controlling the Quarry, Oil Refinery, Shipyard, Siege Workshop and Hangar.  Mowed Down In Isle of Conquest, destroy 10 vehicles and 100 X players with turrets.  Resource Glut Win Isle of Conquest while your team controls the Quarry and Oil Refinery.  Resource Glut Win Isle of Conquest while your team controls the Quarry and Oil Refinery.  Blackrock Caverns Defeat Ascendant Lord Obsidius in Blackrock X X Caverns.  Cataclysm Dungeon Hero Complete the heroic Cataclysm dungeon achievements listed below.  Glory of the Cataclysm Hero Grim Batol Defeat Erudax in Grim Batol.  Halls of Origination Defeat Rajh in Halls of Origination. X X X Caverns on Heroic Difficulty.  Heroic: Grim Batol Defeat Ascendant Lord Obsidius in Blackrock X X X X X X X X X X X X X X X X X X X	Mine			X	
Oil Refinery, Shipyard, Siege Workshop and Hangar.	Mine	9		Y	
Mowed Down players with turrets. Resource Glut Win Isle of Conquest, destroy 10 vehicles and 100 players with turrets. Resource Glut Win Isle of Conquest while your team controls the Quarry and Oil Refinery.  Resource Glut Win Isle of Conquest while your team controls the Quarry and Oil Refinery.  Blackrock Caverns Defeat Ascendant Lord Obsidius in Blackrock X X X Caverns.  Cataclysm Dungeon Hero Complete the heroic Cataclysm dungeon achievements listed below.  Glory of the Cataclysm Hero Complete every Cataclysm Dungeon achievement. X X X X Halls of Origination Defeat Erudax in Grim Batol. X X X X X X X X X X X X X X X X X X X	Willie	Oil Refinery, Shipyard, Siege Workshop and		A	
Resource Glut Win Isle of Conquest while your team controls the Quarry and Oil Refinery.  Resource Glut Win Isle of Conquest while your team controls the Quarry and Oil Refinery.  Blackrock Caverns Defeat Ascendant Lord Obsidius in Blackrock X X X Caverns.  Cataclysm Dungeon Hero Complete the heroic Cataclysm dungeon achievements listed below.  Glory of the Cataclysm Hero Complete every Cataclysm Dungeon achievement. X X X X X X X X X X X X X X X X X X X	Mowed Down	In Isle of Conquest, destroy 10 vehicles and 100	X		
Resource Glut Win Isle of Conquest while your team controls the Quarry and Oil Refinery.  Blackrock Caverns Defeat Ascendant Lord Obsidius in Blackrock X Caverns.  Cataclysm Dungeon Hero Complete the heroic Cataclysm dungeon achievement listed below.  Glory of the Cataclysm Hero Pefeat Erudax in Grim Batol. X X X A Halls of Origination Defeat Rajh in Halls of Origination. X X X A Heroic: Deadmines Defeat Ascendant Lord Obsidius in Blackrock X X X A Pheroic: Deadmines Defeat Ascendant Lord Obsidius in Blackrock X X X A Difficulty.  Heroic: Grim Batol Defeat Period Pefeat	Resource Glut	Win Isle of Conquest while your team controls the		X	
Blackrock Caverns  Defeat Ascendant Lord Obsidius in Blackrock Caverns.  Cataclysm Dungeon Hero Complete the heroic Cataclysm dungeon achievements listed below.  Glory of the Cataclysm Hero Grim Batol Defeat Erudax in Grim Batol. Neroic: Blackrock Caverns Defeat Ascendant Lord Obsidius in Blackrock Caverns on Heroic Difficulty.  Heroic: Deadmines Defeat Vanessa VanCleef in Deadmines on Heroic Difficulty.  Heroic: Halls of Origination Defeat Rajh in Halls of Origination on Heroic Difficulty.  Heroic: Lost City of the Tol'vir Heroic: Shadowfang Keep Defeat Lord Godfrey in Shadowfang Keep on Heroic Difficulty.  Heroic: The Stonecore Defeat Asaad in the Vortex Pinnacle Defeat Tol'vir.  Defeat Tol'vir Defeat Siamat, Lord of the South Wind in the Stonecore Defeat High Priestess Azil in the Stonecore. Defeat Ozumat in Throne of the Tol'vir.  Defeat Tol'vir.  Defeat Ozumat in Throne of the South Wind in the Lost City of the Tol'vir.  Defeat Asaad in the Vortex Pinnacle Defeat Asaad in the Vortex Pinnacle.  The Stonecore Defeat High Priestess Azil in the Stonecore.  Defeat High Priestess Azil in the Stonecore.  Defeat High Priestess Azil in the Stonecore.  The Vortex Pinnacle Defeat Asaad in the Vortex Pinnacle. Defeat Asaad in the Vortex Pinnacle.  The Vortex Pinnacle Defeat Asaad in the Vortex Pinnacle.  Defeat High Priestess Azil in the Stonecore.  X X X X X X X X X X X X X X X X X X	Resource Glut	Win Isle of Conquest while your team controls the		X	
Cataclysm Dungeon Hero  Glory of the Cataclysm Hero  Complete the heroic Cataclysm dungeon achievements listed below.  Complete every Cataclysm Dungeon achievement.  Grim Batol  Defeat Erudax in Grim Batol.  Navigaria  Defeat Rajh in Halls of Origination.  Heroic: Blackrock Caverns  Defeat Ascendant Lord Obsidius in Blackrock  Caverns on Heroic Difficulty.  Heroic: Grim Batol  Defeat Vanessa VanCleef in Deadmines on Heroic  Difficulty.  Defeat Rajh in Halls of Origination on Heroic Difficulty.  Navigaria  Heroic: Grim Batol  Defeat Erudax in Grim Batol on Heroic Difficulty.  Heroic: Halls of Origination  Defeat Arajh in Halls of Origination on Heroic Difficulty.  Heroic: Lost City of the  Defeat Rajh in Halls of Origination on Heroic Difficulty.  Heroic: Lost City of the  Defeat Siamat, Lord of the South Wind in the  Tol'vir  Heroic: The Stonecore  Defeat High Priestess Azil in the Stonecore on  Heroic: Throne of the Tides  Defeat Ozumat in Throne of the Tides on Heroic  Defeat Ozumat in Throne of the Tol'vir.  The Stonecore  Defeat High Priestess Azil in the Stonecore.  X  X  X  X  X  X  X  X  X  X  X  X  X	Blackrock Caverns	Defeat Ascendant Lord Obsidius in Blackrock	X	X	
Glory of the Cataclysm Hero Grim Batol Defeat Erudax in Grim Batol. X X Halls of Origination Defeat Rajh in Halls of Origination. X X X Heroic: Blackrock Caverns Defeat Ascendant Lord Obsidius in Blackrock X X Caverns on Heroic Difficulty.  Heroic: Grim Batol Defeat Vanessa VanCleef in Deadmines on Heroic Difficulty. X X Heroic: Grim Batol Defeat Erudax in Grim Batol on Heroic Difficulty. X X Heroic: Halls of Origination Defeat Rajh in Halls of Origination on Heroic Difficulty. X X Heroic: Lost City of the Defeat Siamat, Lord of the South Wind in the X X Heroic: Shadowfang Keep Defeat Lord Godfrey in Shadowfang Keep on X Heroic: The Stonecore Defeat High Priestess Azil in the Stonecore on X X Heroic: Throne of the Tides Defeat Siamat, Lord of the South Wind in the X X  Lost City of the Tol'vir Defeat Ozumat in Throne of the Tides on Heroic X  Lost City of the Tol'vir. Defeat Siamat, Lord of the South Wind in the X X  Throne of the Tides Defeat Asaad in the Vortex Pinnacle X X  Throne of the Tides Defeat Asaad in the Vortex Pinnacle X X  Throne of the Tides Defeat Asaad in the Vortex Pinnacle X X  Throne of the Tides Defeat Asaad in the Vortex Pinnacle X X  Throne of the Tides Defeat Asaad in the Vortex Pinnacle X X  Throne of the Tides Defeat Asaad in the Vortex Pinnacle X X  Throne of the Tides Defeat Asaad in the Vortex Pinnacle X X  Throne of the Tides Defeat Asaad in the Vortex Pinnacle X X  Throne of the Tides Defeat Asaad in Throne of the Tides X X	Cataclysm Dungeon Hero	Complete the heroic Cataclysm dungeon achieve-	X		
Grim Batol Defeat Erudax in Grim Batol. X X X Halls of Origination Defeat Rajh in Halls of Origination. X X X X X X X X X X X X X X X X X X X	Glory of the Cataclysm Hero		Y		
Halls of Origination  Defeat Rajh in Halls of Origination.  Heroic: Blackrock Caverns  Defeat Ascendant Lord Obsidius in Blackrock Caverns on Heroic Difficulty.  Heroic: Deadmines  Defeat Vanessa VanCleef in Deadmines on Heroic Difficulty.  Heroic: Grim Batol Defeat Erudax in Grim Batol on Heroic Difficulty.  Heroic: Halls of Origination Defeat Rajh in Halls of Origination on Heroic Difficulty.  Heroic: Lost City of the Tol'vir Lost City of the Tol'vir on Heroic Difficulty.  Heroic: Shadowfang Keep Defeat Lord Godfrey in Shadowfang Keep on Heroic: The Stonecore Defeat High Priestess Azil in the Stonecore on Heroic: The Vortex Pinnacle Defeat Ozumat in Throne of the Tides on Heroic Defeat Siamat, Lord of the South Wind in the Lost City of the Tol'vir Defeat Siamat, Lord of the South Wind in the Defeat Ozumat in Throne of the South Wind in the Lost City of the Tol'vir Defeat Siamat, Lord of the South Wind in the Defeat Ozumat in Throne of the Tides on Heroic Difficulty.  Lost City of the Tol'vir Defeat Siamat, Lord of the South Wind in the Lost City of the Tol'vir Defeat Asaad in the Vortex Pinnacle Defeat Asaad in the Vortex Pinnacle.  The Stonecore Defeat High Priestess Azil in the Stonecore.  A X  X  X  X  X  X  X  X  X  X  X  X  X				v	
Heroic: Blackrock Caverns  Defeat Ascendant Lord Obsidius in Blackrock Caverns on Heroic Difficulty.  Heroic: Deadmines  Defeat Vanessa VanCleef in Deadmines on Heroic Difficulty.  Heroic: Grim Batol Defeat Erudax in Grim Batol on Heroic Difficulty.  Kand Standard					
Caverns on Heroic Difficulty.  Heroic: Deadmines  Defeat Vanessa VanCleef in Deadmines on Heroic Difficulty.  Heroic: Grim Batol Defeat Erudax in Grim Batol on Heroic Difficulty.  Heroic: Halls of Origination Defeat Rajh in Halls of Origination on Heroic Difficulty.  Heroic: Lost City of the Defeat Siamat, Lord of the South Wind in the Tol'vir Lost City of the Tol'vir on Heroic Difficulty.  Heroic: Shadowfang Keep Defeat Lord Godfrey in Shadowfang Keep on Heroic: The Stonecore Defeat High Priestess Azil in the Stonecore on Heroic: The Vortex Pinnacle Defeat Asaad in the Vortex Pinnacle on Heroic Difficulty.  Heroic: Throne of the Tides Defeat Ozumat in Throne of the Tides on Heroic The Stonecore Defeat High Priestess Azil in the Stonecore.  X X X X X X X X X X X X X X X X X X		·			
Heroic: Deadmines  Defeat Vanessa VanCleef in Deadmines on Heroic Difficulty.  Heroic: Grim Batol Defeat Erudax in Grim Batol on Heroic Difficulty.  Heroic: Halls of Origination Defeat Rajh in Halls of Origination on Heroic Difficulty.  Heroic: Lost City of the Defeat Siamat, Lord of the South Wind in the X X X Tol'vir Heroic: Shadowfang Keep Defeat Lord Godfrey in Shadowfang Keep on Heroic: Difficulty.  Heroic: The Stonecore Defeat High Priestess Azil in the Stonecore on Heroic: The Vortex Pinnacle Defeat Asaad in the Vortex Pinnacle on Heroic Difficulty.  Heroic: Throne of the Tides Defeat Ozumat in Throne of the Tides on Heroic The Stonecore Defeat High Priestess Azil in the Stonecore.  X X X X X X X X X X X X X X X X X X	Heroic: Blackrock Caverns		X	X	
Heroic: Grim Batol Defeat Erudax in Grim Batol on Heroic Difficulty. X X X Heroic: Halls of Origination Defeat Rajh in Halls of Origination on Heroic Difficulty. X X X Heroic: Lost City of the Defeat Siamat, Lord of the South Wind in the X X X Tol'vir Lost City of the Tol'vir on Heroic Difficulty. Heroic: Shadowfang Keep Defeat Lord Godfrey in Shadowfang Keep on X Heroic Difficulty. Heroic: The Stonecore Defeat High Priestess Azil in the Stonecore on X Heroic: The Vortex Pinnacle Defeat Asaad in the Vortex Pinnacle on Heroic X X Difficulty. Heroic: Throne of the Tides Defeat Ozumat in Throne of the Tides on Heroic X X X Difficulty.  Lost City of the Tol'vir Defeat Siamat, Lord of the South Wind in the X Lost City of the Tol'vir. The Stonecore Defeat High Priestess Azil in the Stonecore. X X X The Vortex Pinnacle Defeat Asaad in the Vortex Pinnacle. X X X X X X X X X X X X X X X X X X X	Heroic: Deadmines	Defeat Vanessa VanCleef in Deadmines on Heroic	X	X	
Heroic: Halls of Origination Defeat Rajh in Halls of Origination on Heroic Difficulty.  Heroic: Lost City of the Defeat Siamat, Lord of the South Wind in the Tol'vir Lost City of the Tol'vir on Heroic Difficulty.  Heroic: Shadowfang Keep Defeat Lord Godfrey in Shadowfang Keep on X Heroic Difficulty.  Heroic: The Stonecore Defeat High Priestess Azil in the Stonecore on X Heroic Difficulty.  Heroic: The Vortex Pinnacle Defeat Asaad in the Vortex Pinnacle on Heroic X Difficulty.  Heroic: Throne of the Tides Defeat Ozumat in Throne of the Tides on Heroic X Difficulty.  Lost City of the Tol'vir Defeat Siamat, Lord of the South Wind in the X X Cost City of the Tol'vir.  The Stonecore Defeat High Priestess Azil in the Stonecore.  Throne of the Tides Defeat Asaad in the Vortex Pinnacle.  Throne of the Tides Defeat Ozumat in Throne of the Tides.  X X X X X X X X X X X X X X X X X X X	Heroic: Grim Batol		X	X	
ficulty.  Heroic: Lost City of the Defeat Siamat, Lord of the South Wind in the X X X  Lost City of the Tol'vir on Heroic Difficulty.  Heroic: Shadowfang Keep Defeat Lord Godfrey in Shadowfang Keep on X Heroic Difficulty.  Heroic: The Stonecore Defeat High Priestess Azil in the Stonecore on X Heroic Difficulty.  Heroic: The Vortex Pinnacle Defeat Asaad in the Vortex Pinnacle on Heroic X Difficulty.  Heroic: Throne of the Tides Defeat Ozumat in Throne of the Tides on Heroic X Difficulty.  Lost City of the Tol'vir Defeat Siamat, Lord of the South Wind in the X Lost City of the Tol'vir.  The Stonecore Defeat High Priestess Azil in the Stonecore. X X X Throne of the Tides Defeat Ozumat in Throne of the Tides. X X X X X X X X X X X X X X X X X X X		v			
Heroic: Lost City of the Tol'vir Defeat Siamat, Lord of the South Wind in the Tol'vir Defeat City of the Tol'vir on Heroic Difficulty.  Heroic: Shadowfang Keep Defeat Lord Godfrey in Shadowfang Keep on X Heroic Difficulty.  Heroic: The Stonecore Defeat High Priestess Azil in the Stonecore on X Heroic Difficulty.  Heroic: The Vortex Pinnacle Defeat Asaad in the Vortex Pinnacle on Heroic X Difficulty.  Heroic: Throne of the Tides Defeat Ozumat in Throne of the Tides on Heroic X Difficulty.  Lost City of the Tol'vir Defeat Siamat, Lord of the South Wind in the X Lost City of the Tol'vir.  The Stonecore Defeat High Priestess Azil in the Stonecore. X X X Throne of the Tides Defeat Ozumat in Throne of the Tides. X X X X X X X X X X X X X X X X X X X	Heroic. Hans of Origination		Λ	Λ	
Heroic: Shadowfang Keep  Defeat Lord Godfrey in Shadowfang Keep on X Heroic Difficulty.  Heroic: The Stonecore  Defeat High Priestess Azil in the Stonecore on X Heroic Difficulty.  Heroic: The Vortex Pinnacle  Defeat Asaad in the Vortex Pinnacle on Heroic X X Difficulty.  Heroic: Throne of the Tides  Defeat Ozumat in Throne of the Tides on Heroic X X X Difficulty.  Lost City of the Tol'vir  Defeat Siamat, Lord of the South Wind in the X X X Lost City of the Tol'vir.  The Stonecore  Defeat High Priestess Azil in the Stonecore.  Throne of the Tides  Defeat Asaad in the Vortex Pinnacle.  X X X X X X X X X X X X X X X X X X X		Defeat Siamat, Lord of the South Wind in the	X	X	
Heroic: The Stonecore  Defeat High Priestess Azil in the Stonecore on X Heroic Difficulty.  Heroic: The Vortex Pinnacle  Defeat Asaad in the Vortex Pinnacle on Heroic X Difficulty.  Heroic: Throne of the Tides  Defeat Ozumat in Throne of the Tides on Heroic X X X Difficulty.  Lost City of the Tol'vir  Defeat Siamat, Lord of the South Wind in the X X X Lost City of the Tol'vir.  The Stonecore  Defeat High Priestess Azil in the Stonecore. X X X X X X X X X X X X X X X X X X X			X	X	
Heroic: The Vortex Pinnacle  Defeat Asaad in the Vortex Pinnacle on Heroic  Difficulty.  Defeat Ozumat in Throne of the Tides on Heroic  Defeat Ozumat in Throne of the Tides on Heroic  Defeat Siamat, Lord of the South Wind in the X X X Lost City of the Tol'vir.  The Stonecore  Defeat High Priestess Azil in the Stonecore.  The Vortex Pinnacle  Defeat Asaad in the Vortex Pinnacle.  Defeat Ozumat in Throne of the Tides.  X X X X X X X X X X X X X X X X X X X	Heroic: The Stonecore		X	X	
Heroic: Throne of the Tides Defeat Ozumat in Throne of the Tides on Heroic X Difficulty.  Lost City of the Tol'vir Defeat Siamat, Lord of the South Wind in the X Lost City of the Tol'vir.  The Stonecore Defeat High Priestess Azil in the Stonecore. X X X The Vortex Pinnacle Defeat Asaad in the Vortex Pinnacle. X X X Throne of the Tides Defeat Ozumat in Throne of the Tides. X X	Heroic: The Vortex Pinnacle	Heroic Difficulty.		X	
		Difficulty.			
Lost City of the Tol'vir.  The Stonecore Defeat High Priestess Azil in the Stonecore. X X X  The Vortex Pinnacle Defeat Asaad in the Vortex Pinnacle. X X  Throne of the Tides Defeat Ozumat in Throne of the Tides. X X	Heroic: Throne of the Tides		X	X	
The Stonecore Defeat High Priestess Azil in the Stonecore. X X The Vortex Pinnacle Defeat Asaad in the Vortex Pinnacle. X X Throne of the Tides Defeat Ozumat in Throne of the Tides. X X	Lost City of the Tol'vir		X	X	
The Vortex Pinnacle Defeat Asaad in the Vortex Pinnacle. X X X Throne of the Tides Defeat Ozumat in Throne of the Tides. X X	The Stonecore		X	X	
Throne of the Tides Defeat Ozumat in Throne of the Tides. X X					
Blackwing Descent Deteat the bosses in Blackwing Descent X X	Blackwing Descent	Defeat the bosses in Blackwing Descent.	X	X	

Table 7: Complete listing of WoW achievements with coding, continues to next page  $\,$ 

Title	Description	Achievement	Social	Immersion
Double Dragon	Kill 6 Twilight Fiends in the Twilight Realm and then defeat Valiona and Theralion in the Bastion of Twilight.	X	X	
Glory of the Cataclysm Raider	Complete the Cataclysm raid achievements listed below.	X		
Heroic: Al'Akir	Defeat Al'Akir in the Throne of the Four Winds on Heroic Difficulty.	X	X	
Heroic: Ascendant Council	Defeat the Ascendant Council in the Bastion of	X	X	
Heroic: Atramedes	Twilight on Heroic Difficulty.  Defeat Atramedes in Blackwing Descent on Heroic	X	X	
Heroic: Chimaeron	Difficulty.  Defeat Chimaeron in Blackwing Descent on Heroic	X	X	
Heroic: Cho'gall	Difficulty.  Defeat Cho'gall in the Bastion of Twilight on	X	X	
Heroic: Conclave of Wind	Heroic Difficulty.  Defeat the Conclave of Wind in the Throne of the	X	X	
Heroic: Halfus Wyrm-	Four Winds on Heroic Difficulty.  Defeat Halfus Wyrmbreaker in the Bastion of	X	X	
breaker Heroic: Magmaw	Twilight on Heroic Difficulty.  Defeat Magmaw in Blackwing Descent on Heroic	X	X	
Heroic: Maloriak	Difficulty. Defeat Maloriak in Blackwing Descent on Heroic	X	X	
Heroic: Nefarian	Difficulty.  Defeat Nefarian in Blackwing Descent on Heroic	X	X	
Heroic: Omnotron Defense	Difficulty. Defeat the Omnotron Defense System in Black-	X	X	
System Heroic: Sinestra	wing Descent on Heroic Difficulty.  Defeat Sinestra in the Bastion of Twilight on	X	X	
	Heroic Difficulty.			
Heroic: Valiona and Theralion	Defeat Valiona and Theralion in the Bastion of Twilight on Heroic Difficulty.	X	X	
Keeping it in the Family	Damage Nefarian below 50% health before he lands for the final confrontation and then defeat Nefarian in Blackwing Descent.	X	X	
The Bastion of Twilight	Defeat the bosses in the Bastion of Twilight.	X	X	
Throne of the Four Winds	Defeat the bosses in Throne of the Four Winds.	X	X	
Explore Deepholm	Explore Deepholm, revealing the covered areas of the world map.			X
Explore Hyjal	Explore Hyjal, revealing the covered areas of the world map.			X
Explore Twilight Highlands	Explore Twilight Highlands, revealing the covered areas of the world map.			X
Explore Uldum	Explore Uldum, revealing the covered areas of the world map.			X
Explore Vashj'ir	Explore Vashj'ir, revealing the covered areas of the world map.			X
From Hell's Heart I Stab at	Defeat the Whale Shark in Vashj'ir (despite or			X
Thee Surveying the Damage	perhaps because of the fact that he drops no loot). Explore the following areas in Kalimdor and the			X
Surveying the Damage	Eastern Kingdoms to see the changes wrought by the Cataclysm.			Α
Beware of the 'Unbeatable?' Pterodactyl	Complete the jousting quests in Mount Hyjal up to and including Egg Wave.	X		
Breaking Out of Tol Barad	Complete 100 daily quests in Tol Barad.	X		
Coming Down the Mountain	Complete 115 quests in Mount Hyjal.	X		
Deep into Deepholm	Complete 110 quests in Deepholm.	X		
Fading into Twilight	Complete 120 quests in Twilight Highlands.	X		
In a Thousand Years Even You Might be Worth Some- thing	Complete the Coffer of Promise quests in Uldum up to and including Harrison Jones and the Temple of Uldum.	X		

Title	Description	Achievement	Social	Immersion
Loremaster of Cataclysm	Complete the Cataclysm quest achievements listed below.	X		
Loremaster of Cataclysm	Complete the Cataclysm quest achievements listed below.	X		
Round Three. Fight!	Complete the Crucible of Carnage quests in Twilight Highlands up to and including The Twilight Terror!	X		
Sinking into Vashj'ir	Complete 130 quests in Vashj'ir.	X		
Sinking into Vashj'ir	Complete 130 quests in Vashj'ir.	X		
Unearthing Uldum	Complete 105 quests in Uldum.	X		
Artisan in Archaeology	Obtain 300 skill points in archaeology.			X
Expert in Archaeology	Obtain 225 skill points in archaeology.			X
Grand Master in Archaeology	Obtain 450 skill points in archaeology.			X
I Had It in My Hand	Find a rare artifact.			X
Illustrious Grand Master in Archaeology	Obtain 525 skill points in archaeology.			X
It Belongs in a Museum!	Find 20 rare artifacts.			X
Journeyman in Archaeology	Obtain 150 skill points in archaeology.			X
Kings Under the Mountain	Discover the following artifacts of the Dark Iron thanes.			X
Master in Archaeology	Obtain 375 skill points in archaeology.			X
Seven Scepters	Recover the following scepters from the various races of Azeroth.			X
What was Briefly Yours is Now Mine	Find 10 rare artifacts.			X
Dragonmaw Clan	Earn exalted status with the Dragonmaw Clan.	X		X
One Hump or Two?	Obtain a camel mount in Uldum (with just one hump).	X		
Ramkahen	Earn exalted status with the Ramkahen Tol'vir.	X		X
The Earthen Ring	Earn exalted status with the Earthen Ring.	X		X
The Guardians of Hyjal	Earn exalted status with the Guardians of Hyjal.	X		X
Therazane	Earn exalted status with Therazane.	X		X
Wildhammer Clan	Earn exalted status with the Wildhammer Clan.	X		X
Ashenvale Quests	Complete 70 quests in Ashervale.	X		
Ashenvale Quests Azshara Quests	Complete 62 quests in Ashenvale. Complete 100 quests in Azshara.	X X		
Bloodmyst Isle Quests	Complete 60 quests in Bloodmyst Isle.	X		
Darkshore Quests	Complete 90 quests in Darkshore.	X		
Desolace Quests	Complete 55 quests in Desolace.	X		
Dustwallow Marsh Quests	Complete 60 quests in Dustwallow Marsh.	X		
Dustwallow Marsh Quests	Complete 48 quests in Dustwallow Marsh.	X		
Felwood Quests	Complete 55 quests in Felwood.	X		
Feralas Quests	Complete 40 quests in Feralas.	X		
Feralas Quests Loremaster of Kalimdor	Complete 45 quests in Feralas. Complete the Kalimdor quest achievements listed	X X		
Loremaster of Kalimdor	below.  Complete the Kalimdor quest achievements listed	X		
	below.			
Northern Barrens Quests	Complete 10 quests in Northern Barrens.	X		
Silithus Quests Southern Barrens Quests	Complete 19 quests in Silithus. Complete 50 quests in Southern Barrens.	X X		
Southern Barrens Quests  Southern Barrens Quests	Complete 40 quests in Southern Barrens.	X		
Stonetalon Mountains Quests	Complete 55 quests in Stonetalon Mountains.	X		
Stonetalon Mountains Quests	Complete 40 quests in Stonetalon Mountains.	X		
Tanaris Quests	Complete 40 quests in Tanaris.	X		
Thousand Needles Quests	Complete 40 quests in Tanaris.  Complete 60 quests in Thousand Needles.	X		
Un'Goro Crater Quests	Complete 41 quests in Un'Goro Crater.	X		
Winterspring Quests	Complete 58 quests in Winterspring.	X		

Complete 58 quests in Winterspring. X

Table 7: Complete listing of WoW achievements with coding