Modeling User Search-Behavior for Masquerade Detection

Malek Ben Salem¹ and Shlomo Hershkop¹ Salvatore J. Stolfo¹

Columbia University, New York NY 10027, USA, {malek,shlomo,sal}@cs.columbia.edu

Abstract. Masquerade attacks are a common security problem that is a consequence of identity theft. Prior work has focused on user command modeling to identify abnormal behavior indicative of impersonation. This paper extends prior work by modeling user search behavior to detect deviations indicating a masquerade attack. We hypothesize that each individual user knows their own file system well enough to search in a limited, targeted and unique fashion in order to find information germane to their current task. Masqueraders, on the other hand, will likely not know the file system and layout of another user's desktop, and would likely search more extensively and broadly in a manner that is different than the victim user being impersonated. We extend prior research by devising taxonomies of UNIX commands and Windows applications that are used to abstract sequences of user commands and actions. The experimental results show that modeling search behavior reliably detects all masqueraders with a very low false positive rate of 0.13%, far better than prior published results. The limited set of features used for search behavior modeling also results in large performance gains over the same modeling techniques that use larger sets of features.

1 Introduction

The masquerade attack is a class of attacks, in which a user of a system illegitimately poses as, or assumes the identity of another legitimate user. Identity theft in financial transaction systems is perhaps the best known example of this type of attack. Masquerade attacks are extremely serious, especially in the case of an insider who can cause considerable damage to an organization. The insider attack detection problem remains one of the more important research areas requiring new insights to mitigate against this threat.

A common approach to counter this type of attack, which has been the subject of prior research, is to apply machine learning algorithms that produce classifiers which can identify suspicious behaviors that may indicate malfeasance of an impostor. We do not focus on whether an access by some user is authorized since we assume that the masquerader does not attempt to escalate the privileges of the stolen identity, rather the masquerader simply accesses whatever the victim can access. However, we conjecture that the masquerader is unlikely

to know the victim's search behavior when using their own system which complicates their task to mimic the user. It is this key assumption that we rely upon in order to detect a masquerader. The conjecture is backed up with real user studies. 48 users were monitored for 7 days on average to produce more than 10 GBytes of data that we analyzed and modeled. The results show that indeed users display considerably different search behavior, and that that behavior is an effective tool to detect masqueraders. After all, a user will search within an environment they have created. We assume the attacker has little to no knowledge of that environment and that lack of knowledge will be revealed by the masquerader's abnormal search behavior. Thus, our focus in this paper is on monitoring a user's behavior in real time to determine whether current user actions are consistent with the user's historical behavior, primarily focused on their unique search behavior. The far more challenging problems of thwarting mimicry attacks and other obfuscation techniques are beyond the scope of this paper.

Masquerade attacks can occur in several different ways. In general terms, a masquerader may get access to a legitimate user's account either by stealing a victim's credentials, or through a break in and installation of a rootkit or key logger. In either case, the user's identity is illegitimately acquired. Another perhaps more common case is laziness and misplaced trust by a user, such as the case when a user leaves his or her terminal or client open and logged in allowing any nearby co-worker to pose as a masquerader. In the first two cases, the identity thief must log in with the victim's credentials and begin issuing commands within the bounds of one user session. We conjecture that legitimate users initiate the same repeated commands each time they log in to set their environment before using it, initiate some set of applications (read email, open a browser, or start a chat session) and similarly, clean up and shut down applications when they log off. Such repeated behaviors constitute a profile that can be modeled and used to check the authenticity of a user session early before significant damage is done. The case of hijacking a user's session is perhaps a bit more complicated. In either case, a monitoring system ought to detect any significant deviations from a user's typical profiled behaviors in order to detect a likely masquerade attack. Ideally, we seek to detect a possible masquerader at any time during a session.

In this paper we extend prior work on modeling user command sequences for masquerade detection. Previous work has focused on auditing and modeling sequences of user commands including work on enriching command sequences with information about arguments of commands [20, 13, 23]. We propose an approach to profile a user's behavior based on a 'taxonomy' of UNIX commands and Windows applications. The taxonomy abstracts the audit data and enriches the meaning of a user's profile, thus helping reveal the user's intent. Hence, commands or applications that perform similar types of actions are grouped together in one category making profiled sequences more abstract and meaningful. Most importantly, the use of the taxonomy significantly reduces the dimensionality of the feature space, and thereby reducing the complexity of the computa-

tion. Furthermore, modeling sequences of commands is complicated whenever "Never-Before-Seen-Commands" are observed. A command taxonomy reduces this complexity, since any distinct command is replaced by its category, which is very likely to have been observed in the past. Commands are thus assigned a type, and the sequence of command types is modeled rather than individual commands.

One particular type of command is *information gathering* commands, i.e. search commands. We conjecture that a masquerader is unlikely to have the depth of knowledge of the victim's machine (files, locations of important directories, available applications, etc.), and hence, a masquerader would likely first perform information gathering and search commands before initiating specific actions. To this extent, we conduct a second set of experiments using a Windows data set that we have gathered in our department. We model search behavior in Windows and test our modeling approach using our own data, which we claim is more suitable for evaluating masquerade attack detection methods.

1.1 Contributions

The contributions of this work are:

- A taxonomy of Windows applications and DLLs and a similar taxonomy of Linux and Unix user commands: The taxonomies are used to abstract and enrich the meaning of user activities performed on the host system. This abstraction enables the reduction of features used for user behavior profiling, and therefore a significant decrease in computational complexity. As a by-benefit, it also eliminates a problem known as "'Never-Before-Seen-Commands", which has a negative impact on the accuracy of any classifier.
- A small set of search-related features for masquerade attack detection: The limited number of features reduces the amount of sampling required to collect training data. Reducing the high-dimensional modeling space to a low-dimensional one allows for the improvement of both accuracy and performance over prior approaches. We shall use standard machine learning techniques to evaluate the performance of a system composed of these features. Other work has evaluated alternative algorithms. Our focus in this work is on the features that are modeled. The best masquerade attack detection accuracy using a modern ML algorithm, Support Vector Machines (SVMs). SVM models are easy to update, providing an efficient deployable host monitoring system.
- A Windows data set collected specifically to study the masquerade attack detection problem as opposed to the author identification problem: The data set consists of normal user data collected from a homogeneous user group of 48 individuals as well as simulated masquerader data from 14 different individuals. The data set collected on Windows XP machines is the first publicly available data set for masquerade attack detection since the Schonlau dataset [19].

1.2 Paper Outline

In section 2 of this paper, we briefly present the results of prior research work on masquerade detection. Section 3 expands on the objective and the approach taken in this work, and presents the experiments conducted to evaluate whether a command taxonomy impacts the efficacy of user behavior models. In section 4, we present our home-gathered dataset which we call the RUU dataset. In section 5, we discuss experiments conducted by modeling search behavior using the RUU dataset. In Section 6, we discuss potential limitations of our approach and how such limitations could be overcome. Finally Section 7 concludes the paper by summarizing our results and contributions, and presenting our ongoing work to improve and better evaluate the proposed modeling approach.

2 Related Work

In the general case of computer user profiling, the entire audit source can include information from a variety of sources, such as command line calls issued by users, system calls monitoring for unusual application use/events, database/file accesses, and the organization policy management rules and compliance logs. The type of analysis used is primarily the modeling of statistical features, such as the frequency of events, the duration of events, the co-occurrence of multiple events combined through logical operators, and the sequence or transition of events. However, most of this work failed to reveal or clarify the user's intent when issuing commands or running processes. The focus is primarily on accurately detecting change or unusual command sequences. In this section, we focus on the approaches reported in the literature that profile users by the commands they issue.

Schonlau et al. [20] applied six masquerade detection methods to a data set of "truncated" UNIX commands for 70 users collected over a several month period. Each user had 15,000 commands collected over a period of time ranging between a few days and several months [19]. 50 users were randomly chosen to serve as intrusion targets. The other 20 users were used as masqueraders. The first 5000 commands for each of the 50 users were left intact or "clean", the next 10,000 commands were randomly injected with 100-command blocks issued by the 20 masquerade users. The commands have been inserted at the beginning of a block, so that if a block is contaminated, all of its 100 commands are inserted from another user's list of executed commands. The complete data set and more information about it can be found at http://www.schonlau.net. The objective was to accurately detect the "dirty" blocks and classify them as masquerader blocks. It is important to note that this dataset does not constitute ground truth masquerade data, but rather simulates impersonation.

The first detection method applied by Schonlau et al. for this task, called "uniqueness", relies on the fact that half of the commands in the training data are unique and many more are unpopular amongst the users. Another method investigated was the Bayes one-step Markov approach. It is based on one step transitions from one command to the next. The approach, due to DuMouchel

(1999), uses a Bayes factor statistic to test the null hypothesis that the observed one-step command transition probabilities are consistent with the historical transition matrix.

A hybrid multi-step Markov method has also been applied to this dataset. When the test data contain many commands unobserved in the training data, a Markov model is not usable. Here, a simple independence model with probabilities estimated from a contingency table of users versus commands may be more appropriate. The method used automatically toggles between a Markov model and an independence model generated from a multinomial random distribution as needed, depending on whether the test data are "usual", i.e. the commands have been previously seen, or "unusual", i.e. Never-Before-Seen Commands (NB-SCs). We note with interest that our taxonomy of commands reduces, if not entirely eliminates, the problem of modeling "Never-Before-Seen-Commands" since any command is likely to be categorized in one of the known classes specified in the taxonomy. Hence, although a specific command may never have been observed, members of its class probably were.

IPAM (Incremental Probabilistic Action Modeling), another method applied on the same dataset, and used by Davidson & Hirsch to build an adaptive command line interface, is also based on one-step command transition probabilities estimated from the training data [10, 9]. A compression method has been also applied to the Schonlau data set based on the premise that test data appended to historical training data compress more readily when the test data stems indeed from the same user rather than from a masquerader, and was implemented through the UNIX tool compress which implements a modified Lempel-Ziv algorithm. A sequence-match approach has been presented by Lane & Brodley [11]. For each new command, a similarity measure between the 10 most recent commands and a user's profile is computed.

A method, that is significantly different from other intrusion detection technologies, was presented by Coull et al. [7]. The method is known as semi-global alignment and is a modification of the Smith-Waterman local alignment algorithm. The authors enhanced the method and presented a sequence alignment method using a binary scoring and a signature updating scheme to cope with concept drift [8]. This paper also introduces the notion of grouping commands into categories and modeling sequences of these groups. Their grouping of commands for Unix shells is not a complete taxonomy as provided in our work. Their results showed a degradation of performance counter to what we report here. This paper shows no significant loss of information when using the taxonomy. Moreover, it shows significant efficiency improvement when modeling sequences of categories of commands or Windows applications as opposed to modeling sequences of simple commands, due to the significant reduction of the number of features modeled. This is even more significant in Windows than in Unix, as there are thousands of Windows applications versus hundreds of Unix commands. The efficiency improvements makes the method practical in a real-world sensor.

Table 1. Summary of accuracy performance of Anomaly Detectors Using the Schonlau Data Set

Method	True Pos. (%)	False Pos.(%)
Uniqueness [20]	39.4	1.4
Bayes one-step Markov [20]	69.3	6.7
Hybrid multi-step Markov [20]	49.3	3.2
Compression [20]	34.2	5.0
Sequence Match [11, 20]	26.8	3.7
IPAM [10, 9, 20]	41.1	2.7
Naïve Bayes (Updating) [13]	61.5	1.3
Naïve Bayes (No Upd.) [13]	66.2	4.6
Semi-Global Alignment [7]	75.8	7.7
Sequence Alignment (Updating) [8]	68.6	1.9
Eigen Co-occurrence Matrix [16]	72.3	2.5

Oka et al. [17,16] had the intuition that the dynamic behavior of a user appearing in a sequence can be captured by correlating not only connected events, but also events that are not adjacent to each other while appearing within a certain distance (non-connected events). Based on that intuition they have developed the layered networks approach based on the Eigen Co-occurrence Matrix (ECM).

Maxion and Townsend [13] applied a naïve Bayes classifier, which has been widely used in text classification tasks, and they provided a thorough and detailed investigation of classification errors [14] highlighting why some masquerade victims are more vulnerable than others, and why some masqueraders are more successful than others. Maxion and Townsend also designed a new experiment, which they called the "1v49" experiment, in order to conduct this error analysis. Another approach called a self-consistent naïve Bayes classifier was proposed by Yung [24] and applied on the same data set. Wang and Stolfo used a naïve Bayes classifier and a Support Vector Machine (SVM) to detect masqueraders [23]. Their experiments confirmed, that for masquerade detection, one-class training is as effective as two class training.

These specific algorithms and the results achieved for the Schonlau dataset appear in Table 1 (with True Positive rates displayed rather than True Negatives). Performance is shown to range from 1.3% - 7.7% False Positive rates, with a False Negative rate ranging from 24.2% to 73.2% (alternatively, True Positive rates from 26.8% to 75.8%). Clearly, these results are far from ideal. The problem of effective and practical masquerade detection remains quite challenging.

Finally, Maloof and Stephens proposed a general system for detecting malicious insider activities by specifically violations of "Need-to-Know" policy [12]. Although the work is not aimed directly at masquerade detection, such a system may reveal actions of a masquerader. They define certain scenarios of bad behavior and combine evidence from 76 sensors to identify whether a user is malicious or not.

3 Objective and Approach

When dealing with the masquerader attack detection problem, it is important to remember that the attacker has already obtained credentials to access a system. When presenting the stolen credentials, the attacker is then a legitimate user with the same access rights as the victim user. Ideally, monitoring a user's actions after being granted access is required in order to detect such attacks. Furthermore, if we can model the user's intent, we may better determine if the actions of a user are malicious or not. We have postulated that certain classes of user commands reveal user intent. For instance, search should be an interesting behavior to monitor since it indicates the user lacks information they are seeking. Although user search behavior has been studied in the context of web usage mining [3, 2, 15], it has not been used in the context of intrusion detection. We define a taxonomy of commands to readily identify and model search behavior which appear using a variety of system-level and application-specific search functions. Another behavior that is interesting to monitor is remote access to other systems and the communication or egress of large amounts of data to remote systems, which may be an indication of illegal copying or distribution of sensitive information. Once again, the taxonomy defined allows a system to automatically audit and model a whole class of commands and application functions that represent the movement or copying of data. User behavior naturally varies for each user. We believe there is no one model or one easily specified policy that can capture the inherent vagaries of human behavior. Instead, we aim to automatically learn a distinct user's behavior, much like a credit card customer's distinct buying patterns.

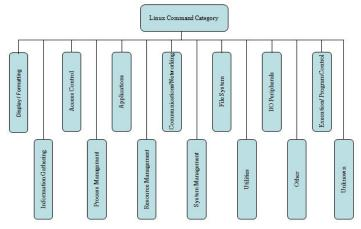
Our objective is to model the normal pattern of submitted commands of a certain user in a UNIX environment assuming that the masquerader will exhibit different behavior from the legitimate user and this deviation will be easily noticed. Hence, this approach essentially tracks a user's behavior and measures any changes in that behavior. Any significant change will raise an alarm. In the following subsection, we present the command taxonomy that we have developed.

3.1 User Command Taxonomy

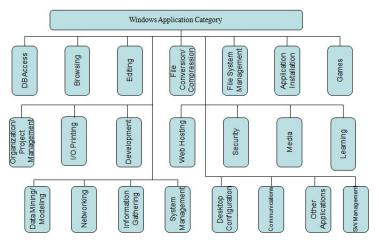
We abstract the set of Linux/Unix commands and Windows applications into a taxonomy of command categories as presented in Figure 1(a). In particular, we are interested in identifying the specific set of commands that reveal the user's intent to search, to change access control privileges, and to copy or print information. Once these commands are identified, we can extract features representing such behavior while auditing the user's behavior.

The Unix taxonomy has 14 different categories: Access Control, Applications, Communications and Networking, Display and Formatting, Execution and Program Control, File System, I/O Peripherals, Information Gathering, Other, Process Management, System Management, Unknown, and Utilities. Most categories were further classified into sub-categories, however some did not require

Command Taxonomy



(a) Taxonomy of Linux and Unix user commands



(b) Taxonomy of Windows applications

Fig. 1. Taxonomy of Linux and Unix Commands (a) and Windows applications (b)

more granularity, such as the Resource Management category. The Information Gathering category includes commands such as **find** and **fgrep**. Examples of commands in the Process Management category include **kill**, **nohup**, and **renice**. **date**, **clock** and **cal** are examples of commands that fall in the Utilities category. The Other category includes commands that have been recognized but could not be classified under any other category, such as **abs**. However, the

Unknown category includes commands that were not identified or script names that are not recognizable. The Windows taxonomy is discussed in Section 5.

3.2 One-Class Support Vector Machine Experiment

One-Class Support Vector Machines SVMs are linear classifiers used for classification and regression. They are known as maximal margin classifiers rather than probabilistic classifiers. Schölkopf et. al [18] proposed a way to adapt SVMs to the one-class classification task. The one-class SVM algorithm uses examples from one class only for training. Just like in multi-class classification tasks, it maps input data into a high-dimensional feature space using a kernel function, such as the linear, polynomial, or Radial Basis Function (RBF) kernels. The origin is treated as the only example from other classes. The algorithm then finds the hyper-plane that provides the maximum margin separating the training data from the origin in an iterative manner. The kernel function is defined as: $k(x,y) = (\Phi(x).\Phi(y))$, where $x,y \in X$, X is the training data set, and Φ is the feature mapping to a high-dimensional space $X \to F$. We note that SVMs are suitable for block-by-block incremental learning. As user behavior changes and new data is acquired, updating SVM models is straightforward and efficient. Prior datat may be expunged and the support vectors computed from that data are retained and used to compute a new update model using the new data [22, 21].

SVM Experimental Set-Up We used the LIBSVM package [5] to conduct our SVM experiments. It supports both multi-class classification and one-class classification. The one-class SVM function provided by this tool uses the RBF kernel. We have used the one-class modeling option with the default settings to conduct the experiments. We have created a new version of the LIBSVM code, so that the one-class prediction models output the probability that a vector belongs to the "self" class, rather than output the classification value "self" or "non-self". We have used two different ways to represent features. The first is frequency-based where we count the number of times a simple command or a command category, retrieved using the command taxonomy, appears in the data set. The second approach is binary where we indicate whether the command or command category is present in the data set.

SVM Experiment Results In this experiment we follow the methodology described in [20, 23], and we show that the performance of one-class SVMs (ocSVM) using command categories per our taxonomy is essentially the same as the performance of ocSVM that uses simple commands. We use the first 5000 commands of a user as positives examples for training the model. No negative examples are used for training. Then we test the classifier using the remaining 10,000 commands of the user, which may have injected command blocks from other users under a probability distribution described [19], which we will refer to as the "dirty" blocks.

Method True Pos. (%) False Pos. (%)ocSVM w/ simple cmds 98.766.47 (freq.-based model) ocSVM w/ taxonomy 94.8 60.68 (freq.-based model) 66.8 ocSVM w/ simple cmds 99.13 (bin. model) ocSVM w/ taxonomy 86.58 56.9 (bin. model)

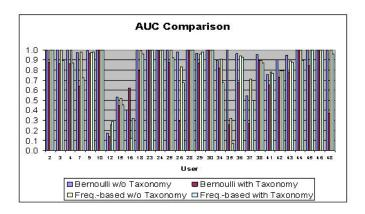
Table 2. ocSVM Experimental Results

Table 2 shows the results achieved by the one-class SVM classifiers. The ocSVMs that use the command taxonomy achieve better false alarm rates in both cases, when using the frequency-based model and when using the binary model. With the frequency-based model, the ocSVM using the command taxonomy also achieves comparable results with the ocSVM using simple commands. This is not true for the ocSVM using the binary feature. This can be explained by the difficulty to build representative models for the users based on a binary vector that only has 14 components, since the taxonomy is only made up of 14 different categories, particularly when the training data set includes 5,000 commands. With such a number of commands, the chances that all 14 categories of commands are represented are relatively high, and therefore the binary models built for the users will be very similar, i.e. the classifier will be unable to correctly decide whether a test command block is a self block or a masquerader block.

As mentioned, we modified the LIBSVM code so that the one-class prediction models output a probability that a vector belongs to the "self" class, rather than output the classification value "self" or "non-self". We have used these prediction values to build ROC curves for each model/user, and we show the corresponding AUC scores in Figure 2. The AUC scores show that, when using the frequency-based model to build the feature vectors, using the command taxonomy is comparable to modeling simple commands.

3.3 Discussion of the Schonlau Data Experiments

Unlike a modeling approach based on frequencies of simple commands, the taxonomy-based approach would not raise an alarm for a masquerader if, for instance, the same legitimate user starts running a different C compiler than what he or she normally uses. Both compilers used should be under the *Applications* category. So if the user behaves consistently, even if compilers change, the user model does not change if we use our taxonomy-based approach. However, using the simple commands approach might raise an alarm for a masquerade. Therefore, our approach is expected to limit the occurrences of false positives. Moreover, the taxonomy-based approach tends to reduce the problem of modeling "Never-Before-Seen-Commands" since any command is likely to be placed



 ${f Fig.\,2.}$ Comparison of AUC scores achieved using the 4 models in the SVM experiment

in a category with other similar commands, i.e., although a specific command may never have been observed, members of its class probably were.

The results shown above confirm that the information that is lost by compressing the different user shell commands into a few categories does not affect the masquerader detection ability significantly. In order to further test this approach, we gathered *simulated* masquerader data by conducting a user study under IRB approval that will be described in the next section. This is a crucial step: The Schonlau datasets are not "true Masquerader" data sets. The data from different users were randomly mixed standing as a simulation of a masquerader attack. A willful act of malfeasance after identity theft is yet to be tested, albeit there is no generally available data set of this nature for scientific study. Hence, Schonlau resorted to simulating this malfeasance in as simple a fashion as possible, monitoring different users and mixing their data. It is fair to say, this mixture does NOT represent true malfeasance and willful intent.

In the next section, we describe the data that we have gathered, which we refer to as the RUU (Are You You?) dataset. The methodology and results described in the next section cannot be applied to the Schonlau datasets. The data captured lacks timestamps associated with the user commands. Hence, the modeling we propose that includes rates of emitted user events cannot be applied to the Schonlau datasets. As we shall see, the results achieved are far better with this new approach to modeling user behavior.

4 Data Gathering and "Capture The Flag" Exercise

In order to evaluate the search-behavior modeling approach, we needed to gather data, both normal user data and simulated masquerader data. To achieve this, we developed host sensors that could audit user activity and capture the data of interest.

4.1 Host Sensors

Two host sensors were developed: one for Windows and one for Linux. The Windows sensor monitored all registry-based activity, process creation and destruction, window GUI access, and DLL libraries activity. The data gathered consisted of the process name and ID, the process path, the parent of the process, the type of process action (e.g., type of registry access, process creation, process destruction, etc.), the process command arguments, action flags (success or failure), and registry activity results. A time stamp was also recorded for each audit record. The Windows sensor uses a low-level system driver, DLL registration mechanisms, and a system table hook to monitor activity. The Linux sensor used a kernel hook to audit all events on the host. It collected all process IDs, process names, and process command arguments in real time. The hooking mechanism used is the *auditd* daemon included in most modern Linux distributions.

4.2 RUU Dataset

Thirty four computer science students installed the Windows host sensor on their personal computers. The host sensor collected the data described in the previous subsection and uploaded it to a server, after the students had the chance to filter any data that they were not willing to share. The students signed an agreement for sharing their data with the research community. This unique dataset with a size of more than 10 GBytes is available for download. The data collected for each student was an average of 7 days worth of normal user data, ranging between 1 day and 19 days, and an average of more than 1 million records per user. The data collected for each user is approximately the same per day per user. What varies significantly is the amount of "search" behavior exhibited by each user. The impact on the user model performance is described in section 5.3.

To obtain masquerader data, we developed a "capture the flag" exercise in our lab with user volunteers acting as masqueraders. 14 computer science students participated in the exercise, where they had unlimited access to the same file system for 15 minutes each. The exercise was conducted on different week days and at varying times during the day. None of the users had access to this file system before, which was designed to look very realistic and to include potentially interesting patent applications, personally identifiable information, as well as account credentials. The file system had files totaling a size of more than 20 GBytes. The files were copied from a modern Windows XP machine routinely used in a university research environment. They were created over a period of 5 years. The contents of certain personal files were sanitized, so that no personal information was leaked. We also installed applications that typical computer science students would have on their own machines, such as programming APIs, media players, etc together with code projects, games, music, and video files. The goal was to make this machine look similar to the ones that the normal users in our experiment were using.

The students were handed a scenario where they were asked to perform a specific task, which consisted of finding any information that could be used for financial gain. The scenario clearly described the financial difficulties that the user was going through and the personal problems they were having with the computer's owner, a co-worker; In particular, they believed that their co-worker had been undeservingly promoted instead of them, making any PII information theft or the cause of financial damage to their colleague, that they might engage into, justifiable to them. The task was goal-specific in order to capture the intent of the users. It is also important to mention that the users knew they were being monitored and that they were not specifically asked to search the file system in the scenario, i.e. some users could decide to look into the computer owner's e-mail, which constitutes another approach for information gathering, instead of searching their files. After completing the task, the participants filled a questionnaire about their experience and behavior during the task, and how different it was from their normal search behavior.

5 RUU Data Experiment

5.1 Modeling

A similar taxonomy to the user command taxonomy described in Section 3.1 was developed for Windows applications and DLLs. The taxonomy displayed in Figure 1 was particularly focused on categorizing search and information gathering applications, as well as document editing applications.

The data was grouped into 60 second quanta of user activity, and a total of 7 features were extracted for each of those epochs. Five of the features were only dependent on the events and data within the 60 second period of user activity:

- Number of search actions: Specific sections of the Windows registry, specific DLL's, and specific programs on the system are correlated with system searching. For the 60 second time of user activity, we model all search actions of a user.
- 2. Number of Internet browsing-related actions
- 3. Number of development- and programming-related actions
- 4. Number of desktop games-related actions
- 5. Number of media-related actions (e.g. listening to music, watching video, etc.)

The other two features indicate at what time the user actions were performed. These are as follows.

- 6. Number of minutes elapsed since the start of the day, which could take a value between 0 and 24*60-1=1439
- 7. Number of minutes elapsed since the start of the user session

We chose simple search features that characterize search volume and velocity to test our hypothesis. More complex search features that describe user search patterns could be extracted. Such features include, but are not limited to search terms and directory traversals. Evaluation of these features is the subject of our future work.

5.2 Experimental Methodology

For each of the 48 normal users, the first 75% of their data was used for training a one-class SVM model. The user's test data and the masquerader data were kept separate. We have noticed that some of the processes running on users' computers belonged to malware and spyware programs. We have classified those processes as *Malware* or *Spyware* respectively and have not included the records that featured such processes for modeling and testing. The computer that we have used to run the "'capture the flag"' exercise did not have any such programs running. Therefore, we did not want such records to skew the accuracy results.

After the baseline models were computed, the same features used in the model were extracted for the test data after dividing them into 60 second quanta of user activity. The models were tested against these features, and an empirically identified threshold was used to determine whether the user activity during the 60 second period was normal or abnormal. If the user activity was performed by the normal user, but was classified as abnormal by the ocSVM model, a false positive is recorded.

5.3 Detection Accuracy Evaluation

For evaluation purposes we have conducted two experiments. In the first one, we have used one-class SVM models using the 7 features listed in Section 5.1. In the second experiment, we have used the frequency of applications and processes within the 60 second time quanta as features for the ocSVM models. This is the modeling approach that achieved results comparable to those achieved by the naïve Bayes approach when applied to the Schonlau dataset [23].

Using the search-behavior modeling approach, 100% of the 60-second quanta that included masquerader activity were detected as abnormal, while 0.13% of the ones with legitimate user activity were flagged as not confirming to the user's normal behavior. The results achieved are displayed in Table 3. The FP rate is significantly reduced compared to the application frequency-based modeling approach, while a perfect detection rate is achieved. These results aubstantially outperform the results reported in the literature so far.

Figure 3 depicts the number of ROC curves having AUC scores higher than a certain value for the search behavior modeling approach. The average AUC score achieved for all ROC curves is 0.98. For 33 users, the AUC score is equal to 1 indicating the absence of any false positives.

Recall that the RUU data set consists of user data with varying amounts of data for different users. The amount of search behavior information varied from user to user. False positives were higher for users who contributed less data in

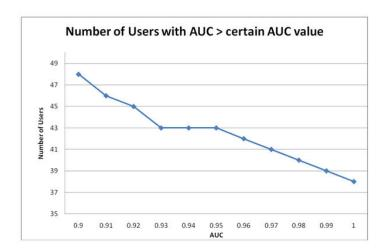


Fig. 3. The number of user models with AUC values greater than the value displayed on the x-axis for the search behavior modeling using one-class SVMs. (The upper-left point shows 48 user models with AUC scores greater than 0.9)

general and less search-related data in particular than for those for which we collected a large amounts of such data, which proves the need for more training data in order to improve the performance of the user models.

The significant accuracy improvement achieved can be explained by the fact that masqueraders were focused on a clear objective, namely finding information that could be used for financial gain. Whereas, the legitimate users were performing their daily tasks, such as writing programs, compiling code, sending e-mails or exchanging instant messages, possibly while browsing the web, listening to music, or occasionally playing games. Varying combinations of these activities during different times of the day characterize user behavior. We conjecture that masquerade attackers would be unlikely to listen to music or search the web while searching for credit card numbers on the host.

Despite the simplicity of the search features used, which only characterize search volume and velocity, we were able to reliably detect masqueraders. We note that 4 of the 14 masqueraders indicated in the questionnaires that they filled out, that their strategy for finding relevant information started by quickly scanning the most recently opened documents, or the list of bookmarks. However,

 $\textbf{Table 3.} \ \, \text{Experimental results of ocSVM modeling approaches using search-behavior related features and application frequency features}$

Method	True Pos. (%)	False Pos. (%)
Search-behavior ocSVM	100	0.13
Appfreq. ocSVM	91.2	32.1

they still engaged in a wider search activity eventually when these sources proved fruitless.

In an operational monitoring system, one would be concerned with the error rate of a detector. The downside of a false positive is essentially annoyance by a legitimate user who may be alerted too frequently. An interesting problem to study is how to calibrate the modeling and detection frequency to balance the detector's false positive rate while ensuring its false negative rate is minimized. False negatives in this context, i.e., an undetected masquerader, are far more dangerous than an annoying false positive. A thorough evaluation of the right model checking and alerting frequency in light of average search times on a file system inter alia is the subject of ongoing research. Another focus of ongoing research is the correlation of search behavior anomaly detection with trap-based decoy files such as [4]. This should provide stronger evidence of malfeasance, and therefore improve the detector's accuracy. Not only would a masquerader not know the file system, they would also not know the detailed contents of that file system especially if there are well placed traps that they cannot avoid. We conjecture that detecting abnormal search operations performed prior to an unsuspecting user opening a decoy file will corroborate our suspicion that the user is indeed impersonating another victim user. Furthermore, an accidental opening of a decoy file by a legitimate user might be recognized as an accident if the search behavior is not deemed abnormal. In other words, detecting abnormal search and decoy traps together may make a very effective masquerade detection system. Ongoing work should establish evidence to corroborate this conjecture.

5.4 Performance Evaluation

Computational Complexity Our experiment can be divided into five main steps: identifying the features to be used for modeling, extracting the features to build the training and testing files, normalizing those features using the LibSVM scaling routine, building a oCSVM for each normal user, and finally testing each ocSVM against the test data. We discuss the computational complexity of each of these steps for one user model.

Let o be the total number of raw observations in the input data. We use this data to compute and output the training vectors $x_i \in \mathbb{R}^n, i = 1, ..., l$ and testing vectors $x_j \in \mathbb{R}^n, j = 1, ..., m$ for each user u, where n is the number of features used for modeling.

When using the application frequency features, this step requires reading all training data (about 0.75 of all observations o) in order to get the list of unique applications in the dataset. This step can be merged with the feature extraction step, but it would require more resources, as the feature vectors would have to remain in memory for updates and additions of more features. we chose to run this step in advance in order to simplify our program. This step is not required for the search behavior profiling approach, as all features are known in advance.

In the feature extraction step, we go through all input data once, grouping the observations that fall within the same epoch, and calculate and output n features for that epoch. This operation has a time complexity of $O(o + n \times (l + m))$.

Chang and Lin [6] show that the computational complexity of the training step for one user model is $O(n \times l) \times \#$ Iterations if most columns of Q are cached during the iterations required; Q is an l by l semidefinite matrix, $Q_{ij} \equiv y_i y_j K(x_i, x_j)$; $K(x_i, x_j) \equiv \phi(x_i)^T \phi(x_j)$ is the kernel; each kernel evaluation is O(n); and the iterations referred to here are the iterations needed by the ocSVM algorithm to determine the optimal supporting vectors.

The computational complexity of the testing step is $O(n \times m)$ as the kernel evaluation for each testing vector y_j is O(n). We experimentally validate the complexity analysis in the next section to determine whether we have improved performance both in terms of accuracy and speed of detection.

Performance Results We ran our experiments on a regular laptop with a 2.66GHz Intel Xeon Dual Core processor and 24GB of memory in a Windows 7 environment. We measure the average running time of each step of the experiment over three runs. The results are recorded in table 4. As we pointed out in the previous section, the very first step is not executed in the our proposed search behavior modeling approach, but it takes more than 19 minutes when using the application frequency modeling approach. The running time of the feature extraction step shows that the number of raw observations in the raw data dominates the time complexity for this step. We point out that the RUU data set contains more than 40 million records of data.

The training and testing vectors are sparse, since only a limited number of the 1167 different applications could conceivably run simultaneously within a 60-second epoch. This explains why the 166.7 ratio of features does not apply to the running time of the training and testing steps, even though these running times depend on the number of features n. All of these differences in running times culminate in a total performance gain of 47.5% when using the search behavior model versus the application frequency model typical of prior work. This computational performance gain coupled with improved accuracy could prove to be a critical advantage when deploying the sensors in an operation environment if a system design includes automated responses to limit damage caused by an insider attack.

Table 4. Performance comparison of ocSVM modeling approaches using search-behavior related features and application frequency features

Step	ocSVM	ocSVM
	app. freq.	search-beh.
Identifying Features (min)	19.5	0
Extracting Features (min)	149	92
Training (min)	9	1.5
Testing (min)	3.5	1.5
Total (min)	181	95

6 Limitations

An attacker could try to evade the monitoring system by renaming applications so that they are assigned to a different category. Although we have not implemented a monitoring strategy to counter this evasive tactic, it is clear that a simple extension to the monitoring infrastructure can account for this case.

We assume that the attacker does not have knowledge about the victim's behavior, for instance, whether the victim typically tends to play games while working and searching their file system. However, if the attacker does have such prior knowledge, we propose combining user behavior profiling with monitoring access to well-placed decoy files in the file system (as explained in Section 5.3) in order to limit the success of evasion.

The taxonomy has to be updated as new applications are loaded. In the current proof-of-concept implementation, any non-recognized application or process is added to the *Unknown* category. Over time as the users keep downloading new software that has not been included in the taxonomy, the quality of the user model may degrade, as the use of these applications will not be modeled correctly. Clearly, this is a straightforward update to the monitoring infrastructure.

7 Discussion and Concluding Remarks

Masquerade attacks (such as identity theft and fraud) are a serious computer security problem. We conjecture that individual users have unique computer search behavior which can be profiled and used to detect masquerade attacks. The behavior captures the types of activities that a user performs on a computer and when they perform them.

The use of search behavior profiling for masquerade attack detection permits limiting the range and scope of the profiles we compute about a user, thus limiting potentially large sources of error in predicting user behavior that would be likely in a far more general setting. Prior work modeling user commands shows very high false positive rates with moderate true positive rates. User search behavior modeling produces better accuracy.

We presented a modeling approach that aims to capture the intent of a user more accurately based on the insight that a masquerader is likely to perform untargeted and widespread search. Recall that we conjecture that user search behavior is a strong indicator of a user's true identity. We modeled search behavior of the legitimate user using a set of 7 features, and detected anomalies that deviate from that normal search behavior. With the use of the RUU dataset, a more suitable dataset for the masquerade detection problem, we achieved the best results reported in literature to date: 100% masquerade detection rate with only 0.13% of false positives. Other researchers are encouraged to use the data set we have made publicly available for download [1].

In an operational monitoring system, the use of a small set of features limits the system resources needed by the detector, and allows for real-time masquerade attack detection. Furthermore, it can be easily deployed as profiling in a low-dimensional space reduces the amount of sampling required: An average of 7 days of training data was enough to train the models and build effective detectors.

In our ongoing work, we are exploring other features for modeling that could improve our results and extend them to other masquerade attack scenarios. The models can be refined by adding more features related to search, including search query contents, parameters used, and directory traversals etc.. Other potential features to model include the use of bookmarks and most recently opened documents by masquerade attackers as a starting point for their search could also be used. The models reported here are primarily volumetric statistics characterizing search volume and velocity. We can also update the models in order to compensate for any user behavior changes. We will explore ways of improving the models so that they reflect a user's unique behavior that should be distinguishable from other legitimate user's behaviors, and not just from the behavior of masqueraders.

References

- 1. RUU dataset: http://www1.cs.columbia.edu/ids/ruu/data/.
- J. Attenberg, S. Pandey, and T. Suel. Modeling and predicting user behavior in sponsored search. In KDD '09: Proceedings of the 15th ACM SIGKDD international conference on Knowledge discovery and data mining, pages 1067–1076, New York, NY, USA, 2009. ACM.
- 3. R. Baeza-Yates, C. Hurtado, M. Mendoza, and G. Dupret. Modeling user search behavior. In *LA-WEB '05: Proceedings of the Third Latin American Web Congress*, pages 242–251. IEEE Computer Society, 2005.
- B. M. Bowen, S. Hershkop, A. D. Keromytis, and S. J. Stolfo. Baiting inside attackers using decoy documents. In SecureComm'09: Proceedings of the 5th International ICST Conference on Security and Privacy in Communication Networks, 2009.
- 5. C.-C. Chang and C.-J. Lin. Libsvm: http://www.csie.ntu.edu.tw/cjlin/libsvm/.
- 6. C.-C. Chang and C.-J. Lin. Libsvm: a library for support vector machines. http://www.csie.ntu.edu.tw/cjlin/papers/libsvm.pdf, 2001.
- S. E. Coull, J. Branch, B. Szymanski, and E. Breimer. Intrusion detection: A bioinformatics approach. In *Proceedings of the 19th Annual Computer Security Applications Conference*, pages 24–33, 2001.
- S. E. Coull and B. K. Szymanski. Sequence alignment for masquerade detection. Computational Statistics and Data Analysis, 52(8):4116–4131, 2008.
- 9. B. D. Davison and H. Hirsh. Toward an adaptive command line interface. In *Proceedings of the Seventh International Conference on Human-Computer Interaction (HCI97)*. Elsevier Science Publishers, 1997.
- B. D. Davison and H. Hirsh. Predicting sequences of user actions. In Working Notes
 of the Joint Workshop on Predicting the Future: AI Approaches to Time Series
 Analysis, 15th National Conference on Artificial Intelligence/15th International
 Conference on Machine Learning, pages 5–12. AAAI Press, 1998.
- 11. T. Lane and C. E. Brodley. Sequence matching and learning in anomaly detection for computer security. In *In AAAI Workshop: AI Approaches to Fraud Detection and Risk Management*, pages 43–49. AAAI Press, 1997.

- M. A. Maloof and G. D. Stephens. elicit: A system for detecting insiders who violate need-to-know. In RAID, pages 146–166, 2007.
- 13. R. A. Maxion and T. N. Townsend. Masquerade detection using truncated command lines. In DSN '02: Proceedings of the 2002 International Conference on Dependable Systems and Networks, pages 219–228. IEEE Computer Society, 2002.
- R. A. Maxion and T. N. Townsend. Masquerade detection augmented with error analysis. IEEE Transactions on Reliability, 53(1):124-147, 2004.
- 15. M. O'Brien and M. T. Keane. Modeling user behavior using a search-engine. In *IUI '07: Proceedings of the 12th international conference on Intelligent user interfaces*, pages 357–360, New York, NY, USA, 2007. ACM.
- 16. M. Oka, Y. Oyama, H. Abe, and K. Kato. Anomaly detection using layered networks based on eigen co-occurrence matrix. In *Proceedings of the 7th International Symposium on Recent Advances in Intrusion Detection*, 2004.
- 17. M. Oka, Y. Oyama, and K. Kato. Eigen co-occurrence matrix method for masquerade detection. In *Publications of the Japan Society for Software Science and Technology*, 2004.
- B Schölkopf, J. C. Platt, J. Shawe-taylor, A. J. Smola, and R. C. Williamson. Estimating the support of a high-dimensional distribution. *Neural Computation*, 13(7), 2001.
- 19. M. Schonlau. Schonlau dataset: http://www.schonlau.net.
- M. Schonlau, W. Dumouchel, W. Ju, A. F. Karr, M. Theus, and Y. Vardi. Computer intrusion: Detecting masquerades. Statistical Science, 16:58–74, 2001.
- Nadeem Ahmed Syed, Huan Liu, Syed Huan, Liu Kah, and Kay Sung. Handling concept drifts in incremental learning with support vector machines. In In Proceedings of the ACM SIGKDD International Conference on Knowledge Discovery and Data Mining (KDD-99, pages 317–321. ACM Press, 1999.
- Vladimir N. Vapnik. The Nature of Statistical Learning Theory (Information Science and Statistics). Springer, 1999.
- K. Wang and S. J. Stolfo. One-class training for masquerade detection. In Proceedings of the 3rd IEEE Workshop on Data Mining for Computer Security, 2003.
- 24. K. H. Yung. Using self-consistent naïve bayes to detect masqueraders. In PAKDD'08: Proceedings of the 8th Pacific-Asia Conference on Knowledge Discovery and Data Mining, pages 329–340, 2004.