# Mobile Communication with Virtual Network Address Translation

Gong Su and Jason Nieh Technical Report CUCS-003-02 Department of Computer Science Columbia University February 2002

#### Abstract

Virtual Network Address Translation (VNAT) is a novel architecture that allows transparent migration of end-to-end live network connections associated with various computation units. Such computation units can be either a single process, or a group of processes, or an entire host. VNAT virtualizes network connections perceived by transport protocols so that identification of network connections is decoupled from stationary hosts. Such virtual connections are then remapped into physical connections to be carried on the physical network using network address translation. VNAT requires no modification to existing applications, operating systems, or protocol stacks. Furthermore, it is fully compatible with the existing communication infrastructure; virtual and normal connections can coexist without interfering each other. VNAT functions entirely within end systems and requires no third party services. We have implemented a VNAT prototype with the Linux 2.4 kernel and demonstrated its functionality on a wide range of popular real-world network applications. Our performance results show that VNAT has essentially no network performance overhead except when connections are migrated, in which case the overhead of our Linux prototype is less than 7 percent over a stock RedHat Linux system.

#### 1 Introduction

Ubiquitous mobile computing is a coming reality, fueled in part by continuing advances in wireless transmission technologies and handheld computing devices. As computations are increasingly networked, mobility in data networks is becoming a growing necessity. Examples of this demand include laptop users who would like to roam around the network without losing their existing connections, system administrators of network service providers who would like to move running server processes from one machine to another due to maintenance or load balancing requirements without service disruption, and scientific users who would like to move their long-running distributed computations off to another machine due to faulty processor or power failure without having to restart the computation all over again. However, data networks today offer very limited support for mobility among communicating devices. One cannot move either end of a live network connection without severing the connection.

The lack of system support for mobile data communication today is due to the fact that the current *de facto* worldwide data network protocol standards, the Internet Protocol (IP) suite, were designed with the assumption that devices attached to the network are stationary. In addition, higher layer protocols such as TCP/UDP inherit this assumption. The key problem is that network connection properties are shared among many entities, across network protocols, transport protocols, and applications. For example, TCP/ UDP uses IP addresses to identify its connection endpoints; and applications use *sockets*, which are typically bound to IP addresses and TCP/UDP port numbers, for their network I/O. Clearly, such information sharing makes it very difficult to change the network protocol endpoints without disrupting the transport protocols and/or the applications. A large amount of research has been conducted in an effort to overcome this deficiency [BP93, IDM91, MB98-2, Perk01, Perk96, QYB97, SB00, TYT91, ZD95]. However, previous approaches either require changes to network or transport layer protocols, or suffer from substantial performance penalties [ZM01], which limit their deployment.

To effectively support efficient transparent migration of end-to-end live network connections without any changes to existing network protocols, we introduce Virtual Network Address Translation (VNAT). VNAT is a novel mobile communication architecture that enables connection mobility for a spectrum of computation units, ranging from a single process to the entire host. VNAT utilizes three key mechanisms to enable transparent live connection mobility: connection virtualization, connection translation, and connection migration. VNAT connection virtualization virtualizes end-to-end transport connection identification by using virtual endpoints rather than physical endpoints (e.g., IP addresses and port numbers). As a result, connection identifications no longer depend on lower layer network endpoints and are no longer affected by the movement of network endpoints. VNAT connection translation translates virtualized connection identifications into physical connection identifications to be carried on the physical network. As connections migrate across the network, their virtual identifications never change. Instead, they are mapped into appropriate physical identifications according to the endpoints' attachment to the physical network. VNAT connection migration keeps states and uses protocols to automate tasks for connection migration such as keeping connection alive, establishing a security key, locating migrated endpoint(s), and updating virtual-physical endpoints mappings.

VNAT is fully compatible with and does not require any modifications to existing networking protocols, operating

systems, or applications. It can be incrementally deployed and operates entirely within communicating end systems without any reliance on third party services or proxies. If necessary, however, VNAT itself can also be installed and run on a proxy to avoid any modification to the servers behind it. VNAT assumes no specific transport protocol semantics and therefore can be easily adapted to any transport protocol. It also supports both client and server mobility and does not put any restriction on the mobility scope. We have implemented VNAT as a loadable kernel module in Linux 2.4. Our experience with VNAT shows that it works effectively with a wide range of popular real world applications. Our experimental results on an unoptimized VNAT prototype show that VNAT imposes almost no virtualization or translation overhead except when connections are migrated, in which case the overhead of our prototype is between 2 to 7 percent for the applications tested.

This paper describes the VNAT architecture with a focus on the VNAT connection migration mechanism and is organized as follows. Section 2 surveys related work. Section 3 presents the main VNAT architecture concepts and constructs and illustrates how VNAT can be used in a few example connection migration scenarios. Section 4 describes the implementation of our VNAT prototype in Linux 2.4. Section 5 shows experimental results that measures the performance overhead of our VNAT prototype. Finally, we present some concluding remarks.

## 2 Related Work

A variety of approaches have been taken in previous work in providing communication mobility in current (IP) data networks. These approaches can be loosely classified as network layer mobility mechanisms, transport layer mobility mechanisms, proxy-based mechanisms, and socket library wrapper mechanisms. We discuss these approaches and also describe related work in process migration.

MobileIP is the most well-known network layer mobility mechanism, recent versions [JP02, Perk01] have consolidated various improvements to the original proposals [BP93, IDM91, Perk96, TYT91]. MobileIP allows a host to move freely across the Internet without having to change its assigned "home" IP address. As a result, the movement of the host is transparent to layers above network layer. However, MobileIP only provides communication mobility at the granularity of an entire host. It does not provide finer granularity mobility of individual end-to-end connection between two applications because network protocols are indifferent to higher layer "connections". Unlike VNAT, MobileIP uses a residual home agent that is a single point of failure and causes "triangle routing" where traffic destined to a mobile host must all go through its home agent when the mobile node is away from its home. Triangle routing incurs high traffic delay and wastes network resources. Although it can be alleviated by routing optimization [PJ01], the solution requires additional changes to the non-migrating nodes. While VNAT incurs almost no overhead for new connections started after migration, MobileIP incurs tunneling overhead for all traffic between the mobile node and the non-migrating node. Unlike VNAT, MobileIP requires network layer protocol and infrastructure changes that are costly and make it very difficult to deploy. [MB97] proposed an interesting approach that exploits the similarity between mobility and multicasting, but it relies on a scalable multicast infrastructure which does not yet exist today.

Migrate [SAB01, SB00] is a transport layer mobility architecture that allows migration of individual end-to-end connections between two applications. Since traditional transport protocols are not built with mobility in mind, Migrate introduces a new TCP option to support suspending and resuming TCP connections. Migrate does not support migration of TCP connections for which both endpoints move simultaneously. Unlike VNAT, Migrate is TCP-specific and requires transport layer protocol changes which make it difficult to deploy.

MobileIP and Migrate also provide mechanisms for mobile host location. MobileIP uses the notion of home and foreign agents to also provide mobile host location technologies. Migrate uses dynamic DNS updates [SB00]. Our work on VNAT focuses on the "tracking" (preserving an end-to-end connection once it is established) aspect of connection mobility while being compatible with and taking advantage of existing mobile host location technologies, such as those used in MobileIP and Migrate.

MSOCKS [MB98-2] is a proxy-based mobility architecture based on the TCP Splice [MB98-1] technique. Essentially, a single TCP connection between a mobile client and a stationary server is spliced by a proxy in the middle into two separate TCP connections. The proxy handles the disconnecting and reconnecting of the client-proxy half of the TCP connection when the mobile client moves and makes the single TCP connection between the mobile client and the stationary server appear to be intact. Due to its reliance on TCP Splice, MSOCKS assumes TCP as the transport protocol. MSOCKS is designed to allow client mobility only; and the mobility is usually confined within the subnet for which the proxy is acting as the gateway. The use of a proxy avoids transport protocol changes but can limit scalability and performance.

Higher layer approaches such as [QYB97, ZD95] modify the socket library to introduce another layer between the application and the transport protocol. This layer maintains a location-independent 5-tuple connection identification invariant to applications and "switches" the invariant onto an appropriate real 5-tuple to maintain the TCP connection between two applications when one or both applications move. The invariant 5-tuple idea is similar to VNAT's connection virtualization idea. However, similar to the proxy in MSOCKS, the extra layer is tied to the TCP transport protocol and has to deal with TCP specific issues to maintain the semantics of TCP when the application moves. Due to the duplicated functions of the transport protocol, the extra layer creates substantial performance overhead as shown in [ZM01].

Much work has been done in the area of process migration [MDW99]. Kernel-level and user-level mechanisms have been previously developed that can migrate processes or groups of processes from one machine to another. Although there is limited work in this area on supporting networked processes using a stub mechanism similar to the home agent idea used in MobileIP, the work on process migration mostly focuses on non-networked processes instead of communication mobility and is complementary to our work on VNAT.

## 3 The VNAT Architecture

The VNAT architecture is based on the surprisingly simple idea of introducing a virtual address to identify a connection endpoint. In current IP networks, it is impossible to keep end-to-end transport connections alive when one or both connection endpoints move because physical network protocol endpoints are used by transport protocol to identify its connections. VNAT uses virtual addresses to break this tie between the transport protocol and network protocol by virtualizing the transport endpoint identification. Once the transport endpoint identification is made independent of network endpoint identification, the lifetime of a transport connection is no longer limited by changes in network endpoints.

The VNAT architecture can be decomposed into three components, as shown in Figure 3-1. VNAT connection virtualization is the mechanism used to allow virtual rather than physical addresses to be used for the connection endpoints. VNAT connection translation is the mechanism used to maintain proper association and mapping between the virtual and the physical identifications because only real network endpoints can be used on the physical network to carry packets. VNAT connection migration facilitates the automation of securing the migrating connection, keeping alive connections during migration, and updating virtual-physical address mapping after migration. As discussed in Section 4, these components can be implemented in a single module that is simply downloaded, installed and executed on end systems without any need to modify or reconfigure the network infrastructure. We describe the function of these three components in more detail in the following sections.

## 3.1 VNAT connection virtualization

The function of VNAT connection virtualization is to virtualize the endpoints used by the transport protocol to identify its end-to-end connections. An endpoint is virtualized by identifying it with a virtual identification, which is a ficti-

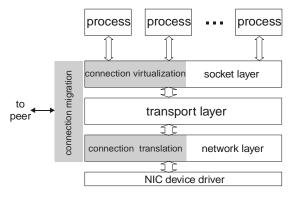


Figure 3-1: VNAT architecture overview

tious identification not tied to any real physical endpoint. We refer to an end-to-end transport connection identified by a pair of virtual endpoint identifications as a *virtual connection*, while a connection identified by a pair of physical endpoint identifications a *physical connection*. In VNAT, virtual endpoint identifications do not change during the lifetime of a virtual connection, even if the physical endpoints of the underlying physical connection change. Since a virtual connection is not tied to specific physical endpoints, it can be moved freely among physical endpoints without changing its virtual endpoint identifications.

Depending on the specific transport protocol, a virtual identification may take different forms. For example, with TCP/ UDP, a virtual identification is the combination of a network IP address and a transport port number, both of which are virtualized by VNAT. Throughout the paper, we use the generic term "virtual address" to refer to a virtual identification of a combined virtual IP address and virtual port number. However, for the examples used in this paper, we leave out the virtual port number for simplicity. The same holds for the term "physical address", which is the combination of a physical IP address and a physical port number.

Let us use an example to explain the virtual connection idea. Although VNAT is designed to be independent of any particular transport protocol, throughout the paper we use TCP as the transport protocol to illustrate various functions of VNAT. Figure 3-2 illustrates how VNAT virtualizes a TCP connection. VNAT intercepts connection setup requests from the application to the transport protocol and replace the physical addresses supplied by the application with virtual addresses. For example, a server typically calls bind with the address INADDR\_ANY to indicate that it's willing to accept incoming connections from any of the physical addresses assigned to the host. VNAT intercepts the bind call and replaces INADDR\_ANY with a virtual address 2.2.2.2. Similarly, a client typically calls connect with the physical address, 20.20.20, of the server. VNAT intercepts the connect call and replaces 20.20.20.20 with the virtual address 2.2.2.2. Note that connect usually does an "autobind" for the client. This is also handled by VNAT so that the client is bound to

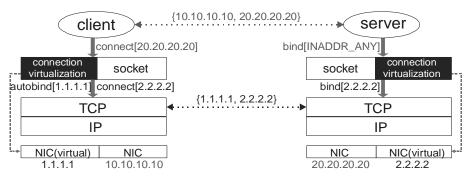


Figure 3-2: VNAT connection virtualization

a virtual address 1.1.1.1 rather than the physical address 10.10.10.10.

Without explaining how such a virtualized connection can actually be established across the physical network, which is described in Section 3.2, we can see the end result is that the TCP on both the client and the server will perceive a virtual connection {1.1.1.1.2.2.2.2} rather than a physical connection {10.10.10.20.20.20.20} (note we ignore the order of source and destination address pair in our discussion). This virtual connection identification will stay unchanged for the life of the connection no matter where the client or the server moves. For example, should the client later decide to move to another host with physical address 30.30.30.30, the virtual connection perceived by both the client and the server will stay as {1.1.1.1,2.2.2.2} rather than change to {30.30.30.30.20.20.20.20}.

VNAT connection virtualization provides a simpler approach than previous mobility approaches such as proxybased mechanisms and socket library wrappers. All VNAT does is to convince TCP to use virtual IP addresses and ports rather than physical IP addresses and ports for connection identification. TCP treats a virtual connection exactly the same as any other physical connections. In fact, TCP does not even know the connection is virtualized. All TCP semantics apply equally to the packet flow on a virtual connection. Also note that the virtualization is done completely transparently to both the application and the transport protocol and requires no modification to either party. Unlike previous approaches that strive to hide physical IP address changes from applications when connections migrate, the philosophy behind VNAT is to avoid such transport layer changes in the first place.

Although theoretically the virtual addresses can be anything that is accepted by the transport protocol (e.g., 1.1.1.1 and 2.2.2.2 in our example), careful selection of the virtual addresses can greatly simplify the system. Since both parties to a connection must be aware of the same virtual address pair, there needs to be some way for each party to inform the other of its virtual address. If an arbitrary choice of virtual addresses 1.1.1.1 and 2.2.2.2, additional communication and delay

will be incurred for every connection so that both parties to a connection can learn the virtual address chosen by the other side. This extra delay would be excessive if it was required for all connections, especially for short-lived connections in wide-area networks that never migrate.

This extra delay can be avoided by simply selecting the virtual addresses to be the initial physical addresses associated with a connection. In this way, no extra communication is required because the virtual addresses are essentially known beforehand. In effect, VNAT treats all physical connections as initially "implicitly" virtualized, with the virtual addresses for the connections being the same as the physical addresses. Note that when a connection endpoint moves to a different physical endpoint, the virtual address for the endpoint does not change and is still the same as the initial physical address, not the new physical address. This selection of virtual addresses also has benefits for connection translation, as discussed in Section 3.2.

#### 3.2 VNAT connection translation

Once a TCP connection is virtualized, it is ready to be migrated anywhere without paying any attention to the physical IP addresses to which the connection endpoints are attached. But connection virtualization alone is not yet sufficient to allow packets to flow over a virtual connection. Recall in Figure 3-2 that a packet with header {1.1.1.1, 2.2.2.2} sent by a client using TCP is never going to go anywhere on the physical network; and the server using TCP is never going to receive a packet with header {1.1.1.1, 2.2.2.2} from the physical network.

VNAT connection translation makes it possible to communicate over virtual connections by translating a set of virtual addresses associated with virtual transport endpoints to and from a physical address associated with a physical network endpoint. VNAT connection virtualization creates the virtual addresses while VNAT connection translation maintains the proper association and mapping between the virtual addresses and the physical network addresses. VNAT connection translation is done using well-known Network Address Translation (NAT) technology [EF94, SE01], which is commonly used in the network layer today. However, instead of translating a set of "private" addresses on the LAN side to

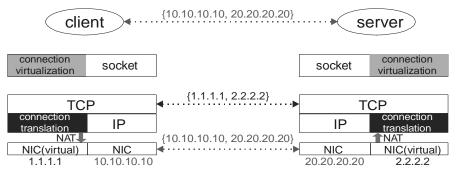


Figure 3-3: VNAT connection translation

and from a "public" address on the WAN side, VNAT uses NAT concept to translate between virtual and physical addresses. Note that VNAT connection translation is done transparently below the transport protocol and therefore requires no modification to the transport protocol. Furthermore, because VNAT works completely within endpoints, it does not suffer from the limitations associated with NAT [Hain00, HS01, Seni02] that result from introducing connection states outside the two connection endpoints. In particular, VNAT has no need to use NAT Application Level Gateways (ALGs) to parse a connection stream with application-specific functions to create additional connection states. As a result, VNAT is compatible with protocols that do not work with ALGs such as IPsec.

We illustrate VNAT connection translation by continuing with our example from Figure 3-2. In Figure 3-3, it is clear that a packet with header  $\{1.1.1.1, 2.2.2.2\}$  sent by the client TCP must be translated into a packet with header  $\{10.10.10.10, 20.20.20.20\}$  for it to reach the intended server. Similarly, a packet with header  $\{10.10.10.10, 20.20.20\}$  must be translated back into a packet with header  $\{1.1.1.1, 2.2.2.2\}$  for it to be accepted by the server TCP.

Using the initial physical addresses of a connection as its virtual addresses has benefits for VNAT connection translation as well. Because the virtual and physical addresses are the same for a connection that does not migrate, there is no need to perform connection translation for connections that have not migrated. As a result, no translation overhead will ever be imposed on a connection so long as it does not move. Connection translation is only necessary for connections after they migrate, so only migrated connections will incur any connection translation overhead.

## 3.3 VNAT connection migration

VNAT connection migration builds on VNAT connection virtualization and translation to provide the mechanisms necessary to actually move a connection from one machine to another. VNAT connection virtualization and translation make an end-to-end transport connection "migratable" (can be freely moved) and "alive" (packets can flow). VNAT connection migration enables connections to be suspended at one location and resumed at another. To suspend a connection, VNAT does not need to do anything at all except when used with process migration [MDW99], when individual connections are being migrated along with a migrating process. But it does provide optional functionality to establish a secret key for security protection and to activate mechanisms (called connection migration helpers) that keep the migrating connection alive. To resume a suspended connection, VNAT verifies the security protection key if it is available, updates the appropriate virtual-physical endpoint mappings, and deactivates the connection migration helper. The protocol messages used by VNAT connection migration to perform its various functions are collectively called the VNAT Connection Migration Protocol (VCMP). The various functions in the timeline of a typical connection migration are described in further detail in the following sections.

#### 3.3.1 Suspend a connection

VNAT is designed to work with a variety of mechanisms for suspending and migrating a connection endpoint. A connection endpoint may move when the hardware associated with the connection moves its network location or when the process associated with the connection moves from one machine to another. For example, the connection endpoint may move because its host laptop is suspended, disconnected from the network, and moved and resumed in another place. Alternatively, the endpoint may move with a process that has been moved via an operating system process migration mechanism. Yet another way in which a connection endpoint may move is to simply unplug the network cable of a host and move the host. VNAT simply needs to be notified of the event of suspending a connection. We have in fact integrated VNAT with APM for moving suspended laptops and also built a process migration mechanism to operate with VNAT to enable migration of various computation units. However, a discussion of these systems is beyond the scope of this paper.

Because a connection may be suspended and migrated without any notification as in the case of unplugging the network cable of a host and moving it, VNAT is designed to provide connection migration without any required processing or saving of state at the time a connection is suspended. VNAT can perform all of its necessary processing for connection migration when a connection is resumed. However, VNAT can provide additional benefits if it is able to perform some functions when a connection is suspended. These optional functions are discussed further below.

#### 3.3.1.1 Establish security protection key

After a connection endpoint migrates, it needs to inform the other endpoint to update the virtual-physical address mapping for a virtual connection. This potentially leaves the door open for a malicious process to "hijack" the network connection of another process. For example, the malicious process can send a fake update message to a server, causing the server to map a virtual connection to a physical connection that is destined to the malicious process. Thus traffic intended for the original process is now being sent to the malicious process.

This scenario is very similar to the security problem with "binding updates" in MobileIP where a mobile node informs its home agent or correspondent node about its new care-of address. MobileIPv6 mandates the use of IPsec authentication (IPsec AH) [KA98] for binding updates and binding acknowledgements. In the absence of IPsec AH, [OR01] has proposed a unilateral authentication protocol (CAM) for MobileIPv6 binding messages. Although VNAT can make use of these solutions, both IPsec AH and CAM (which is specifically designed for IPv6) are not yet widely deployed.

To address the problem of connection hijacking, VNAT provides the ability to protect each virtual-physical address mapping for a virtual connection by a secret key shared between the two endpoints. The key is established between the two endpoints at the time when a connection is suspended for migration. Note again that the key exchange only happens if a connection is to be migrated. VNAT is designed to use existing techniques, such as Diffe-Hellman [DH79], to establish the key. Diffe-Hellman is particularly suited for VNAT because the secret key can be established over a public network without any prior shared knowledge between the two endpoints. At the time of resuming a migrated connection, exchange of virtual-physical address mapping update messages is protected by the mutual authentication of the two endpoints through the secret key. We assume that the secret key is part of the connection state saved and transported by the migration mechanism used.

#### 3.3.1.2 Keep the migrating connection alive

When one endpoint of a live network connection is suspended for migration, it may be necessary to provide additional functionality at the non-migrating endpoint in order to preserve the migrating connection. Both the transport protocol and the application may have their own mechanism to keep alive what they perceive as a "connection". These mechanisms may need to be disabled if a connection is suspended for a long time in order to preserve the connection beyond the timeout limit of these mechanisms.

To handle these cases, VNAT introduces a connection migration helper. A connection migration helper is a function that can be defined by the user which "hooks" into the VNAT system through a well-defined interface. When the helper is activated for a connection whose other end is suspended and being migrated, the helper can monitor potential outgoing traffic on the connection and can buffer and/or respond to the traffic. While a connection migration helper can be tailored to the needs of a specific application, VNAT provides two application-independent helpers that are sufficient for the vast majority of cases: disabling transport keepalive, and stopping the non-migrating endpoint.

VNAT provides a helper for disabling transport keepalive mechanisms. For instance, most TCP implementations provide a TCP keepalive timer mechanism. The timer is used by popular applications such as TELNET to detect and close idle connections. When a connection is being suspended, VNAT allows the peers to optionally negotiate the TCP keepalive timer for the duration of the migration or to simply disable the timer to keep the connection open indefinitely. Note that the timer is set for the migrating connection only and does not affect the timer for other connections between the peers.

Many applications, such as FTP, choose to implement their own timeout mechanism to detect idle connections. Still other applications such as SSH, while relying on TCP keepalive timer to detect idle connection, have certain functions such as the rekey request that periodically exchange packets between the peers. For these applications, simply disabling the TCP keepalive timer is not enough to keep the connection alive since the applications themselves will timeout.

For these applications, VNAT provides an alternative migration helper for stopping the non-migrating endpoint. This helper works for any multi-process application, which is typically structured such that a subprocess is forked by a master server process to handle a connection. For such applications, VNAT simply uses a standard OS mechanism such as a signal to stop the flow of time for the subprocess that is handling the migrating connection, and to wake up the subprocess when the connection is resumed. Our experience indicates that this helper works very well as the vast majority of today's well-known server applications are multi-process, including (but not limited to):

- Database: Oracle, postgreSQL, mySQL
- File transfer: wu.ftpd, in.ftpd
- Interactive: sshd, in.telnetd
- Mail: sendmail, in.qpopper
- News: innd
- NFS: rpc.mountd, smbd (samba)
- Proxy: squid
- Web: httpd (apache)
- Remote display: VNC server

While most applications can be supported using these two simple VNAT connection migration helpers, there are still a small number of applications which may need to use more application-specific helpers to preserve their connections if they are suspended for a long time. A notable example of this type of application is the IRC (Internet Relay Chat) server. IRC server has its own "ping" mechanism to detect dead clients so disabling TCP keepalive timer will not work. Common IRC server implementations are also not multiprocess, which means that we cannot simply stop the server when one of its client suspends and moves. In this case, an IRC connection migration helper would be needed when IRC clients are suspended and moved to monitor the connection and respond to IRC server's "ping" probe until it is deactivated. The VNAT connection migration helper keeps the core VNAT architecture application-independent while still being able to handle rare application-specific cases such as IRC.

#### 3.3.2 Resume a connection

Resuming a connection is the reverse of suspending a connection. If a connection endpoint is migrated by checkpointing a process, the saved the process states are restored and the process is restarted. If an entire host was suspended, the states of the entire host are restored and the host is resumed. If it is just the network cable that was unplugged, one can simply just reconnect the network cable. VNAT simply needs to be notified after the appropriate states have been restored but before the process or host are resumed.

## 3.3.2.1 Verify security protection key

When only one endpoint of a connection migrates, it is trivial for the migrated endpoint to find its peer because the existing connection states tell where its peer is. After the migrated endpoints locate each other and before any virtualphysical address mapping update for virtual connections can happen, the two endpoints must verify, for every virtual connection to be updated, the security protection key they established at the time when the connection was suspended. The exact process obviously depends on the particular security mechanism in use. For example, when using Diffie-Hellman, one endpoint can simply encrypt the update request message with the secret key; the other endpoint can decrypt the request only if it possesses the same secret key. Recall that the secret key is part of the connection states saved and transported by the migration mechanism. If no security protection key was established when the connection was suspended and if VNAT is not configured to guarantee security, then there is no security key to verify and the connection is simply resumed.

## 3.3.2.2 Update virtual-physical endpoints mapping

When a connection endpoint migrates to a new location, its virtual address stays unchanged and therefore the virtual connection will stay intact. However, this virtual address now has to be mapped to and from a new physical address for the continued flow of packets over the virtual connection. The virtual-physical address mapping is updated by exchanging two simple messages, VNAT\_UPD and VNAT\_UPD\_R.

## (1) VNAT\_UPD message

To resume a connection at a new location, the VNAT system running at the new location sends a VNAT\_UPD message to notify the corresponding VNAT running on the remote peer to update its virtual-physical address mapping for a virtual connection. The format of the VNAT\_UPD message is shown in Figure 3-4. The message contains the virtual addresses of both endpoints as well as the physical address of the new location. For implementation efficiency, the message format is aligned on a 32-bit address boundary.

0		8	16	31			
	Version	VNAT_UPD	R_Vir_Port				
	R_Vir_Addr						
	L_Vir_Addr						
	L_Phy_Addr						
	L_Vir	_Port	L_Phy_Port				

Figure 3-4: VNAT\_UPD message

- Version: VCMP version
- Command: VNAT\_UPD
- R\_Vir\_Port: old remote virtual port
- R\_Vir\_Addr: old remote virtual address
- L\_Vir\_Addr: old local virtual address
- L\_Phy\_Addr: new local physical address
- L\_Vir\_Port: old local virtual port
- L\_Phy\_Port: new local physical port

Upon receiving a VNAT\_UPD message, VNAT searches its virtual-physical address mapping table for a virtual connection {L\_Vir\_Addr:L\_Vir\_Port, R\_Vir\_Addr:R\_Vir\_Port}. If the virtual connection is found, its remote physical address and physical port are updated by the L\_Phy\_Addr and L\_Phy\_Port fields supplied in the message, and connection translation NAT rules for the virtual connection is updated accordingly.

## (2) VNAT\_UPD\_R message

The VNAT\_UPD\_R message is sent by VNAT in response to a VNAT\_UPD message. It contains the new virtual-physical address mapping on the recipient side, if any, for a virtual connection identified by the sender's VNAT\_UPD message. The format of the VNAT\_UPD\_R message is shown in Figure 3-5.

0	8	16	31		
Version	VNAT_UPD_R	Not Used			
Not Used					
	Not Used				
L_Phy_Addr					
Not Used		L_Phy_Port			

Figure 3-5: VNAT\_UPD\_R message

The fields in VNAT\_UPD\_R message are the same as those in VNAT\_UPD message except the fields used for identifying the virtual connection are not used.

Upon receiving a VNAT\_UPD\_R message, VNAT updates the remote physical address and physical port of the migrated virtual connection returned in the L\_Phys\_Addr and L\_Phy\_Port fields, and updates the connection translation NAT rules for the virtual connection accordingly.

#### 3.3.2.3 Activate migrated connection

After successfully exchanging and updating the virtualphysical address mapping for the migrated connection, VNAT proceeds to activate the migrated connection. If a connection migration helper was activated on the non-migrated endpoint when the migrated connection was suspended, VNAT notifies the helper that the connection has been restored. Depending on the helper used, the helper then restores the TCP keepalive timer for the connection to its state before the migrated connection, or relinquishes the connection it's monitoring to the original subprocess and deactivate itself. At this point, the migrated connection is fully restored back to its live state just before it migrated.

## 3.4 Other architectural issues

We consider, in this subsection, certain architectural issues that, although orthorgonal to the VNAT architecture itself, are nevertheless important ones and worth mentioning.

#### 3.4.1 Support connectionless protocols

Our discussion so far has implicitly concentrated on connection-oriented transport protocols using TCP as our example because the vast majority of network applications today are based on TCP. It is also important to understand the relative merit in how to support connectionless transport protocols such as UDP, as used in increasingly popular multimedia applications. Even though there is no concept of a "connection" with connectionless transport protocols, applications using these protocols often maintain by themselves some notion of a "connection" at the application level; although the applications usually do not expect either end of the "connection" to move.

Because the "connection" is maintained by the application itself rather than the transport protocol, it is necessary to hide from the application the current physical host location in order to virtualize such application-level "connection" without any modification to the application. VNAT provides such a mechanism as an option on a per application basis. When the option is turned on, VNAT will hide from the application the fact that its location or its peer's location has changed. This is simply done by returning the unchanging virtual address to the application instead of the physical address; therefore enable transparent migration of such UDP based "connections". However, using this option violates the conventional transport protocol behavior, which is to always tell applications the truth of the current host location. VNAT is committed to be compatible with existing networking protocols and therefore will not by default hide host location change from applications.

### 3.4.2 Move both endpoints simultaneously

The design of VNAT focuses on the common case of migrating one endpoint of a connection at a time. In this paper, we have not addressed the problem of migrating both endpoints of a connection simultaneously, where the endpoints are migrated to different locations. To do this, a mechanism would be needed for the two endpoints to inform each other their new location if neither one is aware where the other party is migrating beforehand. There are several potential solutions to the problem. For example, one approach can use a well-known server that is consulted by both endpoints to find out the new location of each other after migration. Another approach is for both endpoints to leave new location states at their original location. Due to space constraints, a detailed discussion of approaches to moving both connection endpoints simultaneously is beyond the scope of this paper.

## 3.4.3 Resolve virtual address conflict

Since a virtual address migrates along with a connection endpoint from host to host, it can happen that a virtual address may be reused after it migrates. A conflict occurs when a virtual address pair is used by two different connections which share at least one common physical endpoint. In this case, the transport protocol at the common physical endpoint(s) will not allow the two connections to coexist.

For example, after a virtual connection  $\{ip1:p1, ip2:p2\}$  migrates from between  $\{ip1, ip2\}$  to between  $\{ip3, ip2\}$ , another process on ip1 may attempt to reuse p1 to make a connection to ip2 at p2. The attempt will fail as long as the original virtual connection  $\{ip1:p1, ip2:p2\}$  is still alive somewhere. Note that there is *no* conflict between two connections sharing the same virtual address pair as long as the two connections do not share a common physical endpoint. For example, virtual connection  $\{ip1:p1, ip2:p2\}$  can be reused to make a new connection between  $\{ip1, ip2\}$  without any problem after the original connection migrates to between  $\{ip3, ip4\}$ . However, if either endpoint of the two connections were to "meet" at ip1/ip3 and/or ip2/ip4, there would be a conflict.

One solution for this problem is to disallow reuse of virtual address until the connection that is using the same virtual address has been closed. This approach, however, requires leaving state behind on the "original" host to keep track of which virtual addresses have migrated away but are still in use. It also overly restricts use of virtual addresses when it is really harmless for two connections to share the same virtual address pair because the sharing does not result in a conflict.

The approach adopted by VNAT is to allow reuse of virtual

addresses but deal with conflicts as they occur. Because of the condition for the conflict to occur, we believe that conflicts occur rarely under normal circumstance. When a virtual address conflict does happen during a connection migration, a policy can be set on a per-connection basis to resolve the conflict by either aborting the migration or preempting the existing virtual connection on the target host.

#### 3.5 Incremental usability

An important underlying design principle in VNAT is the idea of incremental usability. VNAT provides a core set of functions to support connection mobility, but it also provides additional features which can be used incrementally. For instance, developers and users do not need to do anything to allow existing applications to work with VNAT without modification. However, VNAT enables applications to provide richer functionality during connection migration by providing interfaces and mechanisms to support application-specific helper functions. Similarly, VNAT provides other functions that can be used when a connection is suspended to improve security and performance, but these functions are optional and need not be used to provide connection migration functionality.

VNAT also provides incremental usability in terms of deployment. Not only does VNAT facilitate easy of deployment by not requiring changes to applications, operating systems, or network protocols, but its architecture also facilitates deployment of its functions in an incremental fashion. VNAT can be locally installed on any subset of systems to provide connection mobility within those systems. It does not need to be installed in an entire administrative domain to operate and is compatible with existing network infrastructures. Furthermore, not all aspects of the VNAT architecture need to be deployed when not all of its functionality is required. For example, VNAT can be implemented as a loadable kernel module that does not even require a system to be rebooted when VNAT is installed, which makes it easier to deploy on shared servers that attempt to minimize downtime. Furthermore because of how it selects the initial virtual address, VNAT can be used to provide connection mobility to connections that already exist even before VNAT is installed.

VNAT further facilitates incremental usability in terms of performance. The computational cost of additional functionality in VNAT is only paid for by those users and applications that use it. In particular, non-migrating connections do not require any connection translation or connection migration functionality, resulting in almost no extra VNAT overhead for such connections.

## 3.6 Example Migration Scenario

Let's now put all the pieces from previous sections together and describe a typical migration scenario and see how VNAT migrates a live network connection. Assume a client on host 10.10.10.10 opens a TCP connection to a server on host 20.20.20.20. As shown in Figure 3-6, the connection is virtualized by VNAT and perceived by TCP on both the client and the server as {10.10.10.10, 20.20.20.20}. Note that here, unlike in Figure 3-2 and Figure 3-3, we are using the initial physical addresses as the virtual addresses based on our discussion in Section 3.1. In this example, we assume the client migrates and it doesn't matter whether a process or the whole client host migrates.

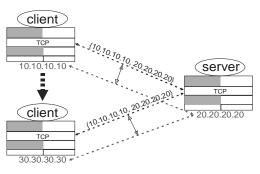


Figure 3-6: Migrate one endpoint

At the time of suspending the connection, the client will attempt to send a message to establish the secret key between the client and the server. In addition, a connection migration helper may be activated on the server for the migrating connection. Note that all of the above steps are optional and the suspension will work without any of them, but with the drawback of not having the benefit of those VNAT functions.

At the time of resuming the connection, the client VNAT at the new location will trivially locate the server location using the existing connection state. After verifying the secret key, the client will update the server with its new physical address 30.30.30.30. And both the client and the server will start translating the virtual connection {10.10.10.10, 20.20.20.20} to and from the physical connection {30.30.30,20.20.20.20}. Note how the virtual connection {10.10.10.10,20.20.20.20} perceived by the client TCP and the server TCP stays intact across the migration. And either the client TCP or the server TCP is completely unaware of the change of the underlying physical address of the client. So with the addition cost of translating a virtual connection to and from a physical connection, VNAT will seamlessly migrate a transport end-to-end connection regardless of where the client moves.

## 4 Implementation

We have implemented the VNAT system in the Linux operating system as a loadable kernel module. As a result, VNAT can be easily installed and used without modifying or recompiling the operating system kernel. The module can be loaded at any time and will commence virtualizing and translating connections as needed once it is loaded. Since none of the connections will have migrated before VNAT is installed, the virtual addresses used for those connections will be the same as the respective physical addresses, requiring no change in kernel state to virtualize those connections. As a result, VNAT can be used to provide connection mobility to connections that already exist even before VNAT is installed. All that is required is the creation of some VNAT internal state per connection, which can be easily obtained by reading the existing network kernel state for each connection.

In the following sections, we describe some of the implementation details of the connection virtualization, translation, and migration components of the VNAT system. Section 4.1 describes how system calls are intercepted to provide connection virtualization. Section 4.2 describes how VNAT uses the Linux netfilter system for connection translation. Section 4.3 describes how connection migration is supported by the VNAT daemon that runs on each system.

#### 4.1 Intercept socket system calls

VNAT connection virtualization is implemented at the kernel socket layer by intercepting socket calls that open and close connections. All system calls on Linux goes through the entry routines in *arch/i386/kernel/entry.S*. These routines look up the system call number passed in a register and jump to the value stored in the system call table, essentially an array of function pointers. So the standard way of intercepting system calls on Linux is to write a kernel module that overwrites the relevant function pointer with a pointer to one's own code.

More specifically, we intercept three socket system calls: accept, connect, close. When a connection is being setup and before these calls reach the transport protocol, virtual addresses states are saved for the virtual-physical address mapping for the connection. VNAT saves a very small amount of state about the virtual connection so that if the virtual connection were to be suspended and migrated later, its physical mapping and other related OS states can be quickly looked up given its tuple. When the connection is closed, its associated address mapping states are cleaned up.

In addition, we also intercept the getsockname and getpeername calls, which may seem strange since these calls have nothing to do with opening and closing a connection. Recall in Section 3.4.1 we discussed VNAT's optional support for connectionless protocols which requires hiding physical host location from the application. And the getsockname and getpeername calls are what the applications use to find out the physical host location. In addition to supporting connectionless protocol, certain "strange" applications using connection-oriented protocol, notably FTP, explicitly check the connection endpoints (using getsockname and getpeername calls) for its protocol interaction. As a result, applications like FTP are either not willing or not prepared to be moved. VNAT also provides support for transparently migrating connections created by this type of application using the same optional mechanism it uses for supporting connectionless protocols. We note that applications like FTP are in the minority of existing network applications and can be identified and dealt with on a case by case base using this option. We emphasis again that the default behavior of VNAT is completely compatible with existing transport protocol behavior.

## 4.2 Instrument netfilter hooks

VNAT connection translation is entirely done through the *netfilter* system in the Linux 2.4 series kernel. Linux *netfilter* system is a packet filtering and mangling system [Russ01]. It instruments the IP protocol stack at well-defined points during the traversal of the stack by a packet. It provide hooks that invoke user-registered functions to process the packet at these well-define points.

For outgoing traffic, the VNAT system use the hooks NF\_IP\_LOCAL\_OUT for destination address translation (DNAT) and NF\_IP\_POSTROUTING for source address translation (SNAT), respectively, to perform connection translation. For incoming traffic, the VNAT system uses the hooks NF\_IP\_PREROUTING for DNAT and NF\_IP\_LOCAL\_IN for SNAT, respectively, to perform connection translation.

Using the same example as we used in Section 3.1, we will illustrate how the translation is done. When the client tries to send a packet, the TCP on the client side will construct a packet with source address 1.1.1.1 and destination address 2.2.2.2 since the connection has been virtualized. At the NF\_IP\_LOCAL\_OUT hook, a DNAT is performed on the packet to translate 2.2.2.2 into 20.20.20.20. This will allow correct routing functions to be performed. Once the routing decision for the packet has been made and before it is sent out to the appropriate interface, an SNAT is performed at the NF\_IP\_POSTROUTING hook to translate 1.1.1.1 into 10.10.10.10. This is necessary for the reply packet to come back to the client. The process is illustrated in Figure 4-1.

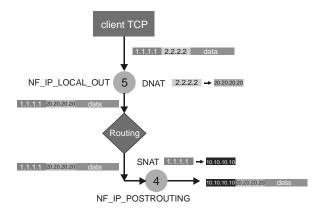


Figure 4-1: Client side connection translation

On the server, the reverse translation is done at the hooks NF\_IP\_PREROUTING (DNAT) and NF\_IP\_LOCAL\_IN

## 4.3 Automate migration tasks

All the VNAT connection migration related tasks are done by the VNAT daemon *vnatd* using VCMP without any manual intervention. *Vnatd* is a very simple kernel thread that listens on a well-known port (2031) and functions exactly the same as a normal server process except it runs entirely within the kernel address space for performance reasons.

When *vnatd* is notified with a suspension event of a virtual connection, it contacts the *vnatd* on the other end of the connection and carries out the routine tasks for suspending a connection. These tasks include establishing a secret key to protect the virtual-physical address mapping update for the migrating connection, negotiating migration roles to minimize the message exchanges for locating the peer's new location after migration, and activating connection migration helper to keep the connection alive during the migration.

After a virtual connection migrates, the *vnatd* will restore the connection when it is notified with a resumption event. After locating the peer's new location, *vnatd* on both sides will verify the secret key for the virtual connection established at suspension time, and exchange VNAT\_UPD and VNAT\_UPD\_R messages to update their virtual-physical address mapping for the migrated virtual connection.

# 5 Experimental Results

We present some experimental data measuring the performance of our VNAT prototype implementation in Linux. We measured the performance overhead of VNAT in terms of throughput, latency, CPU utilization, and connection setup. We also measured the performance overhead associated with resuming a migrated network connection in a typical LAN environment. We have used VNAT with a suite of popular real world applications and discuss some of our experiences with the system.

To measure the performance overhead of VNAT, we compared the performance of three different system configurations: *Vanilla*, *Netfilter*, and VNAT. The *Vanilla* system is a stock Linux system without either netfilter or VNAT loaded into the kernel. The *Netfilter* system is a system with netfilter loaded into the kernel without any rules configured. The VNAT system is a system with both netfilter and VNAT loaded into the kernel. We measured the performance of VNAT for two cases, which we refer to as *VNAT1* and *VNAT2*. *VNAT1* represents a VNAT system with all connections not migrated and hence only performing connection virtualization. *VNAT2* represents a VNAT system with all connections migrated and hence incurs both connection virtualization and translation overhead.

Our experiments were conducted using two machines: an IBM ThinkPad 760 (TP760) with a 150Mhz Pentium CPU, 80 MB RAM, and a Linksys PCMPC100 10/100 Ethernet

PC Card, and an IBM ThinkPad 770 (TP770) with a 266Mhz Pentium II CPU, 160 MB RAM, and a 3Com Fast EtherLink XL 3C575-TX 10/100 Ethernet PC Card. To ensure that we were accurately measuring the performance overheads of our systems as opposed to raw network link performance, we intentionally choose slow machines for our experiments so that the 100Mbps network link capacity could not be saturated easily.

We measured throughput, latency, and connection setup overhead using netperf [Jone96], a network performance benchmarking program. To minimize any discrepancies that might arise from using different tools, we used *netperf* as our primary measurement tool for the results presented here as it offers the types of measurements that were relevant in a single tool package. We ran the *netperf* client on the TP760 and the *netperf* server on the TP770. Three different types of *netperf* experiments were conducted: throughput, latency, and connection setup. The throughput experiment simply measures the throughput achieved when sending messages as fast as possible from client to server. The latency experiment measures the inverse of the transaction rate in which a transaction is simply the exchange of a request message and reply message of the same size. The connection setup experiment is the same as the latency experiment except that a new connection is used for every request/response transaction. This experiment simulates the interaction between a client and server in which many shortlived connections are opened and closed. In the throughput and latency experiment, we also measure the CPU utilization. For each type of experiment, eight different message sizes were used, ranging from 64 bytes to 8192 bytes and doubling in size, for a total of 24 different runs. Each experiment was run for 60 seconds with a given constant message size. Since these measurements focused on processing overheads on the end systems, we used a 100Mbps cross-cable between the machines to make sure that there were no other external factors such as hub contention or switching delay affecting the results.

We measured connection restoration overhead using a simple client and server program to represent typical TCP connections created by real world applications. The program opens a number of TCP connections and keeps these connections open so that VNAT can be used to migrate them. For this experiment, connections were migrated by simply changing the physical network location of the machine. No connection migration helper or security protection key was used. In these experiments, the TP760 was used as the client and the TP770 was used as the server. Since these measurements are impacted by network round-trip latencies, we conducted these measurements in a more realistic LAN environment by connecting the machines together through a 3Com OfficeConnect 3C16700 10Mbps hub. To suspend and resume connections, the connections were initially created over a separate 802.11b wireless LAN network using

an Orinoco Gold PC Card in the client. The NIC card was then removed causing the connections to be suspended. The Linksys NIC card was then inserted into the client, connecting it in the new 10Mbps network test environment and moving the client to a new network location.

## 5.1 Throughput overhead

Figure 5-1 shows the throughput measurements for running the *netperf* throughput experiments. The results show that the *VNAT2* system has an overhead of around 9%-13% over the *Vanilla* system. However, as indicated by the results with the *Netfilter* system, about half of the overhead comes from just loading netfilter itself without any rules configured, which implies only about 4%-6% overhead is contributed by the *VNAT* system alone. The *VNAT1* system performs almost identically to the *Netfilter* system, indicating that connection virtualization requires almost no additional overhead.

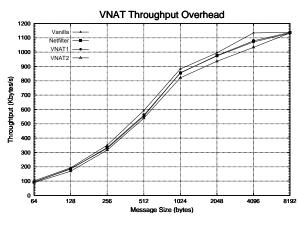


Figure 5-1: VNAT throughput overhead

Figure 5-2 shows the CPU utilization for the throughput experiment. When using the *VNAT2* system, the sender incurs about 8%-15% overhead while the receiver incurs about 29%-44% overhead compared to the *Vanilla* system. However, as indicated by the results with the *Netfilter* system, about half of the sender overhead and 94% of the receiver overhead are contributed by just loading netfilter. This implies that the overhead just due to VNAT is actually about 4%-7% for the sender and 2%-3% for the receiver. The *VNAT1* system CPU utilization is almost identical to the *Netfilter* system, again indicating that connection virtualization requires almost no additional overhead, as expected.

We argue that it is more fair to compare a VNAT system with a *Netfilter* system rather than a *Vanilla* system. Due to increased security concerns, major Linux distributions such as RedHat are now shipped with a default setup of "medium" firewall protection which requires netfilter to be loaded. As a result, we expect that an increasing number of Linux hosts will have netfilter loaded by default.

#### 5.2 Latency overhead

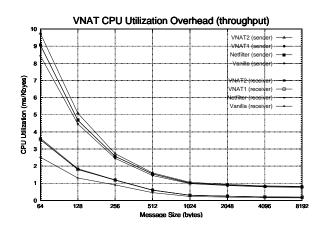


Figure 5-2: Throughput CPU utilization overhead

Figure 5-3 shows the latency measurements for running the *netperf* latency experiments. The results show that the

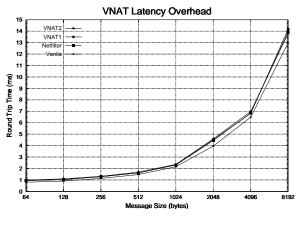


Figure 5-3: VNAT latency overhead

*VNAT2* system has an overhead of around 14%-20% over the *Vanilla* system. However, as indicated by the results with the *Netfilter* system, more than 70% of the overhead comes from just loading netfilter itself without any rules configured. So the *VNAT2* system alone effectively contributes about 4%-6% overhead, similar to the result of throughput measurement. We again notice that the *VNAT1* system performs identically to the *Netfilter* system, indicating that connection virtualization requires almost no additional overhead.

Figure 5-4 shows the CPU utilization for the latency experiment. When using the *VNAT2* system, the sender incurs about 7%-20% overhead while the receiver incurs about 27%-34% overhead compared to the *Vanilla* system. However, as indicated by the results with the *Netfilter* system, about 87%-95% of the sender overhead and 72%-79% of the receiver overhead are contributed by just loading netfilter. This implies that the overhead just due to VNAT is actually about 2%-7% for the sender and 5%-6% for the receiver. Again, the *VNAT1* system incurs virtually no overhead over a *Netfilter* system.

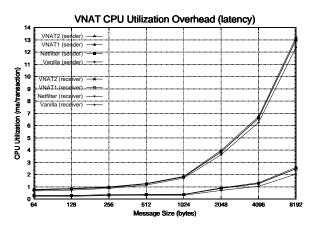


Figure 5-4: Latency CPU utilization overhead

#### 5.3 Connection setup overhead

Figure 5-5 shows the latency measurements for running the *netperf* latency experiments with a new connection for each transaction to measure connection setup overhead. Since

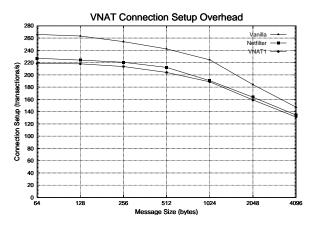


Figure 5-5: VNAT connection setup overhead

connection setup in VNAT occurs before migration, there is no translation overhead associated with connection setup, so VNAT results are only shown for the *VNAT1* system. The results show that *VNAT1* system has an overhead of about 11%-18% over the *Vanilla* system, of which about 80% is contributed by just loading netfilter. So the VNAT system alone contributes about 2%-3% of the overhead.

#### 5.4 Connection restoration overhead

Table 1 shows the measurements for running the experiments to measure connection restoration overhead. No comparisons with the *Vanilla* or *Netfilter* systems are shown since they do not provide connection restoration functionality. The results show that on average it takes about 47 milliseconds (including the round trip delay) to restore a connection and the overhead stays fairly constant. Based on the VCMP interaction and its implementation using TCP in our prototype, we can infer that once the migrated endpoint(s) located each other, it would take two round trips and some local processing to restore the connection. The round trip time obviously depends on the actual physical network condition, while the bulk of the local processing involves searching a virtual connection given its "tuple". The results show that most of the time required to restore the connection is due to local processing as opposed to network latency. Depends on the particular implementation, the cost of searching for a virtual connection could range from  $O(\log(n))$  with a binary search to O(n) with a linear search, where *n* is the total number of virtual connections. Our current implementation uses a linear search and this is reflected in the results.

Total number of connections	Total restoration time (seconds)	Restoration time per connection (milliseconds)	Average round trip delay (milliseconds)
10	0.434	43.4	3.104
50	2.374	47.5	3.134
100	4.856	48.6	3.159
500	24.657	49.3	3.147

Table 1: VNAT connection restoration overhead

#### 5.5 Migrate popular network applications

We tested the migration capability of our VNAT system with a suite of popular real world Linux applications, including but not limited to:

- · telnet client and server (standalone and via xinetd)
- ftp client and server (standalone and via xinetd), both active and passive mode
- ssh client and server
- mozilla/netscape/opera and apache
- Ximian evolution and qpopper/sendmail
- slrn and innd
- VNC thin client and VNC server
- remote X client and X server

All the above applications worked over a virtualized connection right out of the box. We were able to migrate live connections created by all the above applications and the connections stayed alive as if nothing had happened. Among all the application we tested, FTP was the only one that we had to turn on the special option we mentioned in Section 4.1 in order to migrate its connections. We are glad to see that the majority of today's network applications behave as we have expected. Rather than relying on transport connection properties for their application logic, they use the transport protocol solely for the purpose of transporting data.

### 6 Conclusions

We have introduced in this paper VNAT, a novel architecture that enables transparent migration of live network connections associated with a spectrum of computation units. VNAT is based on the simple idea of virtual addresses and employs connection virtualization, translation, and migration to achieve its goals. VNAT supports migration of live end-to-end transport connections when either one or both endpoints of the connections migrate. VNAT provides incremental usability and does not require any modification to existing applications, operating systems, or networking protocols, which enable the system to be more easily deployed and used.

We have implemented a prototype of VNAT in the Linux operating system and we have shown it performs with very low overhead and works very well with a wide range of popular real world applications. Our results on an untuned prototype show that there is no noticeable overhead for connections that do not migrate, and a fairly constant and small 2%-7% overhead on top of standard Linux distributions with netfilter loaded for migrated connections. These results are due to the fact that VNAT connection virtualization only introduces very small overhead at connection set-up time and connection translation only performs simple deterministic address translation functions.

With the rapid increase of distributed networked systems and ubiquitous mobile computing devices, it is becoming a pressing need for developing new networking functionality to support these systems. However, developing and deploying new networking infrastructure is often a long and enduring process. We hope that our work can give insight in how such new networking functionality can be developed and deployed while allowing existing legacy applications to take advantage of the tremendous benefits offered by the coming reality of ubiquitous mobile computing and communication.

## 7 References

- [BP93] P. Bhagwat and C. Perkins, A Mobile Networking System based on Internet Protocol (IP), Proceedings of USENIX Symposium on Mobile and Location Independent Computing, Cambridge, MA, August 1993.
- [DH79] W. Diffie and M. Hellman, Privacy and Authentication, Proc IEEE, 67(3):397-429, March 1979.
- [EF94] K. Egevang and P. Francis, *The IP Network Address Translator (NAT)*, RFC1631, IETF, May 1994.
- [Hain00] T. Hain, Architectural Implications of NAT, RFC2993, IETF, November 2000.
- [HS01] M. Holdrege and P. Srisuresh, Protocol Complications with the IP Network Address Translator, RFC3027, IETF, January 2001.
- [IDM91] J. Ioannidis, D. Duchamp, and G. Q. Maguire, *IP-based Protocols for Mobile Internetworking*, Proceedings of ACM SIGCOMM, 1991.
- [Jone96] R. Jones, Netperf: a Network Performance Benchmark, Information Networks Division, Hewlett-Packard Company, February 1996. http://www.netperf.org/ netperf/NetperfPage.html
- [JP02] D. B. Johnson and C. Perkins, *Mobility Support in IPv6*, draft-ietf-mobileip-ipv6-16.txt, IETF, March 22 March 2002.
- [KA98] S. Kent and R. Atkinson, IP Authentication Header,

RFC2402, IETF, November 1998.

- [MB97] J. Mysore and V. Bharghavan, A New Multicasting-Based Architecture for Internet Host Mobility, Proceedings of ACM Mobicom, September 1997.
- [MB98-1] D. Maltz and P. Bhagwat, *TCP splicing for application* layer proxy performance, IBM Research Report 21139 (Computer Science/Mathematics), IBM Research Division, March 1998.
- [MB98-2] D. A. Maltz and P. Bhagwat, MSOCKS: An Architecture for Transport Layer Mobility, Proceedings of the IEEE INFOCOM'98, San Francisco, CA, 1998.
- [MDW99] D. Milojicic, F. Douglis, and R. Wheeler, *Mobility*, ACM Press, 1999.
- [OR01] G. O'Shea and M. Roe, Child-proof Authentication for MIPv6 (CAM), ACM Computer Communication Review, 31(2):4-8, 2001.
- [Perk01] C. Perkings, IP Mobility Support for IPv4, revised, draft-ietf-mobileip-rfc2002-bis-08.txt, Internet Draft, September 2001.
- [Perk96] C. Perkins, *IP Mobility Support*, RFC2002, IETF, October 1996.
- [PJ01] C. Perkins and D. B. Johnson, *Route Optimization in Mobile IP*, draft-ietf-mobileip-optim-11.txt, Internet Draft, September 2001.
- [QYB97] X. Qu, J. X. Yu, and R. P. Brent, A Mobile TCP Socket, International Conference on Software Engineering (SE '97), San Francisco, CA, November 1997.
- [Russ01] R. Russell, *Linux 2.4 Packet Filtering HOWTO*, Linux Netfilter Core Team, November 2001. http://netfilter.samba.org/
- [SAB01] A. C. Snoeren, D. G. Andersen, and H. Balakrishnan, *Fine-Grained Failover Using Connection Migration*, Proceeding of the Third Annual USENIX Symposium on Internet Technologies and Systems (USITS), March 2001.
- [SB00] A. C. Snoeren and H. Balakrishnan, An End-to-End Approach to Host Mobility, Proceedings of 6th International Conference on Mobile Computing and Networking (MobiCom'00), Boston, MA, August 2000.
- [SE01] P. Srisuresh and K. Egevang, Traditional IP Network Address Translator (Traditional NAT), RFC3022, IETF, January 2001.
- [Seni02] D. Senie, Network Address Translator (NAT)-Friendly Application Design Guidelines, RFC3235, IETF, January 2002.
- [TYT91] F. Teraoka, Y. Yokote, and M. Tokoro, A Network Architecture Providing Host Migration Transparency, Proceedings of ACM SIGCOMM, September 1991.
- [ZD95] Y. Zhang and S. Dao, A "Persistent Connection" Model for Mobile and Distributed Systems, 4th International Conference on Computer Communications and Networks (ICCCN), Las Vegas, NV, September 1995.
- [ZM01] V. C. Zandy and B. P. Miller, *Reliable Sockets*, Unpublished, June 2001.